Performance & Quality Improvement (PQI) Report

Data for week ended Sunday, November 17, 2024



Mission

Improving safety, permanency and well-being for all children in Polk, Highlands, and Hardee Counties

Vision

To eliminate child abuse and neglect in Polk, Highlands, and Hardee Counties











Community Based Care Lead Agency Scorecard

Heartland

1325

60.0%

09/30/24

54.11%

51.30%

50.57%

51.56%

48.51%

55.01%

41.43%

57.45%

54.22%

42.06%

44.14%

63.37%

55.68%

53.21%

56.58%

48.62%

51.74%

53.55%

51.73%

foster care.

1161

4.50

10/01/23

4.27

3.70

6.15

4.15

5.65

4.09

3.94

4.27

4.68

5.18

4.55

3.23

8.64

4.01

4.91

7.10

6.28

4.88

5.18

days.

1158

99.5%

10/01/23

99.82%

99.80%

99.91%

99.72%

99.76%

99.93%

99.91%

99.87%

99.35%

99.75%

99.78%

99.72%

99.19%

99.71%

99.89%

99.84%

99.61%

99.58%

99.15%

together.

1166

65.0%

09/30/24

64.08%

66.92%

56.38%

54.01%

60.32%

68.82%

52.76%

55.56%

57.29%

46.29%

56.37%

61.96%

61.71%

44.74%

59.06%

53.44%

49.72%

63.39%

57.56%

		_	_
FY 24-25	Quarter 1	Perform.	ance

of-home care for permanent home

24 months or

more

1237

37.9%

10/01/23

39.02%

41.26%

53.56%

50.43%

40.42%

42.19%

51.38%

28.57%

45.93%

45.26%

51.15%

45.45%

41.77%

57.58%

45.95%

58.01%

53.11%

52.91%

48.19%

of-home care

between 12 and

23 months.

1160

43.8%

10/01/23

56.65%

54.84%

66.55%

39.17%

46.76%

71.63%

60.19%

80.00%

46.41%

51.52%

49.91%

49.01%

34.87%

46.67%

53.45%

61.63%

58.08%

54.04%

50.56%

for children in Out-for children in out-

of entering care.

1159

35.2%

10/01/22 to

09/30/23

32.67%

40.12%

42.23%

20.95%

20.21%

36.36%

25.37%

37.50%

24.55%

25.69%

33.23%

34.82%

28.51%

22.09%

36.16%

31.21%

23.59%

38.70%

30.53%

Measures | within 12 months

Standard

Reporting Period

ChildNet-Broward

ChildNet-Palm Beach

Citrus Health Network

Family Integrity Program

Heartland for Children

Kids First of Florida, Inc.

NWF Health Network - East

NWF Health Network - West

Safe Children Coalition

Statewide

Partnership for Strong Families

Kids Central, Inc.

FSS Suncoast

Childrens Network of SW Florida

Childrens Network-Hillsborough

Communities Connected for Kids

Community Partnership for Children

Family Partnerships of Central Florida

Family Support Services of North Fla

Quarterly Scheduled FSFN Listing Report #

of a prior verified

maltreatment

1229

90.3%

07/01/22 to

06/30/23

93.66% 96.38%

95.63%

93.72%

95.73%

93.02%

95.10%

96.31%

94.13%

94.93%

94.37%

97.30%

94.86%

95.12%

93.03%

90.78%

94.38%

94.74%

94.05%

FY 24-25, Quarter 1 Performance												
CBC Lead Agency Scorecard Performance Table	Safety	Permanency	Permanency	Permanency	Permanency	Safety	Safety	Well-Being	Permanency	Permanency	Permanency	
	1. Children with	2.Children	3. Children	4. Children	5. Children who	6. Rate of children	7. Percent of	8. Percent of	9. Rate of	10. Percent of	11. Percent of	
	no recurrence of	achieving	achieving	achieving	do not re-enter	not abused or	children not	children under	children's	children placed	sibling groups	
	verified	permanency	permanency	permanency	foster care within	neglected while in	abused or	supervision who	placement moves	with relatives or	where all siblings	
	maltreatment	within 12 months	within 12 months	within 12 months	12 months of	out-of-home care.	neglected while	are seen every 30	per 1,000 days in	nonrelatives.	are placed	

moving to a

1162

94.4%

10/01/21 to

09/30/22

95.16%

92.82%

94.37%

96.39%

90.07%

94.29%

86.46%

91.67%

90.38%

95.45%

91.44%

93.85%

93.50%

87.50%

88.61%

96.21%

95.05%

88.52%

92.60%

1272

9.07

07/01/23 to

06/30/24

6.90

4.40

4.50

7.96

6.21

13.43

6.20

10.38

7.66

3.96

4.14

5.75

4.47

3.21

7.01

9.30

6.90

7.89

6.46

receiving in-home

services.

1156

95.0%

07/01/23 to

06/30/24

95.44%

96.31%

97.86%

98.08%

98.07%

95.07%

97.68%

97.85%

95.37%

97.10%

96.11%

96.56%

96.22%

100.00%

95.90%

95.14%

95.77%

96.34%

96.59%

Prior Month End

Scorecard Measure #4 - Children Under Supervision Who Are Seen Every Thirty Days

October 2024 as of 11/07/2024

Report Date Range: 10/01/2024 to 10/31/2024

report Date range. Pere nace to revenue.									
Agency	# of Children <u>Not</u> seen in 30 days	% of Children seen timely							
CHS	7	99.86% 🗡							
LSF	0	100.00% 🗡							
OHU	1	99.91% 🌟							
NTF	3	99.61% 🔭							
HFC	11	99.90% 🗡							
Statewide		99.81%							

Source Monthly: "Children Under Supervision Who Are Seen Every Thirty Days - Report #1144"

Target of 99.5%

Current Month

Scorecard Measure #4 - Children Under Supervision Who Are Seen Every Thirty Days

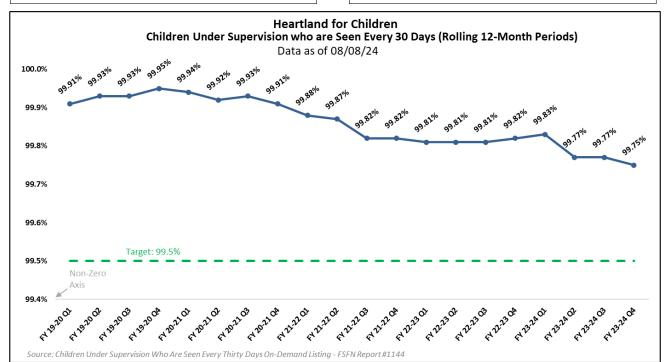
November 2024 as of 11/17/2024

Report Date Range: 11/01/2024 to 11/30/2024

Agency	# of Children <u>Not</u> seen in 30 days	% of Children seen timely
CHS	5	99.90% 🗡
LSF	2	99.94% 🧡
OHU	1	99.99% ⊁
NTF	1	99.58% 🗡
HFC	9	99.93% 🗡
Statewide		99.71%

Source Monthly: "Children Under Supervision Who Are Seen Every Thirty Days - Report #1144"

Target of 99.5%





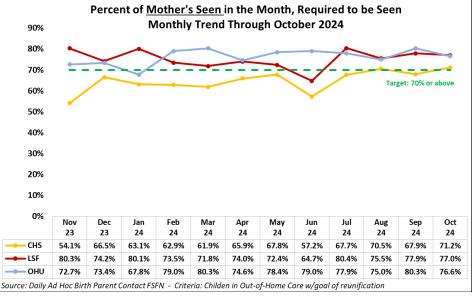
Birth Parent Contact Completed November 2024 as of 11/17/2024 (Point in Time) Mom % Dad % # Moms # Moms # Dads # Dads **AGENCY** Completed Required Required Completed Completed Completed CHS 42 35.9% 23 25.8% 117 89 LSF 129 51 39.5% 95 28 29.5% OHU 164 45 27.4% 20 17.4% 115 TOTAL 410 138 33.7% 299 71 23.7%

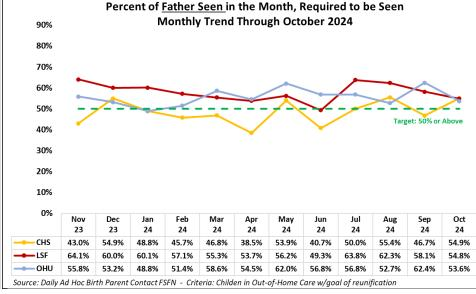
Criteria: Childen in Out-of-Home Care wgoal of reunification

Source: Daily Ad Hoc Birth Parent Contact FSFN

Mothers Seen Target: 70% Fathers Seen Target: 50%

- Mother Contact, Target is 70% or above
- > Father Contact, Target is 50% or above





Case Transfer Staffing Data

Case Transfer Data For Fiscal Year 2023/24 - Data as of 11/17/2024

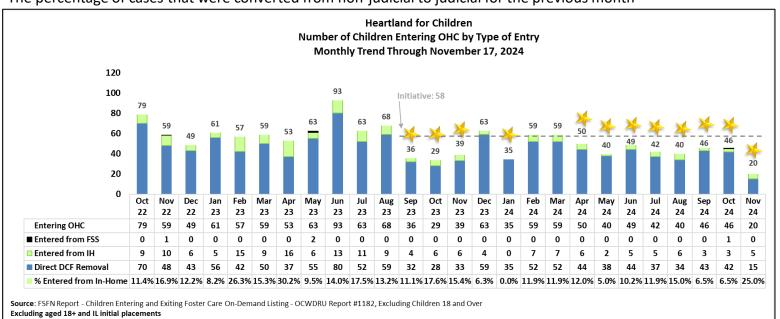


_

						_																															
	JUL	AUG	SEPT	ост	NOV	DEC	JAN	FEB	MAR	APR	MAY	IUN	24-25 Totals	23-24 Totals				19-20 Totals		JUL	AUG	SEPT	ост	NOV	DEC	JAN	FEB	MAR	APR	MAY	JUN			22-23 Totals			
								Nun	nber o	f Child	ren															NON	JUDIC	IAL IN	НОМЕ	SERV	CES						
CHS	17	13	6	13	0	0	0	0	0	0	0	0	49	204	347	358	426	414	CHS	0	0	0	0	0	0	0	0	0	0	0	0	0	12	85	116	136	90
LSF	14	20	25	12	0	0	0	0	0	0	0	0	71	212	401	355	443	439	LSF	0	0	0	0	0	0	0	0	0	0	0	0	0	16	98	95	97	112
NTF	29	14	27	30	0	0	0	0	0	0	0	0	100	185	0	0	0	0	NTF	29	21	27	30	0	0	0	0	0	0	0	0	107	173	0	0	0	0
OHU Polk	2	21	3	0	0	0	0	0	0	0	0	0	26	78	141	147	162	177	OHU Polk	0	0	0	0	0	0	0	0	0	0	0	0	0	7	25	31	65	31
One Hope	28	27	30	12	0	0	0	0	0	0	0	0	97	479	439	503	550	518	One Hope	0	0	0	0	0	0	0	0	0	0	0	0	0	0	53	35	45	32
Total	90	95	91	67	0	0	0	0	0	0	0	0	343	1158	1328	1363	1581	1548	Total	29	21	27	30	0	0	0	0	0	0	0	0	107	208	261	277	343	265
								Ou	t of Ho	me C	are															OCS,	/ ICPC	Court	esy Su	pervis	ion						
CHS	13	12	3	13	0	0	0	0	0	0	0	0	41	141	229	200	220	240	CHS	0	0	0	0	0	0	0	0	0	0	0	0	0	0	0	0	0	0
LSF	10	12	14	11	0	0	0	0	0	0	0	0	47	151	237	188	267	253	LSF	0	0	0	0	0	0	0	0	0	0	0	0	0	0	0	0	2	0
OHU Polk	2	15	3	0	0	0	0	0	0	0	0	0	20	47	98	103	75	91	OHU Polk	0	0	0	0	0	0	0	0	0	0	0	0	0	0	0	0	0	0
One Hope	2	0	7	10	0	0	0	0	0	0	0	0	19	164	102	113	150	106	One Hope	24	25	23	0	0	0	0	0	0	0	0	0	72	292	270	338	351	360
Total	27	39	27	34	0	0	0	0	0	0	0	0	127	503	666	604	712	690	Total	24	25	23	0	0	0	0	0	0	0	0	0	72	292	270	338	353	360
								IN -	HOME	JUDIO	CIAL											F	Reinsta	teme	ent of	Prote	ctive S	Service	s Sup	erviso	ı (No	tice of I	learing:	s)			
CHS	0	0	0	0	0	0	0	0	0	0	0	0	0	17	10	4	17	38	CHS	0	0	3	0	0	0	0	0	0	0	0	0	3	17	17	17	26	8
LSF	0	6	6	0	0	0	0	0	0	0	0	0	12	9	10	16	23	40	LSF	3	0	3	0	0	0	0	0	0	0	0	0	6	12	35	46	36	10
OHU Polk	0	1	0	0	0	0	0	0	0	0	0	0	1	7	0	2	10	40	OHU Polk	0	0	0	0	0	0	0	0	0	0	0	0	0	8	1	2	7	8
One Hope	0	0	0	0	0	0	0	0	0	0	0	0	0	8	6	6	4	8	One Hope	1	0	0	0	0	0	0	0	0	0	0	0	1	4	4	0	0	0
Total	0	7	6	0	0	0	0	0	0	0	0	0	13	49	27	28	54	126	Total	4	0	6	0	0	0	0	0	0	0	0	0	10	41	57	65	69	26

Children Entering Out of Home Care

The percentage of cases that were converted from non-judicial to judicial for the previous month





No new re-entry into OHC entered into FSFN in the last week

Number of Children in a Recent Removal Episode Who Have Had a Prior Reunification or Permanent Guardianship

Source: FSFN Data Warehouse Ad Hoc Report,

Scorecard Measures 5 – Children Who Do Not Re-Enter into OHC after Achieving Permanency

SM05 - Percent of children exiting care to a permanent home within 12 months of entering care - Target = 94.4% or Greater

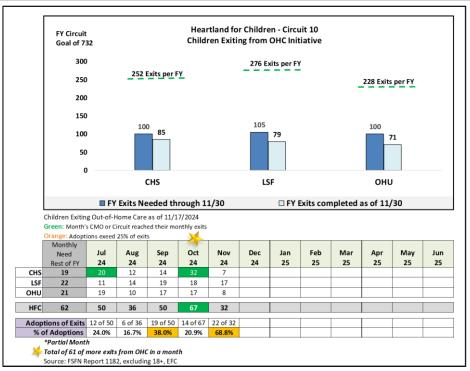
FY 24/25 Contract Measure – Target = 94%

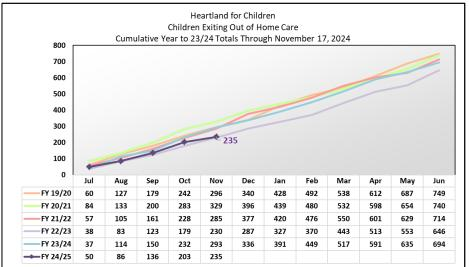
FY 24/25 as of 11/17/2024

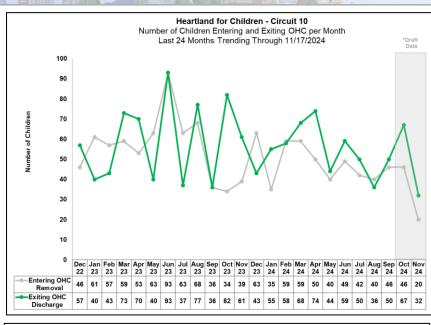
Children Who Do Not Re-Enter Care within 12 Months for Children Achieving Permanency July 2023 - June 2024

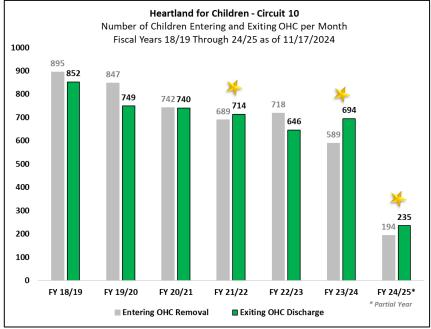
Agency	Maintained No Removal Episode	Total Children Permanency w/in 1 year	Percentage Permanency Maintained
CHS	85	92	92.39%
LSF	87	87	100.00%
OHU	69	73	94.52%
HFC Total	242	253	95.65%
Statewide	2,613	2,790	93.66%

Source: Children Who Do Not Re-Enter Foster Care within Twelve (12) Months of Moving to a Permanent Home On-Demand Listing, Report #1100









FY 24/25, Target 35%

Children Achieving Permanency within 0-12 Mths for Children Entering OHC July 2023 to June 2024

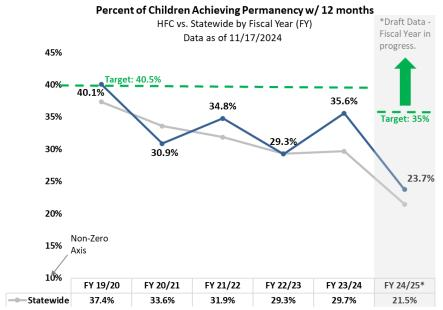
(as of 11/17/2024)

Percent Timely FY 23/24

	FY 23/24			
Agency	Permanency within 12 mths	Total Children Entered OHC	Percent Timely Permanency	(last FY)
CHS	48	179	26.8%	36.8%
LSF	40	197	20.3%	36.1%
OHU	54	222	24.3%	33.8%
HFC Total	142	598	23.7%	35.6%
Statewide	1,715	7,990	21.5%	29.7%

Source: Children Exiting OHC to a Permanent Home within Twelve Months of Entering Care #1119

*Permanency = adoption, permanent guardianship or reunification w/ parent



Source: DCF Child Welfare Dashboard
*Current FY being pulled by FSFN Report #1119 for Children Entering Care July 2023 through June 2024

FY 2024 / 2025, Target 35%

Children Achieving Permanency within 0-12 Mths for Children Entering OHC July 2023 - June 2024

(as of 11/17/2024)

Agency / Unit (Actual)	Permanency within 12 mths	Total Children Entered OHC	Percent Timely Permanency
CHS	48	179	26.8%
141834-CHSFL 👋	6	13	46.2%
141846-CHSFL	3	20	15.0%
141839-CHSFL	5	58	8.6%
141835-CHSFL (Adop)	7	21	33.3%
141852-CHSFL 👋	24	50	48.0%
LSF	40	197	20.3%
141828-LSF	7	35	20.0%
141827-LSF	2	36	5.6%
141836-LSF 👋	4	11	36.4%
141845-LSF 👋	6	16	37.5%
141848-LSF	4	18	22.2%
141849-LSF	9	48	18.8%
141850-LSF (Adop)	5	10	50.0%
141929-LSF	3	22	13.6%
14-HFC-LSF ADMIN (IL)	0	1	0.0%
OHU	54	222	24.3%
142853-OHU-HARDEE	4	23	17.4%
142854-OHU-HIGHLANDS (IL)	0	1	0.0%
142855-OHU-HIGHLANDS	19	90	21.1%
140121-OHU-HIGHLANDS (Adop)	4	16	25.0%
142858 OHU-POLK	12	41	29.3%
142852-OHU-POLK	8	32	25.0%
142856-OHU-POLK 🗡	7	19	36.8%
HFC Total	142	598	23.7%
Statewide	1,715	7,990	21.5%

Source: Children Exiting OHC to a Permanent Home within Twelve Months of Entering Care #1119
*Permanency = adoption, permanent guardianship or reunification w/ parent

By Unit

Children Achieving Permanency in 12 Months for Children in Out-of-Home Care

FY 24/25 Target is 43.8%

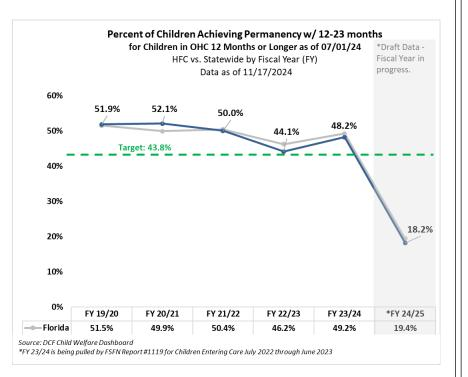
FY 24/25, Target 43.8%

Children Achieving Permanency within 12-23 Mths for Children in OHC 12-23 Months as of 07/01/24 (as of 11/17/2024)

Percent Timely V 22/24

Total Children LOS 12-23 mths	Percent Timely Permanency	(last FY)									
118	16.9%	52.4%									
23 110 20.9%											
102	16.7%	42.4%									
330	18.2%	48.2%									
4,873	19.4%	49.2%									
	LOS 12-23 mths 118 110 102 330	LOS 12-23 mths Permanency 118 16.9% 110 20.9% 102 16.7% 330 18.2%									

Source: Children Achieving Permanency w/ 12 Months for children in OHC 12-23 Months #1138 *Permanency = adoption, permanent guardianship or reunification w/ parent



FY 24/25, Target 43.8%

Children Achieving Permanency within 12-23 Mths for Children in OHC 12-23 Months as of 07/01/24

(as of 11/17/2024)

Agency / Unit	Permanency within 12 mths	Total Children Entered OHC	Percent Timely Permanency
CHS	20	118	16.9%
141846-CHSFL	4	14	28.6%
141839-CHSFL	4	31	12.9%
141835-CHSFL (Adop)	4	23	17.4%
141852-CHSFL	5	26	19.2%
LSF	23	110	20.9%
141828-LSF	1	17	5.9%
141827-LSF	1	12	8.3%
141836-LSF	2	8	25.0%
141845-LSF 🐣	4	6	66.7%
141848-LSF	3	10	30.0%
141849-LSF	4	27	14.8%
141850-LSF (Adop)	5	10	50.0%
141929-LSF	3	19	15.8%
OHU	17	102	16.7%
142853-OHU-HARDEE	4	25	16.0%
142855-OHU-HIGHLANDS	1	13	7.7%
140121-OHU-HIGHLANDS (Adop)	≯ 6	10	60.0%
142858 OHU-POLK	0	16	0.0%
142852-OHU-POLK	4	17	23.5%
142856-OHU-POLK	2	20	10.0%
HFC Total	60	330	18.2%
Statewide	945	4,873	19.4%
Children Exiting Out-of-Home Care	to a Permanent	Home within Two	elve Months

Children Exiting Out-of-Home Care to a Permanent Home within Twelve Months for Children in Out-of-Home Care Twelve to Twenty-Three Months On-Demand Listing - Report #1138

By Unit FY 23/24 Target is 37.3%

Agency

CHS

Statewide Measure - FY 24/25, Target 37.3% Children Achieving Permanency within 12 Months for Children in OHC 24+ Months as of 07/01/24

(as of 11/17/2024)

Permanency

Since July 1st

14

Percent Timely FY 24/25 (last FY) **Percent Timely** Permanency 43.6%

15.2%

LSF	23	113	20.4%	46.1%
OHU	23	103	22.3%	46.4%
HFC Total	60	308	19.5%	45.5%
Statewide	1,001	5,116	19.57%	45.9%

Total Children in

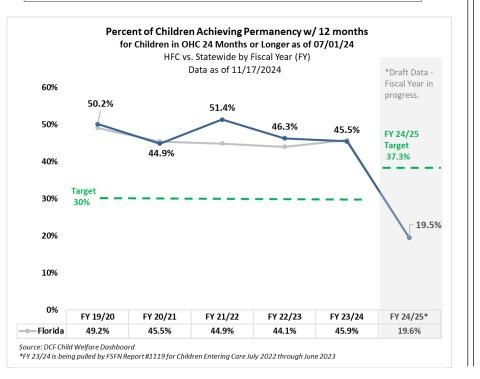
OHC 24+

Months

92

Source: Children Achieving Permanency w/ 12 Months for children in OHC 24 Months or Longer

*Permanency = adoption, permanent guardianship or reunification w/ parent



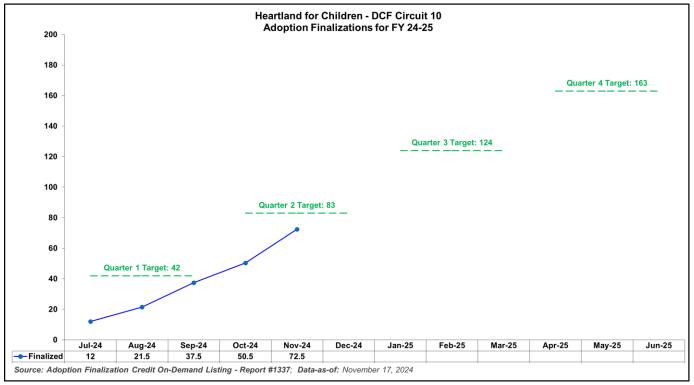
Ву Unit

Statewide Measure - FY 24/25, Target 37.3% Children Achieving Permanency within 12 Months for Children in OHC 24+ Months as of 07/01/24

(as of 11/17/2024)

Agency / Unit	Permanency Since July 1st	Total Children in OHC 24+ Months	Percent Timely Permanency
CHS	14	92	15.2%
141832-CHSFL (IL)	0	4	0.0%
141846-CHSFL	1	8	12.5%
141839-CHSFL	0	16	0.0%
141835-CHSFL (Adop)	12	41	29.3%
141852-CHSFL	1	9	11.1%
LSF	23	113	20.4%
141828-LSF	6	33	18.2%
141827-LSF	0	6	0.0%
141836-LSF	6	17	35.3%
141845-LSF 🗡	3	8	37.5%
141848-LSF 👋	1	2	50.0%
141849-LSF	1	9	11.1%
141850-LSF (Adop)	0	2	0.0%
141929-LSF	6	32	18.8%
OHU	23	103	22.3%
142853-OHU-HARDEE	1	18	5.6%
142855-OHU-HIGHLANDS	0	17	0.0%
140121-OHU-HIGHLANDS (Adop)	* 17	38	44.7%
142858 OHU-POLK	0	7	0.0%
142852-OHU-POLK	1	5	20.0%
142856-OHU-POLK	4	15	26.7%
HFC Total	60	308	19.5%
Statewide	1,001	5,116	19.6%

Children Exiting Out-of-Home Care to a Permanent Home within Twelve Months for Children in Out-of-Home Care Twenty-Four Months or More On-Demand Listing - Report #1197

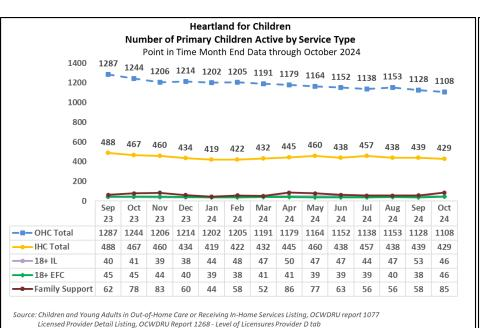


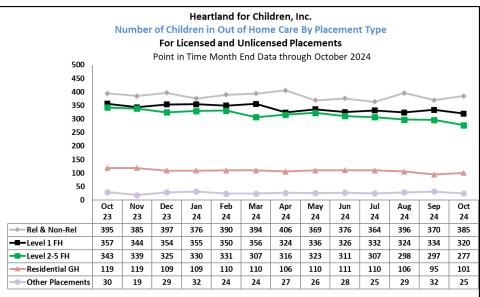
0 +									
	Jul-24	Aug-24	Sep-24	Oct-24					
Finalized	12	21.5	37.5	50.5					
Source: Adoption Finalization Credit On-Demand Listing - Repo									
Adoption Finalizations (YTD)									
F	FY 24-25 - 2nd Quarter								
	Data as of 11/19/24								
CMO Finalized									
CN	ИО	Ada		·					
CN	ИО	Add	Finalized options \	-					
	//O HS	Add		-					
CI		Add	options \	·					
CI	HS	Add	options \	·					

FY 2024-2025 (Q2 Update) Quarterly Adoption Target Data as of 11/19/24							
смо	Q2 Needed	Q2 Actuals					
CHS	23.5	11.5					
LSF	21.5	16.5					
OHU	0	8					
Quarterly Total	45	36					

<u>Upcoming Finalization</u> Dates FY(24/25)

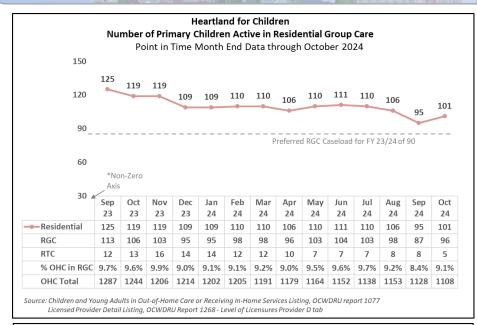
- December 11 & 18, 2024
- 2025 Adoption Dates TBA





Source: FSFN rpt 1077 "Children and Young Adults in OHC or Receiving In-Home Services by Age";

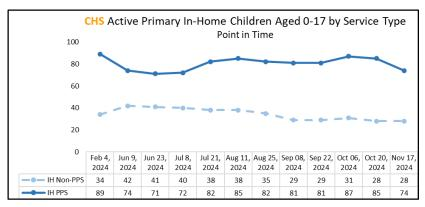
FSFN rpt 1268 "Licensed Provider Detail Listing, Level of Licensures Provider" tab



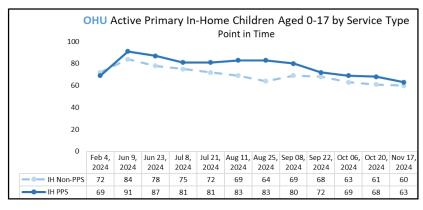
		Pe		-	Hea Primary Time	онс с	Childre	n Activ		C - HF		atewio	le	
12%														
10%	9.7%	9.6%	9.9%	9.0%		_				9.6%	9.7%			
8%					9.1%	9.1%	9.2%	9.0%	9.5%	9.0%	9.7%	9.2%	8.4%	9.1%
6%														
4%														
2%														
0%	Sep 23	Oct 23	Nov 23	Dec 23	Jan 24	Feb 24	Mar 24	Apr 24	May 24	Jun 24	Jul 24	Aug 24	Sep 24	Oct 24
FL	9.4%	9.4%	9.6%	9.6%	10.0%	10.2%	10.1%	10.5%	10.9%	11.2%	11.3%	11 4%	11.3%	11.39

Circuit 10 Percent of Group Homes, Percent of Beds Licensed and Utilized Point in Time as of October 2024 Month End

Group Home / Shelter Type	Currently licensed beds	% utilized previous month	Number of beds on the horizon for development
Shelter - NFI	12	47.3%	0
Shelter – YFA George Harris	24	52.3%	0
At-Risk: Anchor House	12	58.3%	17
At-Risk: Anchor's Haven House	0	0.0%	0
At-Risk: Anchor's Girls Home	0	0.0%	0
At-Risk: A Second Chance	6	66.7%	0
At-Risk: Serenity Place-Chandler	6	81.2%	0
At-Risk: Serenity Place-Julius	6	72.0%	0
At-Risk: Serenity Place-Villa	12	95.4%	0
At-Risk: Integrity Care - Kaley	6	95.2%	0
At-Risk: Integrity Care - Kittansett	6	54.8%	0
At-Risk: Integrity Care - Sunset	6	96.2%	0
At-Risk: Integrity Care - Whispering	6	72.0%	0



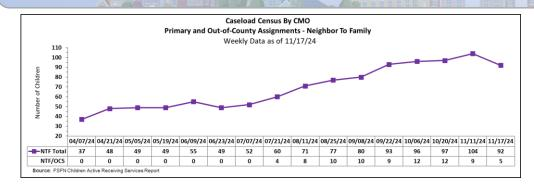
100	LSF Active Primary In-Home Children Aged 0-17 by Service Type Point in Time											
80		_	-	-	_	-	_					
60									~			\
40	-				-							-
20						-						
0												
U	Feb 4,	Jun 9,	Jun 23,	Jul 8,	Jul 21,	Aug 11,	Aug 25,	Sep 08,	Sep 22,	Oct 06,	Oct 20,	Nov 17,
	2024	2024	2024	2024	2024	2024	2024	2024	2024	2024	2024	2024
— IH Non-PPS	32	35	34	33	32	29	34	35	35	35	35	32
IH PPS	63	82	79	77	77	75	77	72	65	70	70	60



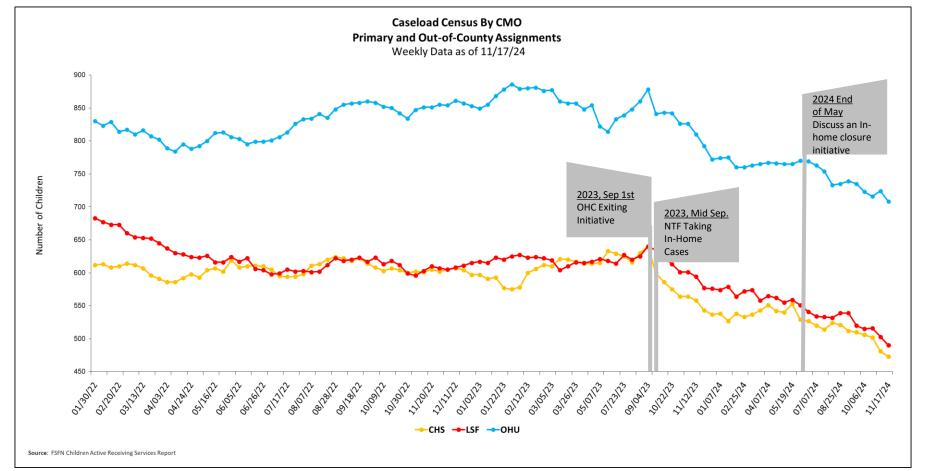
		= .				nd for Chile						
	Active Primary Children Aged 0-17 Receiving In-Hone Services - PPS and Non-PPS											
						s of 11/17						
СМО	In-Home	0-4	5	6	7-9	10	11	12-15	16-23	24-35	36+	CMO Total
5	Service Type	Months	Months	Months	Months	Months	Months	Months	Months	Months	Months	
CHS	Non-PPS	2	0	8	13	0	0	0	3	0	2	28
OHO	PPS	43	11	5	7	2	1	3	2	0	0	74
	CHS Total	45	11	13	20	2	1	3	5	0	2	102
LSF	Non-PPS	12	0	1	10	0	0	0	7	1	1	32
LSF	PPS	32	4	12	8	2	0	2	0	0	0	60
	LSF Total	44	4	13	18	2	0	2	7	1	1	92
OHU	Non-PPS	25	3	3	8	2	1	4	3	3	8	60
Onu	PPS	36	4	4	14	1	1	2	1	0	0	63
	OHU Total	61	7	7	22	3	2	6	4	3	8	123
NTF	Non-PPS	80	6	0	0	0	0	1	0	0	0	87
	NTF Total	80	6	0	0	0	0	1	0	0	0	87
LIEO	Non-PPS	119	9	12	31	2	1	5	13	4	11	207
HFC	PPS	111	19	21	29	5	2	7	3	0	0	197
	HFC Total	230	28	33	60	7	3	12	16	4	11	404
	dren and Young Adu							Report #132	9			

PPS = Post Placement Supervision; Non-PPS = DCF Case Transfer to CMO, In-Home Services

In-Home Service Providers Caseload and Referrals Received								
Point-in-Time								
In-Home Provider/Service	Current Census	Immediate Openings	Projected Openings within next 3 weeks (need Referrals to fill)	Mindshare Referrals from Oct 21 to Nov 17 (Referrals Since the last PQI date)				
Youth Villages	0	0	0	10				
Neighbor To Family (Safety Mgmt)	11	1	12	11				
PRC Home to Stay (Reunification)	25	15	4	2				
PRC Home to Stay (Prevention)	18	12	7	5				
SCARF (Family Support)	38	12	13	40				
SCARF (Legal)	10	7	2	-				
UW Supervised Visitation	2	7	0	-				
CHS BSFT	0	0	0	-				
CHS CPP	0	0	0	-				
NFI FFT- Traditional	27	6	6	30				
NFI FFT- Prevention	4	3	3	-				
NFI FFT- Foster Care	31	6	6	2				
Chosen	0	0	0	0				



Number of Children by CMO									
		Last	6 Report	ing Period	ls				
Agency	8/25/2024	9/8/2024	9/22/2024	10/6/2024	10/20/2024	11/11/2024	11/17/2024		
CHS	521	512	510	506	502	481	473		
LSF	539	539	520	515	516	503	490		
OHU Primary	555	566	557	541	538	542	530		
OHU/OCS	180	173	178	182	178	182	178		
OHU Total	735	739	735	723	716	724	708		
NTF Primary	67	70	84	84	85	95	87		
NTF/OCS	10	10	9	12	12	9	5		
NTF Total	77	80	93	96	97	104	92		
HFC Total	1,874	1,871	1,859	1,860	1,850	1,836	1,784		



Average Caseload of Case Managers									
	1-5	6-15	16-24	25-29	30+	Total	Avg # of		
CMO	Children in	Case	Children						
	Caseload	Caseload	Caseload	Caseload	Caseload	Managers*	per CM		
CHS	0	3	5	2	9	19	24.9		
LSF	2	1	17	3	1	24	20.4		
OHU	2	9	7	6	8	32	22.1		
NTF	1	1	3	1	0	6	15.3		
# of	5	14	32	12	18	81	21.8		

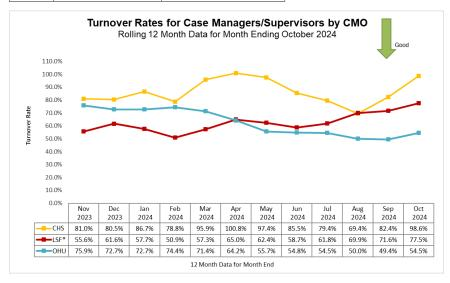
Percent of Case Managers That Are at or Under the								
National Caseload Standard of 15								
	# Case Managers	# with	Da 15					
СМО	w/ Primary	Caseload at	Percent at 15					
	Caseload	15 or lower	or lower					
CHS	19	3	15.8%					
LSF	24	3	12.5%					
OHU	32	11	34.4%					
NTF	6	2	33.3%					
HFC	81	19	23.5%					

Caseload = Number of Children with Primary or Out of County assignment.

Turnover Rates for Case Managers/Supervisors

12 Month Case Manager Turnover Rates by Agency

Employee Turnover Rates By CMO								
12 Month Data for Month Ended October 2024								
CMO	Case Manager	Case Manager Supervisor						
CHS	98.6%	30.0%						
LSF*	77.5%	23.1%						
OHU	54.5%	50.0%						



^{*} Data Excludes Unit Supervisors, FTC Facilitators & Resigned CMs Count



Caseload of 1 - 5 Children					
смо	CMO Case Workers				
NTF	Tetreault, Taylor	3			
OHU	Colon, Lisette	3			
LSF	Hayes, Tiffani	1			

Caseload of 6 - 15 Children (-3)			
СМО	Case Workers	#	
CHS	Bouzi, Marie Edwige	15	
OHU	Shay, Ryan	15	
LSF	Thomas, Tracy	14	
OHU	Neal, Rainbow	13	
OHU	Bowen, Kendall	10	
NTF	Bates, Brittany	6	

Caseload of 16 - 24 Children (-2)			
СМО	Case Workers	#	
LSF	Ellis, Darren	24	
LSF	Blocker, Amanda	24	
LSF	Coleman, Tangela	24	
LSF	Hockenberry, Matthew	24	
OHU	Cleveland, Tammy	24	
LSF	Franklin, Yoshika	23	
LSF	Bon-Fiol, Nikol	23	
OHU	Franklin, Kyra	23	
LSF	Lynch, Rodina	23	
OHU	Nelson, Chelsea	22	
LSF	Koons, Brittney	22	
LSF	Morris, Alundrea	22	
OHU	Valencia, Alejandro	22	
NTF	Conklin, Danielelle	21	
OHU	Nerove, Rachel	21	
LSF	Bickel, Sherry	21	
OHU	Beach-Solmo, Amber	21	
LSF*	Escartin Vega, Kathia	20	
LSF	Malave, Luis	20	
NTF	Cruz, Ana	19	
LSF	Lott, Carla	19	
OHU	Moody, Natasha	19	
LSF	Durant, Paris	19	
CHS	Brown, Annie	19	
LSF	Townes, Rachel	19	
LSF	Jefferson, Alana	18	
LSF	Walker, Alicia	18	
LSF	Gonzalez, Jelitza	18	
CHS	Luskey, Taylor	18	
CHS	Richey, Amy	18	
CHS	Carter, Maria	17	
NTF	Jones, Gwendolyn	16	
CHS	Williams, Omisha	16	

Caseload of 25 - 29 Children (+1)				
смо	CMO Case Workers			
OHU	Johnson, Randi	29		
LSF	Willingham, Jadashia	29		
OHU	Cruz, Michelle	29		
OHU	Thompson, Wyshana	27		
NTF	Mattison, Sharon	27		
CHS	Angulo, Kayla	27		
OHU*	Simmons, Shannon	27		
OHU	Mcgahee, Timika	26		
LSF	Pamphile, Emmanuella	26		
OHU	Kilbey, Alexis	25		
LSF	Diamond, Savannah	25		
CHS	Hook, Kathryn	25		

Caseload of 30+ Children			
СМО	Case Workers	#	
OHU*	Respress, Johnathan	45	
OHU*	Villegas, Anna	43	
OHU*	Washington, Woodrica	42	
OHU*	Fuentes, Norma	37	
CHS	Kaina, Kelly	35	
CHS	Hiers, Katherine	35	
OHU	Kohn, Ludessa	33	
CHS	Bruce, Kortney	32	
CHS	Vegter, Hope	32	
CHS	Covington, Walter	32	
OHU	Dziekan, Tiffany	31	
CHS	Standen, Brayden	31	
OHU	Brutus, Marie	31	
CHS	Knowlton, Sera	31	
CHS	Bain, Claire	30	
OHU	Garcia, Anakeidie	30	

Unit Supervisors Carrying Cas(+2) CMO Case Workers # OHU* Respress, Johnathan 45				
	Unit Supervisors Carrying Cas(+2)			
OHU* Respress, Johnathan 45	СМО	#		
	OHU*	Respress, Johnathan	45	
CHS Luskey, Taylor 18	CHS	Luskey, Taylor	18	
CHS Cortes, Jennifer 6	CHS	Cortes, Jennifer	6	
OHU Colon, Lisette 3	OHU	Colon, Lisette	3	
LSF Hayes, Tiffani 1	LSF	Hayes, Tiffani	1	

Circuit 10 Children Active by Assignment Role for CMO TAYS, FTC and Adoption Workers Data as of 11/17/24

Case Worker	Pri.	Sec.	оос	Grand Total		
Nieves, Carlos	41	2	0	43		
Humber, John	0	0	0	0		
TAYS - CHS	41	2	0	43		
Cruz, Cheyleen	0	0	0	0		
Mills, Clyatt	0	0	0	0		
FTC - CHS	0	0	0	0		
Cortes, Jennifer	6	39	0	45		
Dawes, Dominique	13	8	0	21		
James, Aleah	0	15	0	15		
Whiting, Kari	0	2	0	2		
Adoptions - CHS	19	64	0	83		
Peralta, Joshua	33	0	0	33		
Jones, Dane	0	33	0	33		
TAYS - LSF	33	33	0	66		
Collins, Sara	1	66	0	67		
Hampton, Sharday	0	62	0	62		
Adoptions - LSF	1	128	0	129		
Metelus, Getro	5	20	1	26		
Sandbrook, Mary	9	25	1	35		
Vazquez, Roger	6	110	1	117		
TAYS - OHU	20	155	3	178		
Sherwood, Drake	0	1	0	1		
FTC - OHU	0	1	0	1		
Howe, Danielle	14	1	0	15		
Nettles, Markisha	8	2	0	10		
Southall, Akeva	12	2	0	14		
Ventura, Armando	2	3	3	8		
Brody, Jessica	0	3	0	3		
Adoptions - OHU	36	11	3	50		
TAYS Total		190	3	287		
FTC Total		1	0	1		
Adoptions Total 56 203 3 262						
Pri. = Primary - Sec. = Secondary - OOC = Out of County						

Data Source: FSFN Report - Children Active Receiving In-Home or Out-of-Home Services Daily Listing by District

Healthcare Information (Medical, Dental, Immunization, and Psychotropic Medications)

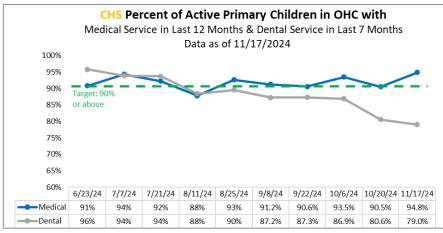
Data Entered Into FSFN for Children in Out-of-Home Care

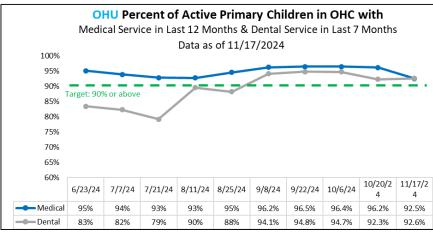
18

Health Information in FSFN for Children in OHC as of 11/17/2024

Agency	# of Children in OHC	% With a Medical Record in FSFN	% With Medical Service in last 12 Months	% With Dental Service in Last 7 months	% with Immunizations Up to Date
CHS	330	100.0%	94.8%	79.0%	91.8%
LSF	383	100.0%	97.4%	89.7%	94.8%
OHU	386	100.0%	92.5%	92.6%	97.7%
HFC	1099	100.0%	94.9%	87.1%	94.9%
Statewide	16071	99.9%	93.9%	83.8%	78.0%

Source: FSFN report 1009 "Source: "Healthcare Service Information for OHC"

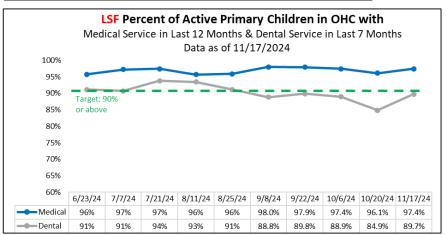




Health Information in FSFN as of 11/17/2024

Agency	# of Missing Medical Records	# of Medical Appointments Needing Update	# of Dental Appointments Needing Update	# of Immunization Needing Update
CHS	0	17	52	27
LSF	0	10	25	20
OHU	0	29	19	9
HFC	0	56		56
Statewide	10	984	1823	3534

Source: "Healthcare Service Information for OHC - Report 1009"



Psychotropic Medications

Children with Psychotropic Medications Prescriptions

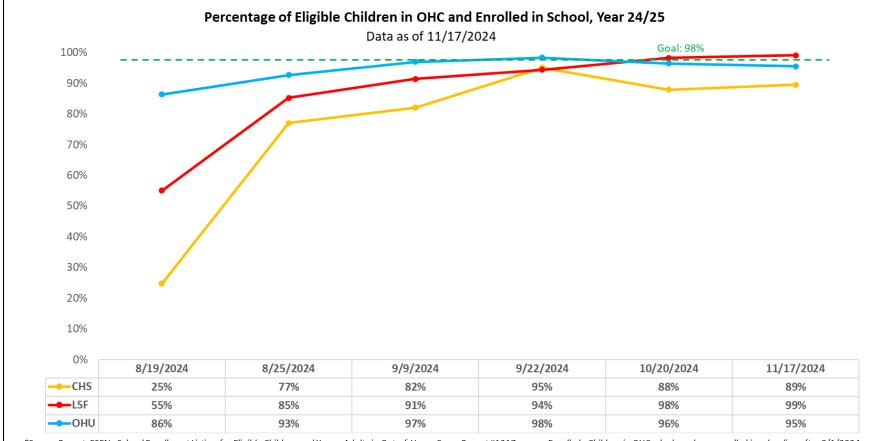
Heartland For Children							
Number of Children in Out-of-Home Care with at Least one Psyc. Medication							
	and	Percent of Child	dren w/ a Valid	Consent			
		Data as o	f 11/17/2024				
	All Children	% of Children	All Children	# of children w/	% w/ a current		
Agency	in OHC	in OHC w/	with Psyc	a current parent	parent or court		
	ШОНС	Psyc Meds	Meds	or court order	order		
CHS	352	10.8%	38	36	94.7%		
LSF	LSF 396 10.9% 43 43 100.0%						
OHU	396	7.6%	30	30	100.0%		
HFC	1,152	9.6%	111	109	98.2%		
DCF	1	100.0%	1	0	0.0%		
Statewide 16,977 14.7% 2,504 2,466 98.5%							
	Source: Children in OHC with One or More Current Prescriptions for a Psychotropic Medication, Ages 0 to 17 - #1002 Source: Children and Young Adults in Out-of-Home Care or Receiving In-Home Services Listing - #1077						

Valid = Children with a parent consent and the parents are TPR'd are not considered valid consents



1

School Enrollment Updated in FSFN for School Year 24/25						
смо	Percent Updated					
CHS	204	228	89%			
LSF	213	215	99% 🐥			
OHU	232	243	95%			
Total	649	686	95%			



*Source Report: FSFN - School Enrollment Listing for Eligible Children and Young Adults in Out-of-Home Care - Report #1217 Filter - Leady Agency: Heartland for Children

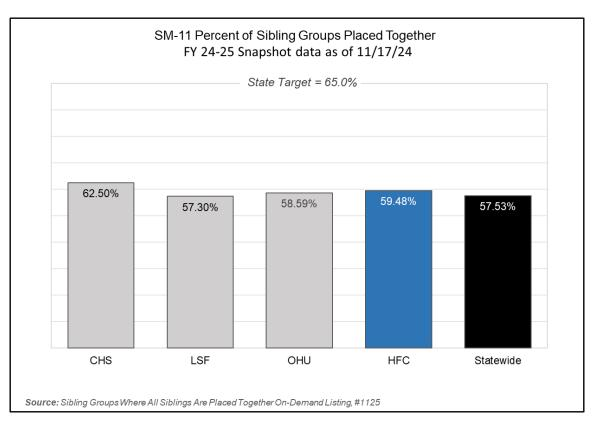
Enrolled - Children in OHC who have been enrolled in schooling after 8/1/2024



20

SM11 - Percent of Sibling Groups Placed Together FY 24-25 Snapshot data as of November 17, 2024					
Agency	Number of Cases w/ Siblings Together	Total Cases Sibling Groups	Percent of Siblings Placed Together		
CHS	50	80	62.50%		
LSF	51	89	57.30%		
OHU	58	99	58.59%		
HFC	160	269	59.48%		
Statewide	2,223	3,864	57.53%		
Source: Sibling Groups Where All Sibling's Are Placed Together On-Demand Listing, #1125					

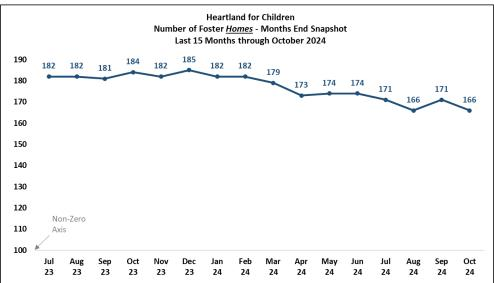
Number of sibling groups to achieve SM11 target – 28 Sibling Groups

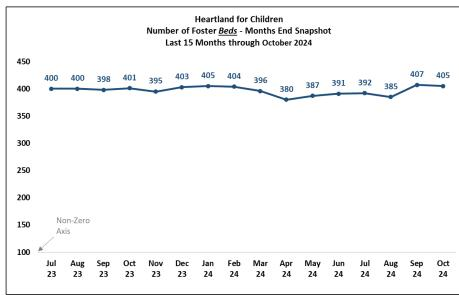


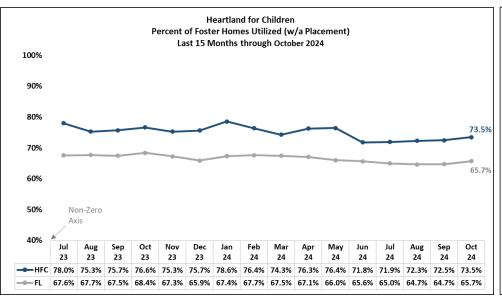
for Children

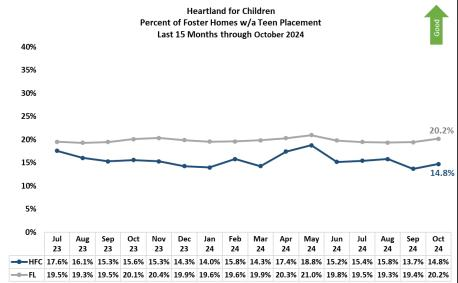
2

Percent of Foster Home Utilization and Teen Placement in a Foster Home











22

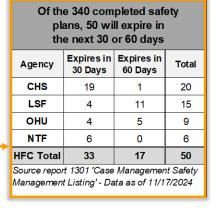
Heartland for Children									
Children in OHC who are Missing or Now Recovered									
	11/17/2024								
Current Late Late Late									
	Missing	Reports	Late ATL	Recoveries	Debriefs				
CHS	1	0	0	0	0				
LSF	0	0	0	0	0				
OHU	1	0	0	1	0				
CPI	0	0	0	0	0				
Total	2	0	0	0	0				

Source: HFC MCR Tracking Log \underline{ATL} = Attempts to Locate

Percent of Completed In-Home Safety Plans under 180 Effective Days – Target: 95.0%

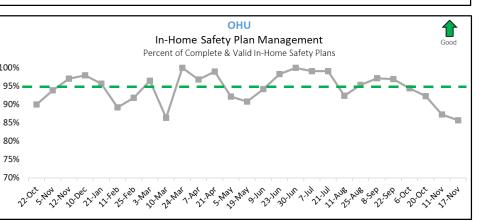


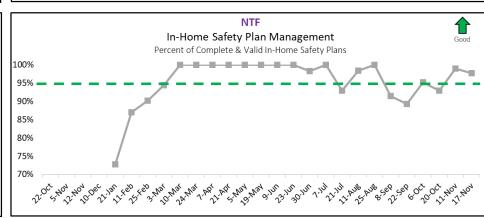
In-Home Safety Plan Management Percent of Completed In-Home Safety Plans under 180 Effective Days						
Data as of 11/17/2024						
Agency	No -or- Expired Safety Plans	Complete & Valid Safety Plans	Total Required Safety Plans	Percentage Complete		
CHS	5	97	102	95.1%		
LSF	4	86	90	95.6%		
OHU	12	72	84	85.7%		
NTF	2	85	87	97.7%		
HFC Total*	23	340	363	93.66%		
Statewide	504	6723	7227	93.03%		
Source Report: Case Management Safety Management Listing - OCWDRU Report #1301 Target of 95%						













24

Child Placement Agreement Errors Data as of 11/17/2024									
	The 17 active CPA's with errors contain the 23 total errors.								
Agency	Total CPA's Needing Correction	Non-Active CPA's Needing Closure	Total Active CPA's not Completed		New CPA Need ed	Need to Upload Signed Agreement	Need Supervisor Approval	No Provider Listed	Total Errors
CHS	13	0	13		7	7	3	1	18
LSF	1	0	1		1				1
OHU	3	0	3		1	3			4
Total	17	0	17		9	10	3	1	23

Percent of Children with an Active Completed CPA
Data as of 11/17/2024

Agency	Total Active CPA's	CPA's Fully Completed	% of Completed CPA's
CHS	41	28	68%
LSF	25	24	96%
OHU	8	5	63%
Total	74	57	77%

Source: FSFN - Child Placement Agreement Status - OCWDRU Report #1256 Criteria: Children with an CPA Effective Date.

Unified Home Studies – Approval Status

Criteria: Children with a CPA Effective Date.

Cases with a Pending or No UHS – 45+ Days Past Due; Data-as-of: 11/12/2024

Source: FSFN - Child Placement Agreement Status for Children in Out-of-Home Care On-Demand Listing - OCWDRU Report #1256



Relative / Non-Relative Unified Home Study Approval Status 45 Days since Case Transfer - Past Due				
Agency	# of UHS	Status - Pending	Status - No UHS	
CHS	1	1	0	
LSF	2	1	1	
OHU	3	0	3	
Total	6	2	4	



Community Based Care Lead Agency Map

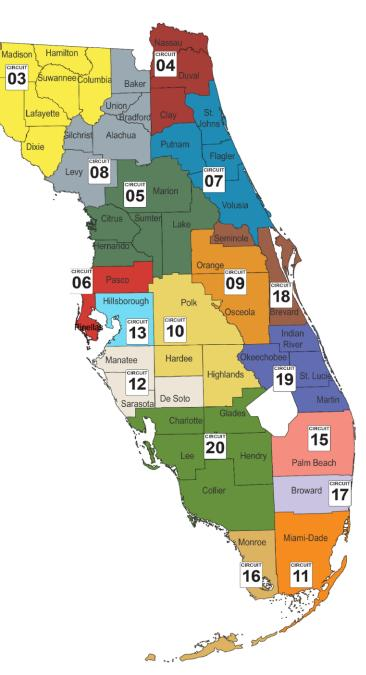
Taylor

Gadsden

02



I	LEGEND						
ı	Circ				Lead Agency		
ı		1		Escambia, Okaloosa, Santa Rosa, Walton	Families First Network		
		2	North West	Franklin, Gadsden, Jefferson, Leon, Liberty, Wakulla	Northwest Florida Health Network		
		14		Bay, Calhoun, Gulf, Holmes, Jackson, Washington	Northwest Florida Health Network		
		3		Columbia, Dixie, Hamilton, Lafayette, Madison, Suwannee, Taylor	Partnership for Strong Families		
		4		Clay	Kids First of Florida, Inc.		
		4	North	Duval, Nassau	Family Support Services of North Florida, Inc		
		7	East	St. Johns	St. Johns County Board of Commissioners		
		7		Flagler, Putnam, Volusia	Community Partnership for Children, Inc.		
		8		Alachua, Baker, Bradford, Gilchrist, Levy, Union	Partnership for Strong Families		
		5		Citrus, Hernando, Lake, Marion, Sumter	Kids Central, Inc.		
		9	Central	Orange, Osceola	Family Partnerships of Central Florida		
		10	Central	Hardee, Highlands, Polk	Heartland For Children		
		18		Seminole, Brevard	Family Partnerships of Central Florida		
		6		Pasco, Pinellas	Family Support Services of SunCoast		
		12	Sun	DeSoto, Manatee, Sarasota	Safe Children Coalition		
		13	Coast	Hillsborough	Children's Network of Hillsborough		
		20		Charlotte, Collier, Glades, Hendry, Lee	Children's Network of Southwest Florida		
		15	South East	Palm Beach	ChildNet, Inc.		
		17		Broward	ChildNet, Inc.		
		19		Indian River, Martin, Okeechobee, St. Lucie	Communities Connected for Kids		
		11	Southern	Miami-Dade	Citrus Family Care Network		
		16	Journal	Monroe	Citrus Family Care Network		





Resource News Flash | November 2024

AWARENESS FOR OCTOBER

- National Adoption Month
- Thanksgiving 11/28

SAFETY RESOURCES

Internet Safety and Tips

- Information, Advice and Support to Keep Children Safe Online (internetmatters.org)
- NetSmartz Home (missingkids.org)

Safe Sleep

www.ounce.org/safe_sleep.html

Swim Safety Tips

- Pool Party Water Safety Tips: bit.ly/41UoFcY
- Water Safety Tips: ounce.org/water safety.html Hot Car Safety Tips
- nhtsa.gov/campaign/heatstroke

COMMUNITY RESOURCES

Hurricane Resources

- heartlandforchildren.org/hurricane
- Local info: www.uwcf.org/hurricane
- Storm updates:
- https://www.floridadisaster.org/updates/
- Shelter Information:
 - floridadisaster.org/shelter-status/
- Evacuation Orders:
- floridadisaster.org/evacuation-orders/
- Power Outages: <u>psc.state.fl.us/hurricane-report</u>

Polk County Fall Guide

https://lakelandmom.com/fallhalloween-activities/

Polk Plays

- Does your child use a school readiness voucher through the Early Learning Coalition of Polk County?
- Are you a Polk County resident with an EBT SNAP card?

If you answer yes to EITHER of these questions, you can receive a FREE one-year membership to Florida Children's Museum. Membership includes all members of your household. Learn more and sign up at polkplays.org

Free Books for Children 0-5

uwcf.ora/dolly-partons-imagination-library/

United Way's 211

Call 211 or visit 211.org
Getting free confidential help for needs such as food, housing, employment, utilities, mental health and much more is just a text, call, or click away.

ECHO Ministries

Help provide tangible needs to children in foster, adoptive, relative and non-relative care.

To Donate: ECHO Distribution Center every Wednesday from 9AM-12PM at 3625 Century Blvd Unit 1A, Lakeland, FL. https://www.echoministriesflorida.net/

Find Help (Previously Aunt Bertha)

https://www.findhelp.org/ Find local resources for food, health, housing, employment programs & other community resources in seconds.

HOPE FLORIDA A PATHWAY TO PROSPERITY Call 850-300-HOPE

myflfamilies.com/services/hope-florida

Services offered by Hope Navigators:

- Identifying goals and barriers
- Referrals to local, community-based partners
- One-on-one support to develop a plan to achieve economic-self sufficiency

Autism/ASD Support Group

Last Friday of each month 10AM-11:30AM
At Bonnet Springs Park in Lakeland
Childcare will be provided.
Please call (813) 455-2846 or
email Efigueroa2@usf.edu to register.

Circuit 10 Children's Mental & Behavioral Health Resources

https://sites.google.com/view/floridac10 mhbhresources/home

On this site you will find:

- Heartland for Children's Parent Portal
- MyFloridaMyFamily Community Services
- Florida Mobile Response Team- 24/7 Crisis Assistance
- Florida Statewide Medicaid Managed Care
- Florida Association of Christian Child Caring Agencies
- Florida Network Short-term Residential Programs
- Center for Autism Related Disabilities (CARD)
- National Alliance on Mental Illness
- Post Adoption Support
- Zebra Coalition
- Central FL Behavioral Health Network
- Hope Florida A Pathway to Prosperity

Food Distribution Schedule

Polk, Highlands and Hardee Counties Food
Distribution Sites
uwcf.org/initiatives/endhunger/schedule/

Healthy Families Florida

Family support and coaching program that helps parents provide the safe and stable environments children need for healthy growth and development. healthyfamiliesfla.org/programs map.html

Domestic Violence Services

Peace River Center's Domestic Violence
Program provides free, confidential services for
individuals affected by domestic violence,
sexual assault and human trafficking crimes,
their family members and friends in Polk, Hardee
and Highlands counties.

24-Hour Domestic Violence Crisis Lines Hardee/Highlands 863.386.1167 Polk 863.413.2700

Victim Services Office Line 863.413.2708
Victim Services – Polk County1860 South
Crystal Lake Drive, Lakeland, FL 33801
Victim Services – Hardee/Highlands
Counties

1570 Lakeview Drive, Sebring, FL 33870

HFC EVENTS

Foster Care Info Nights

Monday, November 4th at 6PM 207 North Blvd. W Davenport

Thursday, November 7th at 6PM Lake Wales Family Rec Center 1001 Burns Ave, Lake Wales **Register: 863-519-8900 x 289**

HFC's "Let's Talk About it" Podcast

where we provide education and resources for family matters in Polk, Highlands and Hardee Counties

Apple Podcasts / Anchor / Spotlity / YouTube



Resource News Flash | November 2024

POLK COUNTY

Free Trainings for Parents & Teachers

Early Learning Coalition of Polk County is hosting classes in multiple locations providing tools and resources and food. Space is limited.

Register here: https://bit.ly/3AJgNz3

Peer Recovery Center

Center for Behavioral Health Annex 1501 1st Street South, Winter Haven, FL 33880 Hours: Monday – Friday from 9AM-3PM The center is a place for adults with a mental health diagnosis to receive education, support, resources and socialization.

Contact: (863) 293-1121 x 205789 for more info

Florida Children Museum

400 Bonnet Springs Blvd. Lakeland, FL 33815 Contact: (863) 687-3869 https://explorefcm.org

Carol Jenkin Barnett United Way Resource Center

Offers weekly classes for children from infants through age 5 where parents and children will learn and socialize as they participate in fun, stimulating, developmental activities. These classes are FREE and a great opportunity to meet other moms and caregivers.

- Breast Feeding Support Group
- Autism/ASD Support Group
- Child Development Classes
- Free Tax Prep
- Healthcare Navigator
- Free Child Development Screenings (1st Wednesday and 3rd Monday each month)
- Infant Massage Classes

Location: 400 Bonnet Springs Blvd. Lakeland, FL 33815 https://uwcf.org/resourcecenter/

HIGHLANDS COUNTY

Swimming Lessons at YMCA

http://www.highlandsymca.org/aquatics.htm

Champion for Children

Provides child abuse and neglect prevention programs and early-intervention services to children and families in Highlands County.

Contact for more info about the documentary **RESILIENCE: The Biology of Stress and the Science of Hope** which talks about the connection between trauma and health.

Office: (863) 382-2905

https://www.championforchildren.org/

Children's Museum of the Highlands

Hands on Learning for Ages 1-12 Cost: \$8/per person (ages 1+) for all day play. 219 N Ridgewood Dr. Sebring, Florida (863) 451-5385 (contact museum for updated hours)

Preservers of Life

Highlands County Community Nursing Organization This organization provides prevention healthcare and helps businesses and individuals integrate holistic health and wellness practices.

Kasey Pacheco, Community Nurse Collaborator Kasey@preserversoflife.com | (863) 420-5255

FREE GED Prep & ESOL Classes

South Florida State College is offering free classes for adults in Highlands and Hardee Counties to improve adult literacy.

Contact: Sari Crews

863-784-7473 | sari.crews@southflorida.edu https://www.southflorida.edu/future-students/general-educational-development-program-aed

HARDEE COUNTY

Hardee County Swimming Resources

<u>Swim Lessons | Florida Department of Health in Hardee (floridahealth.gov)</u>

Hardee Help Center

A Christ-centered community service organization bringing hope & healing to Hardee County families in difficult seasons of life.

713 E Bay Street Wauchula, FL 33873

Contact: info@hardeehelpcenter.com | 863-773-0034

Visit Hardee

Website for upcoming events, community updates and resources: https://www.visithardee.com/events

FREE GED Prep & ESOL Classes

South Florida State College is offering free classes for adults in Highlands and Hardee Counties to improve adult literacy.

Contact: Sari Crews

863-784-7473 | <u>sari.crews@southflorida.edu</u> <u>https://www.southflorida.edu/future-students/general-</u> <u>educational-development-program-ged</u>



For additional resources and county events, check out our most recent Parent's Corner Newsletter.



Resource News Flash | December 2024

DATES FOR DECEMBER

Christmas – 12/25

SAFETY RESOURCES

Internet Safety and Tips

- Information, Advice and Support to Keep Children Safe Online (internetmatters.org)
- NetSmartz Home (missingkids.org)

Safe Sleep

www.ounce.org/safe_sleep.html

Swim Safety Tips

- Pool Party Water Safety Tips: bit.lv/41UoFcY
- Water Safety Tips: ounce.org/water_safety.html

Hot Car Safety Tips

nhtsa.gov/campaign/heatstroke

COMMUNITY RESOURCES

Hurricane Resources

- heartlandforchildren.org/hurricane
- Local info: www.uwcf.org/hurricane
- Storm updates:
- https://www.floridadisaster.org/updates/
- Shelter Information:
- floridadisaster.org/shelter-status/
 Evacuation Orders:
- floridadisaster.ora/evacuation-orders/
- Power Outages: <u>psc.state.fl.us/hurricane-</u> report

Polk County Holiday/Christmas Guide

https://lakelandmom.com/holidaychristmas-events-lakeland/

Polk Plays

- Does your child use a school readiness voucher through the Early Learning Coalition of Polk County?
- Are you a Polk County resident with an EBT SNAP card?

If you answer yes to EITHER of these questions, you can receive a FREE one-year membership to Florida Children's Museum. Membership includes all members of your household. Learn more and sign up at polkplays.org

Free Books for Children 0-5

uwcf.ora/dollv-partons-imagination-library/

United Way's 211

Call 211 or visit 211.org
Getting free confidential help for needs such as food, housing, employment, utilities, mental health and much more is just a text, call, or click away.

ECHO Ministries

Help provide tangible needs to children in foster, adoptive, relative and non-relative care.

To Donate: ECHO Distribution Center every Wednesday from 9AM-12PM at 3625 Century Blvd Unit 1A, Lakeland, FL.

https://www.echoministriesflorida.net/

Find Help (Previously Aunt Bertha)

https://www.findhelp.org/ Find local resources for food, health, housing,

Find local resources for food, health, housing employment programs & other community resources in seconds.

HOPE FLORIDA A PATHWAY TO PROSPERITY Call 850-300-HOPE

myflfamilies.com/services/hope-florida

Services offered by Hope Navigators:

- Identifying goals and barriers
- Referrals to local, community-based partners
- One-on-one support to develop a plan to achieve economic-self sufficiency

Autism/ASD Support Group

Last Friday of each month 10AM-11:30AM
At Bonnet Springs Park in Lakeland
Childcare will be provided.
Please call (813) 455-2846 or
email Efigueroa2@usf.edu to register.

Circuit 10 Children's Mental & Behavioral Health Resources

https://sites.google.com/view/floridac10 mhbhresources/home

On this site you will find:

- Heartland for Children's Parent Portal
- MyFloridaMyFamily Community Services
- Florida Mobile Response Team- 24/7 Crisis Assistance
- Florida Statewide Medicaid Managed Care
- Florida Association of Christian Child Carina Agencies
- Florida Network Short-term Residential Programs
- Center for Autism Related Disabilities (CARD)
- National Alliance on Mental Illness
- Post Adoption Support
- Zebra Coalition
- Central FL Behavioral Health Network
- Hope Florida A Pathway to Prosperity

Food Distribution Schedule

Polk, Highlands and Hardee Counties Food Distribution Sites uwcf.org/initiatives/endhunger/schedule/

Healthy Families Florida

Family support and coaching program that helps parents provide the safe and stable environments children need for healthy growth and development. healthyfamiliesfla.org/programs map.html

Domestic Violence Services

Peace River Center's Domestic Violence Program provides free, confidential services for individuals affected by domestic violence, sexual assault and human trafficking crimes, their family members and friends in Polk, Hardee and Highlands counties.

24-Hour Domestic Violence Crisis Lines Hardee/Highlands 863.386.1167 Polk 863.413.2700

Victim Services Office Line 863.413.2708 Victim Services – Polk County 1860 South

Crystal Lake Drive, Lakeland, FL 33801 Victim Services – Hardee/Highlands Counties

1570 Lakeview Drive, Sebring, FL 33870

HFC EVENTS

Foster Care Info Nights

Monday, December 2nd at 10AM Unfiltered Bartow – 160 S Broadway Ave,

Tuesday, December 10th at 6:30PM Ax-Caliber – 204 E Orange St. Lakeland **Register: 863-519-8900 x 289**

HFC's "Let's Talk About it" Podcast

where we provide education and resources for family matters in Polk, Highlands and Hardee Counties

Apple Podcasts / Anchor / Spotify / YouTube



Resource News Flash | December 2024

POLK COUNTY

Free Trainings for Parents & Teachers

Early Learning Coalition of Polk County is hosting classes in multiple locations providing tools and resources and food. Space is limited.

Register here: https://bit.ly/3AJgNz3

Peer Recovery Center

Center for Behavioral Health Annex 1501 1st Street South, Winter Haven, FL 33880 Hours: Monday – Friday from 9AM-3PM The center is a place for adults with a mental health diagnosis to receive education, support, resources and socialization.

Contact: (863) 293-1121 x 205789 for more info

Florida Children Museum

400 Bonnet Springs Blvd. Lakeland, FL 33815 Contact: (863) 687-3869 https://explorefcm.org

Carol Jenkin Barnett United Way Resource Center

Offers weekly classes for children from infants through age 5 where parents and children will learn and socialize as they participate in fun, stimulating, developmental activities. These classes are FREE and a great opportunity to meet other moms and caregivers.

- Breast Feeding Support Group
- Autism/ASD Support Group
- Child Development Classes
- Free Tax Prep
- Healthcare Navigator
- Free Child Development Screenings (1st Wednesday and 3rd Monday each month)
- Infant Massage Classes

Location: 400 Bonnet Springs Blvd. Lakeland, FL 33815 https://uwcf.org/resourcecenter/

HIGHLANDS COUNTY

Swimming Lessons at YMCA

http://www.highlandsymca.org/aquatics.htm

Champion for Children

Provides child abuse and neglect prevention programs and early-intervention services to children and families in Highlands County.

Contact for more info about the documentary **RESILIENCE: The Biology of Stress and the Science of Hope** which talks about the connection between trauma and health.

Office: (863) 382-2905

https://www.championforchildren.org/

Children's Museum of the Highlands

Hands on Learning for Ages 1-12 Cost: \$8/per person (ages 1+) for all day play. 219 N Ridgewood Dr. Sebring, Florida (863) 451-5385 (contact museum for updated hours)

Preservers of Life

Highlands County Community Nursing Organization This organization provides prevention healthcare and helps businesses and individuals integrate holistic health and wellness practices.

Kasey Pacheco, Community Nurse Collaborator Kasey@preserversoflife.com | (863) 420-5255

FREE GED Prep & ESOL Classes

South Florida State College is offering free classes for adults in Highlands and Hardee Counties to improve adult literacy.

Contact: Sari Crews

863-784-7473 | sari.crews@southflorida.edu https://www.southflorida.edu/future-students/generaleducational-development-program-ged

HARDEE COUNTY

Hardee County Swimming Resources

<u>Swim Lessons | Florida Department of Health in Hardee (floridahealth.gov)</u>

Hardee Help Center

A Christ-centered community service organization bringing hope & healing to Hardee County families in difficult seasons of life.

713 E Bay Street Wauchula, FL 33873

Contact: info@hardeehelpcenter.com | 863-773-0034

Visit Hardee

Website for upcoming events, community updates and resources: https://www.visithardee.com/events

FREE GED Prep & ESOL Classes

South Florida State College is offering free classes for adults in Highlands and Hardee Counties to improve adult literacy.

Contact: Sari Crews

863-784-7473 | <u>sari.crews@southflorida.edu</u> https://www.southflorida.edu/future-students/generaleducational-development-program-ged



For additional resources and county events, check out our most recent Parent's Corner Newsletter.