Performance & Quality Improvement (PQI) Report

Data for week ended Sunday, January 21, 2024



Mission

Improving safety, permanency and well-being for all children in Polk, Highlands, and Hardee Counties

Vision

To eliminate child abuse and neglect in Polk, Highlands, and Hardee Counties











Community Based Care Lead Agency Scorecard



EV	72_7/	Quarter	1 Dorfor	mance
	ZJ-Z4.	Qual LEI	TLCIIOI	HIGHL

CBC Lead Agency Scorecard Performance Table		Safe	ety			Perma	inency		Well-Being			
		2. Percent of children who are not neglected or abused during inhome services.	3. Children who are not neglected or abused after closure of services.	4. Children under supervision who are seen every 30 days.	5. Children exiting foster care to a permanent home within 12 months of entering care.	6. Children achieving permanency in 12 months for children in foster care 12 to 23 months.	7. Children who do not re-enter foster care within 12 months of moving to a permanent home.	8. Children's placement moves per 1,000 days in foster care.	9. Children in out of-home care who have received medical services in the last 12 months.	10. Children in out-of-home care who received dental services within the last 7 months.	11. Young adults in foster care at age 18 that have completed or are enrolled in secondary education.	placed with all
Quarterly Scheduled FSFN Report #	1272	1156	1157	1158	1159	1160	1162	1161	1163	1164	1165	1166
Standard	8.5	95.0%	95.0%	99.5%	40.5%	43.6%	91.7%	4.12	95.0%	95.0%	80.0%	65.0%
Reporting Period	07/01/22 to 06/30/23	07/01/22 to 06/30/23	01/01/22 to 12/31/22	10/01/22 to 09/30/23	10/01/21 to 09/30/22	10/1/22	10/1/20 to 09/30/21	10/01/22 to 09/30/23	9/30/23	9/30/23	10/01/22 to 09/30/23	9/30/23
Brevard Family Partnership	11.13	94.93%	95.44%	99.76%	29.24%	53.39%	87.82%	4.70	97.21%	94.79%	80.65%	60.43%
ChildNet-Broward	5.97	95.86%	96.54%	99.71%	31.96%	50.33%	86.98%	4.42	95.37%	88.67%	71.23%	65.94%
ChildNet-Palm Beach	8.62	96.77%	97.54%	99.70%	35.87%	60.89%	95.53%	4.04	98.08%	92.86%	90.20%	62.72%
Childrens Network of SW Florida	4.70	97.08%	97.39%	99.85%	33.43%	59.68%	92.86%	7.16	98.33%	95.35%	88.64%	59.41%

24.57%

23.93%

37.06%

26.67%

27.38%

27.27%

23.33%

26.13%

28.75%

25.41%

21.79%

34.26%

27.76%

24.55%

35.78%

28.76%

36.3%

32.73%

45.95%

67.54%

53.67%

41.82%

85.71%

52.65%

45.85%

45.51%

30.85%

53.26%

60.00%

47.03%

44.03%

49.37%

46.70%

39.2%

87.16%

90.08%

88.97%

85.71%

91.33%

76.00%

95.26%

90.86%

93.05%

88.58%

96.15%

94.57%

92.22%

94.17%

92.17%

90.91%

90.8%

9.52

3.78

4.57

3.94

6.20

4.95

5.54

6.93

4.50

7.17

3.69

5.91

6.05

7.22

4.62

5.81

4.54

88.64%

95.58%

98.37%

97.71%

78.77%

98.25%

95.69%

75.62%

96.89%

87.89%

99.46%

97.73%

94.90%

88.95%

97.62%

90.97%

89.9%

70.71%

96.88%

96.20%

76.26%

55.80%

95.00%

82.52%

50.39%

91.11%

64.23%

84.33%

90.96%

83.83%

45.23%

88.44%

76.70%

89.9%

65.57%

94.03%

88.46%

94.12%

77.78%

85.71%

88.10%

59.49%

91.30%

82.86%

50.00%

77.27%

91.18%

78.26%

72.73%

79.90%

69.9%

56.46%

59.65%

69.92%

62.42%

54.96%

40.00%

51.30%

57.48%

54.87%

64.34%

60.47%

53.69%

58.82%

49.55%

65.12%

58.76%

60.0%

Childrens Network-Hillsborough

Communities Connected for Kids

Community Partnership for Children

Family Support Services of North Fla

Citrus Health Network

Embrace Families

FSS Suncoas

Kids Central, Inc

Family Integrity Program

Heartland for Children

Kids First of Florida, Inc

Safe Children Coalition

Statewide

Red Zone

NWF Health Network - East NWF Health Network - West

Partnership for Strong Families

6.05

4.95

10.35

6.82

9.08

0.00

7.39

7.08

7.98

4.46

3.78

5.34

12.98

9.06

4.95

7.19

8.85

97.20%

96.05%

93.96%

97.28%

95.23%

98.52%

96.12%

96.53%

94.37%

95.43%

99.58%

97.20%

93.75%

97.72%

97.38%

96.14%

92.9%

94.92%

98.43%

95.54%

96.48%

97.83%

96.85%

96.85%

95.88%

98.08%

97.30%

97.42%

98.10%

95.95%

97.70%

96.12%

96.79%

92.9%

98.38%

99.69%

99.89%

99.75%

98.63%

99.71%

99.62%

99.00%

99.84%

97.09%

99.92%

99.72%

99.75%

99.65%

99.32%

98.88%

98.9%

Current Month

Scorecard Measure #4 - Children Under Supervision Who Are Seen Every Thirty Days

January 2024 as of 01/21/2024

Report Date Range: 01/01/2024 to 01/31/2024

•	<u>~</u>	
Agency	# of Children <u>Not</u> seen in 30 days	% of Children seen timely
CHS	12	99.71%
LSF	7	99.68%
OHU	11	99.80%
NTF	1	99.91%
HFC	31	99.74%
Statewide		99.38%

Source Monthly: "Children Under Supervision Who Are Seen Every Thirty Days - Report #1144"

Target of 99.5%

Scorecard Measure #4 - Children Under Supervision Who Are Seen Every Thirty Days

December 2023 as of 01/07/2024

Report Date Range: 12/01/2023 to 12/31/2023

•		
Agency	# of Children <u>Not</u> seen in 30 days	% of Children seen timely
CHS	1	99.99% ⊁
LSF	6	99.91% ⊁
OHU	6	99.82% 🌟
NTF	0	100.00% \chi
HFC	13	99.90% 🗡
Statewide		99.58% 🗡

Source Monthly: "Children Under Supervision Who Are Seen Every Thirty Days - Report #1144"

Target of 99.5%

Prior Month End

Current Month

Birth Parent Contact Completed January 2024 as of 01/21/2024 (Point in Time) # Moms # Moms Mom % # Dads # Dads Dad % **AGENCY** Required Completed Completed Required Completed Completed CHS 211 74 35.1% 136 36 26.5% LSF 211 122 57.8% 61 39.1% 156 OHU 173 74 42.8% 126 43 34.1% **TOTAL** 595 270 45.4% 418 140 33.5%

Criteria: Childen in Out-of-Home Care w/goal of reunification

Source: Daily Ad Hoc Birth Parent Contact FSFN

- Mother Contact, Target is 70% or above
- Father Contact, Target is 50% or above

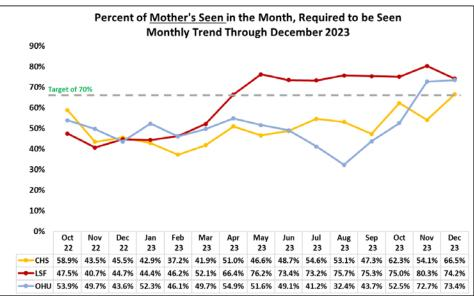
CMO Referrals for Fatherhood Engagement NEIGHBOR Referrals to Neighbor to Families Data as of January 22, 2023

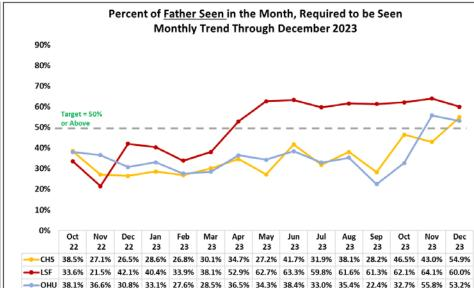


Month of Referral	CHS	LSF	ОНО	Grand Total
22/23 Q4	0	4	10	14
23/24 Q1	24	13	5	42
23/24 Q2	13	6	7	26
Jan 24	2	8	0	10
Total Referrals	39	27	12	78
Active Referrals	29	23	10	62

*Partial Month

Source: Neighbor to Families Manual Fatherhood Tracking Sheet





Case Transfer Staffing Data

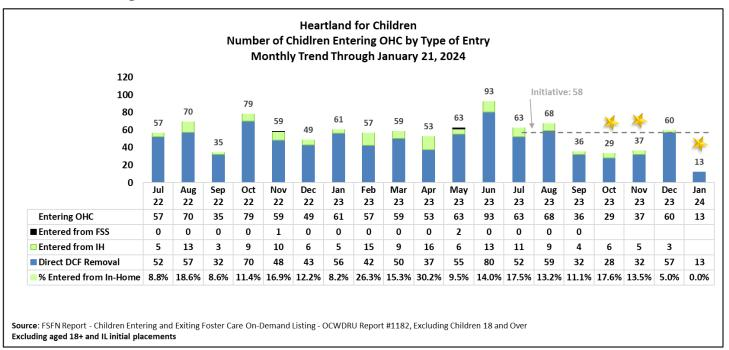
Case Transfer Data For Fiscal Year 2023/24 - Data as of 01/21/2024



-

	11.11	ΔUG	SEPT C	СТ	NOV	DEC	ΙΔΝ	23-24	22-23	21-22	20-21	19-20	18-19	17-18	16-17	15-16	14-15	13/14		11.11	ΔIJĞ	SEPT	ост	NΟV	DEC	ΙΔΝ	23-24	22-23	21-22	20-21	19-20	18-19	17-18	16-17	15-16	14-15	13/14
	,OL	700	JLT I	,.,	1404	DLC	JAN	Totals	Totals	Totals	Totals	Totals	Totals	Totals	Totals	Totals	Totals	Totals		,50	700	JEFI	001	100	DLC	JAN	Totals	Totals	Totals	Totals	Totals	Totals	Totals	Totals	Totals	Totals	Totals
	Number of Children													NO	N-JUDI	CIALIN	НОМЕ	SERVICE	S																		
CHS	24	33	13	6	9	10	6	101	347	358	426	414	460	349	416	391	259	304	CHS	10	2	0	0	0	0	0	12	85	116	136	90	110	48	102	83	13	35
LSF	22	32	12	14	13	14	3	110	401	355	443	439	482	349	442	403	251	303	LSF	6	8	2	0	0	0	0	16	98	95	97	112	93	66	119	82	16	34
NTF	0	0	43	25	33	22	1	124	0	0	0	0	0	0	0	0	0	0	NTF	0	0	43	25	36	22	1	127	0	0	0	0	0	0	0	0	0	0
OHU Polk	10	4	2	12	3	7	1	39	141	147	162	177	196	253	426	388	253	312	OHU Polk	5	2	0	0	0	0	0	7	25	31	65	31	52	44	113	89	44	73
One Hope	34	52	31	23	33	36	1	210	439	503	550	518	548	527	586	358	460	380	One Hope	0	0	0	0	0	0	0	0	53	35	45	32	41	49	67	52	23	17
Total	90	121	101	80	91	89	12	584	1328	1363	1581	1548	1686	1478	1870	1540	1223	1299	Total	21	12	45	25	36	22	1	162	261	277	343	265	296	207	401	306	96	159
								Oi	ut of Ho	me Car	e															00	S / ICP	C Court	rtesy Supervision								
CHS	11	30	13	6	9	6	5	80	229	200	220	240	262	226	253	230	176	153	CHS	0	0	0	0	0	0	0	0	0	0	0	0	0	2	1	28	0	2
LSF	13	23	8	12	9	13	3	81	237	188	267	253	291	218	259	218	165	177	LSF	0	0	0	0	0	0	0	0	0	0	2	0	0	0	2	40	1	1
OHU Polk	3	1	2	8	2	7	1	24	98	103	75	91	116	164	265	235	175	125	OHU Polk	0	0	0	0	0	0	0	0	0	0	0	0	0	0	1	29	0	0
One Hope	16	18	10	0	13	24	1	82	102	113	150	106	125	133	136	71	130	48	One Hope	16	30	20	22	19	12	0	119	270	338	351	360	363	313	355	217	277	291
Total	43	72	33	26	33	50	10	267	666	604	712	690	794	741	913	754	646	503	Total	16	30	20	22	19	12	0	119	270	338	353	360	363	315	359	314	278	294
								IN-	HOME	JUDICI.	AL												Rein	state	ment	of Pro	otective	Service	es Supe	rvison	(Notice	of Hear	ings)				
CHS	3	0	0	0	0	0	0	3	10	4	17	38	48	35	27	30	41	68	CHS	0	0	0	0	0	0	0	0	17	17	26	8	12	17	17	7	9	19
LSF	2	1	0	0	0	0	0	3	10	16	23	40	37	27	24	37	23	52	LSF	0	0	0	1	0	1	0	2	35	46	36	10	41	18	20	16	17	29
OHU Polk	0	0	0	0	1	0	0	1	0	2	10	40	20	20	29	11	12	63	OHU Polk	0	0	0	4	0	0	0	4	1	2	7	8	2	10	13	9	14	30
One Hope	0	4	1	0	1	0	0	6	6	6	4	8	11	24	22	8	19	13	One Hope	0	0	0	1	0	0	0	1	4	0	0	0	7	2	4	9	10	6
Total	5	5	1	0	2	0	0	13	27	28	54	126	116	106	102	86	95	196	Total	0	0	0	6	0	1	0	7	57	65	69	26	62	47	54	41	50	84
							_							_							_				_											-	

Children Entering Out of Home Care



Re-Entry into OHC Last 2 Weeks

No new re-entry into OHC entered into FSFN in the last 2 weeks

Source: FSFN Data Warehouse Ad Hoc Report,

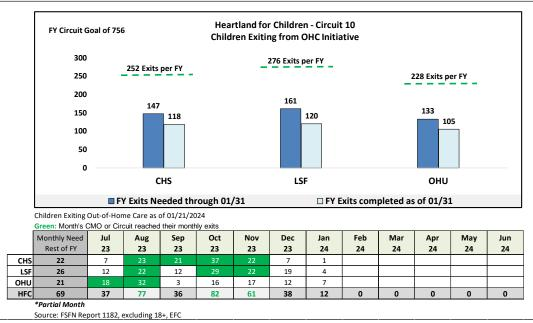
Scorecard Measures 7 – Children Who Do Not Re-Enter into OHC after Achieving Permanency

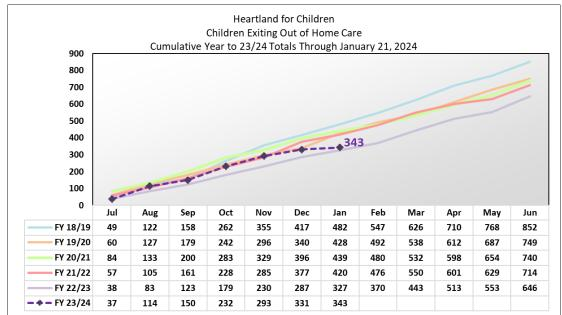
SM07 - Percent of children exiting care to a permanent home within 12 months of entering care - Target = 91.7% or Greater

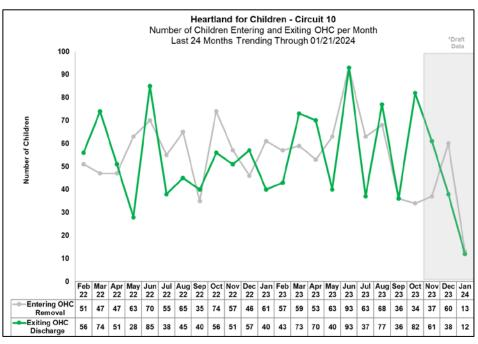
FY 23/24 Contract Measure

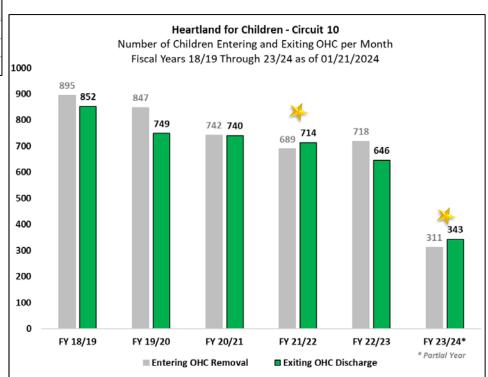
for	FY 23/24 as of 01/21/2024 Children Who Do Not Re-Enter Care within 12 Months for Children Achieving Permanency July 2021 - June 2022											
Agency Maintained Total Children Percentage No Removal Episode Permanency W/in 1 year Permanency Maintained												
CHS	52	62	83.9%									
LSF	36	37	97.3%									
OHU	91	93	97.8%									
HFC Total	HFC Total 179 192 93.23%											
Statewide	Statewide 2,816 3,076 91.55%											
Source: Children	Who Do Not Re-Enter Foster	r Care within Twelve (12) Moi	nths of Moving to a									

Permanent Home On-Demand Listing, Report #1100









Scorecard Measures 5 - Children Achieving Permanency within 12 Months (Fiscal Year 23/24)

29.15%

8.2%

Target = 40.5%

Statewide

Percentage to reach Yellow = 36.5%

Heartland for Children

2

Scorecard Measure #5 - FY 23/24, Target 40.5% Children Achieving Permanency within 0-12 Mths Percent for Children Entering OHC July 2022 to June 2023 Timely (as of 01/21/2024) FY 22/23 Permanency Percent (last FY) Total Children % Increase within 12 Timely Agency **Entered OHC** Since 9/24 mths Permanency CHS 74 254 29.1% 27.8% 9.4% LSF 18.8% 71 249 28.5% 14.4% OHU 65 232 28.0% 38.5% 8.2% **HFC Total** 210 735 28.57% 28.82% 10.7%

10,164

24.64%

Source: Children Exiting OHC to a Permanent Home within Twelve Months of Entering Care #1119 *Permanency = adoption, permanent guardianship or reunification w/ parent

2,504

Scorecard Measure #5 -FY 2023 / 2024, Target 40.5%
Children Achieving Permanency within 0-12 Mths
For Children Entering OHC July 2022 - June 2023

Data as of: 1/21/2024 Percent % Increase **Total Children** Permanency Agency / Unit Timely **Entered OHC** within 12 mths Since 9/24 Permanency CHS 74 254 29.1% 9.4% 141832-CHSFL 0 5 0.0% 0.0% 141834-CHSFL 12 29 26.0% 41.4% 141846-CHSFL 33 86 38.4% 16.4% 9 57 15.8% 141839-CHSFL 0.8% 0 23 0.0% 141835-CHSFL 0.0% 18 141852-CHSFL 35 51.4% 32.1% 14-HFC-CHS ADMIN UNIT 1 1 100.0% 0.0% 71 LSF 249 28.5% 14.4% 15 141828-LSF 5 33.3% 33.3% 141827-LSF 16 37 43.2% 9.1% 141836-LSF 11 24 45.8% 36.2% 141845-LSF 11 36 30.6% 14.4% 141848-LSF 6 32 18.8% 15.3% 6 141849-LSF 44 13.6% 4.3% 141850-LSF 4 21 19.0% 19.0% 141929-LSF 12 38 31.6% 10.5% 14-HFC-LSF ADMIN UNIT 0 2 0.0% 0.0% 65 232 OHU 28.0% 8.2% 142853-OHU-HARDEE 2 47 4.3% 0.6% 142854-OHU-HIGHLANDS 3 3 100.0% 0.0% 142855-OHU-HIGHLANDS 14 45 31.1% 8.4% 2 8 140121-OHU-HIGHLANDS 25.0% 8.3% 142858 OHU-POLK 18 36 50.0% 27.3% 142852-OHU-POLK 8 29 27.6% 3.6% 142856-OHU-POLK 18 64 28.1% 3.1% **HFC Total** 210 735 28.6% 16.2% 2,504 Statewide 10,164 24.6% 11.9%

Source: Children Exiting OHC to a Permanent Home within Twelve Months of Entering Care #1119
*Permanency = adoption, permanent guardianship or reunification w/ parent

By Unit



- More than 24 Months in OHC

Scorecard Measures 6: Percent of children exiting care to a permanent home for children in care 12-23 months,

Target = 43.6%

SM06 - Percentage to reach Yellow = 39.4%

Children Achievii for Children in C	Scorecard Measure #6 - FY 23/24, Target 43.6% Children Achieving Permanency within 12-23 Mths for Children in OHC 12-23 Months as of 07/01/23 (as of 01/21/2024)									
Agency	Permanency within 12-23 mths	Total Children LOS 12-23 mths	Percent Timely Permanency	(last FY)	% Increase Since 9/24					
CHS	31	105	29.5%	37.9%	20.0%					
LSF	31	108	28.7%	41.7%	22.2%					
OHU	29	99	29.3%	49.0%	6.1%					
HFC Total	91	312	29.2%	42.6%	16.3%					
Statewide	516	2,104	24.5%	46.2%	14.2%					

Source: Children Achieving Permanency w/ 12 Months for children in OHC 12-23 Months #1138 *Permanency = adoption, permanent guardianship or reunification w/ parent

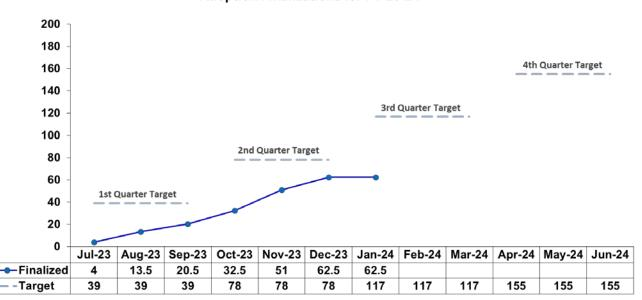
Statewide Measure: Percent of children exiting care to a permanent home for children in are 24 months or longer

Target = 30%

Statewide Me Children Achievi for Children in (Percent Timely FY 22/23				
Agency	Permanency within 12 months	Total Children in OHC 24+ Months	Percent Timely Permanency	(last FY)	% Increase Since 9/24
CHS	28	94	29.8%	51.4%	19.3%
LSF	24	128	18.8%	44.3%	11.7%
OHU	23	97	23.7%	42.0%	9.1%
HFC Total	75	319	23.5%	46.2%	13.2%
Statewide	1,508	5,521	27.31%	42.88%	18.1%

Source: Children Achieving Permanency w/ 12 Months for children in OHC 24 Months or Longer #1197 *Permanency = adoption, permanent guardianship or reunification w/ parent





Source: HFC Adoption Database; Data-as-of: January 21, 2024

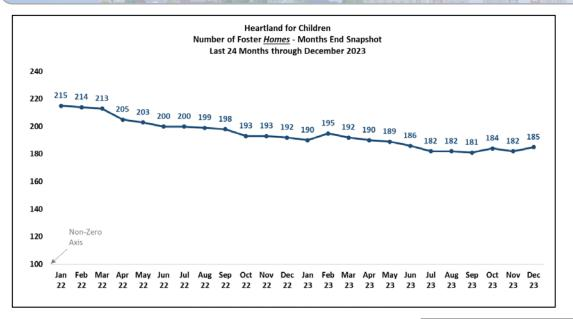
Adoption Finalizations FY 23-24 - <u>2nd Quarter</u> as of 01/21/2024												
СМО	Finalized Adoptions YTD	Quarter Target	Quarter Target Met									
CHS	25.5	22	115.9%									
LSF	19.5	30	65.0%									
OHU	17.5	26	67.3%									
Total	62.5	78	80.1%									

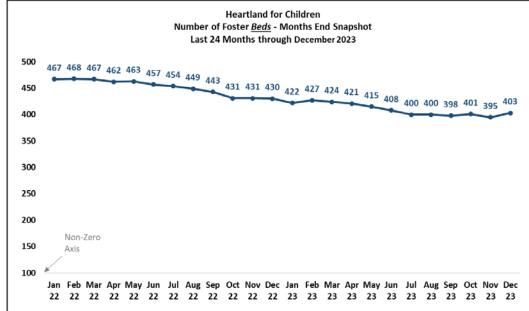
FY 2023-2024 Quarterly Adoption Target												
CMO	Q1	Q2	Q3	Q4								
CHS	11	11	11	11								
LSF	15	15	15	14								
OHU	13	13	13	13								
Cumulative Total	39	78	117	155								

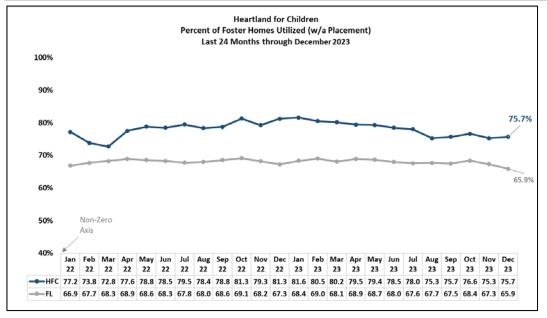
Upcoming Finalization Dates

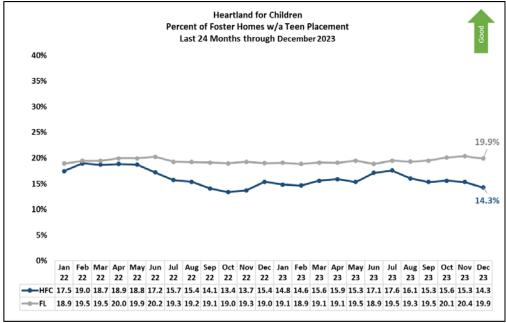
- January 24, 2024
- February 14 & 21, 2024
- March 13 & 20, 2024

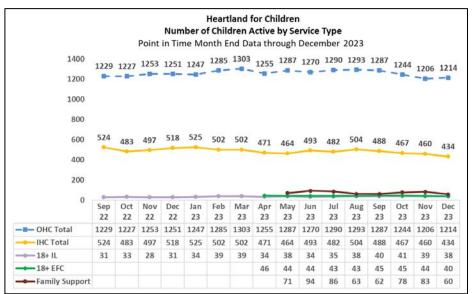


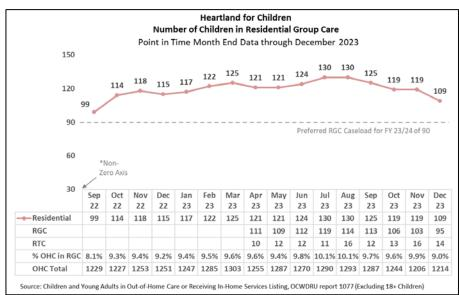


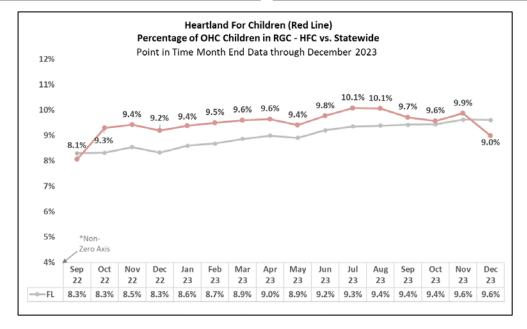


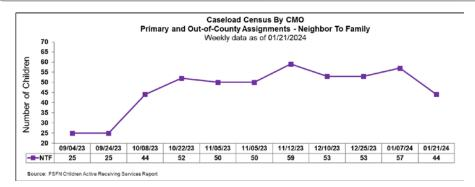




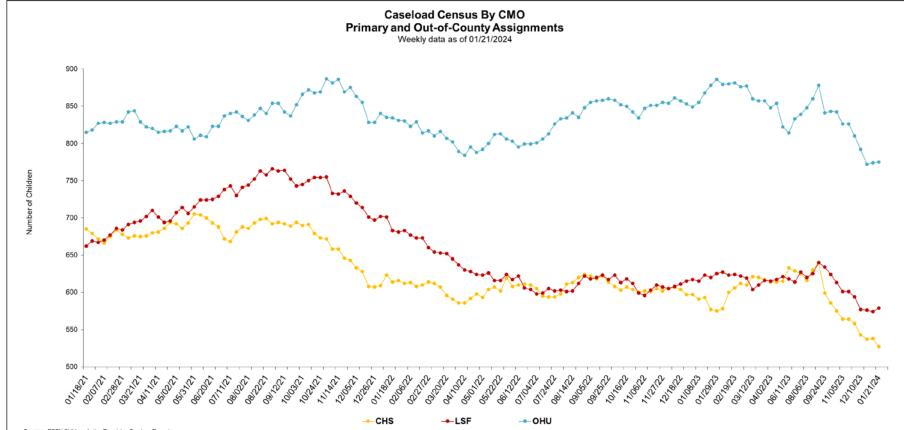








	Number of Children by CMO Last 6 Reporting Periods									
Agency	11/5/2023									
CHS	564	558	543	537	538	527				
LSF	601	594	577	576	574	579				
OHU Primary	579	564	560	551	555	557				
OHU/OCS	247	246	232	221	219	218				
OHU Total	826	810	792	772	774	775				
NTF	50	59	53	53	57	44				
HFC Total	2,042	2,022	1,966	1,939	1,944	1,926				



	Count of Case Managers Within a Caseload Range							
СМО	1-5 Children in Caseload	6-15 Children in Caseload	16-24 Children in Caseload	25-29 Children in Caseload	30+ Children in Caseload	Total Case Managers*	Avg # of Children per CM	
CHS	0	5	10	7	1	23	26.8	
LSF	2	7	19	3	0	31	22.0	
OHU	1	7	10	6	7	31	31.5	
# of CMs	3	19	39	16	8	85	26.7	

Percent of Case Managers That Are at or Under the National Caseload Standard of 15						
СМО	# Case Managers w/ Primary Caseload	# with Caseload at 15 or lower	Percent at 15 or lower			
CHS	23	5	21.7%			
LSF	31	9	29.0%			
OHU	31	8	25.8%			
HFC	85	22	25.9%			

Case Management Organization Turnover

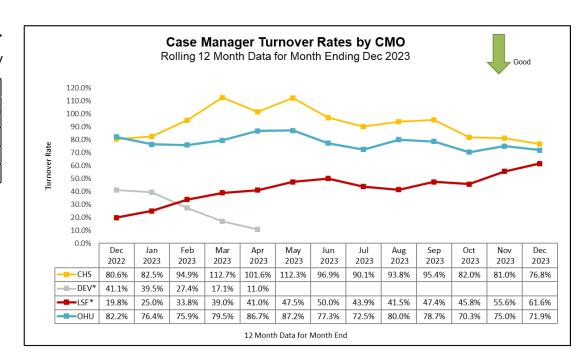
12 Month Case Manager Turnover Rates by Agency

Employee Turnover Rates By CMO 12 Month Data for Month Ended Dec 2023						
CMO	Case Manager	Case Manager Supervisor				
CHS	82.0%	55.6%				
LSF*	45.8%	24.0%				
OHU	70.3%	57.1%				

7/2/22 - Transition from Devereux to Lutheran Services Florida; the 12-months required for a "Rolling Year Total" has been split between agencies:

• **DEV**: Mar-22 to Jun-22 (4 months)

• LSF: Jul-22 to Feb-23 (8 months)



^{*} Data Excludes Unit Supervisors, FTC Facilitators & Resigned CMs Count



Ca	Caseload of 1 - 5 Children (-1)				
смо	Case Workers	#			
NTF	Conklin, Danielelle	4			
NTF	Tetreault, Taylor	3			
OHU	Ventura, Armando	2			
LSF	Forbes, Sabrina	1			
LSF	Collins, Sara	1			
NTF	Jones, Gwendolyn	1			

Ca	Caseload of 6 - 15 Children (-1)				
смо	Case Workers	#			
LSF	Blocker, Amanda	15			
CHS	Hook, Kathryn	15			
LSF	Lee, Tamar	15			
LSF	Louis, Rachelle	15			
CHS	Bunino, Giosue	14			
OHU	Nettles, Markisha	14			
LSF	Franklin, Yoshika	13			
OHU	Board, Brianna	13			
OHU	Howe, Danielle	12			
LSF	Ellis, Darren	12			
CHS	Dawes, Dominique	12			
NTF	Cruz, Ana	12			
LSF	Pena, Yulissa	11			
OHU	Shay, Ryan	11			
CHS	Bates, Brittany	10			
CHS	Whiting, Kari	10			
LSF	Stremy, Suzette	10			
OHU	Sausaman, Allison	9			
OHU	Dellinger, Michael	9			
OHU	Hadad, Nagjonna	8			
NTF	Mattison, Sharon	7			
NTF	Wolf, Lauren	7			

Cas	Caseload of 16 - 24 Children (+1)				
смо	Case Workers	#			
CHS	Kaina, Kelly	24			
CHS	Bain, Claire	24			
OHU	Dedrick, Dawn	24			
LSF	Evans, Mikayla	24			
OHU	Garcia, Anakeidie	24			
OHU	Mcgahee, Timika	24			
CHS	Sisk, Sarah	24			
LSF	Londono, Reina	23			
CHS	Bruce, Kortney	23			
CHS	Meola, Laura	23			
OHU	Thompson, Wyshana	23			
OHU	Brutus, Marie	23			
OHU	Southall, Akeva	23			
LSF	Willingham, Jadashia	21			
LSF	Mcnulty, Andriea	21			
OHU	Young, Vanessa	20			
LSF	Blackwood, Sandra	20			
OHU	Mullis, Felicia	20			
LSF	Brown, Desiree	20			
OHU	Cherident, Camy	20			
LSF	Hettmansperger, Katelin	20			
LSF	Morris, Alundrea	19			
LSF	Cruz, Veronica	19			
CHS	Rodgers, Aleah-Faith	19			
CHS	Harker, Aleah	19			
LSF	Escartin Vega, Kathia	18			
LSF	Lynch, Rodina	18			
LSF	Johnson, Tania	18			
LSF	Bickel, Sherry	18			
LSF	Ramnaugh, Shan	18			
LSF	Lott, Carla	18			
LSF	Brown, Ciara	17			
CHS	Lopez, Lena	16			
CHS	Sales, Nura	16			
LSF	Coleman, Tangela	16			
CHS	Sawyer, Jonathan	16			
LSF	Pierce, Pamela	16			
OHU	Valencia, Alejandro	16			
LSF	Williams, Careatha	16			

Caseload of 25 - 29 Children (+1)				
смо	Case Workers	#		
OHU	Johnson, Randi	29		
CHS	Fort, Angela	29		
CHS	Hiers, Katherine	28		
OHU	Pizarro, Frances	28		
CHS	Mcbride, Hannah	28		
OHU	Reyes, Jasmine	28		
LSF	Renfro, Andrew	28		
CHS	Pression, Alexa	27		
OHU	Kohn, Ludessa	27		
OHU	Bello, Bianca	26		
CHS	Beasley, Charlita	26		
CHS	White, Melinda	26		
LSF	Pamphile, Emmanuella	26		
CHS	Angulo, Kayla	26		
OHU	Price, Sydney	25		
LSF	Bon-Fiol, Nikol	25		

Caseload of 30+ Children (-1)					
СМО	Case Workers	#			
OHU*	Bailon, Margarita	52			
OHU*	Washington, Woodrica	46			
OHU*	Fuentes, Norma	46			
OHU*	Smith, Lorie	46			
OHU*	Villegas, Anna	42			
OHU*	Simmons, Shannon	33			
CHS	Mcphail, Allissa	31			
OHU	Cleveland, Tammy	30			

Unit Supervisors Carrying Cases				
смо	CMO Case Workers			
CHS	Cortes, Jennifer	5		
CHS	Luskey, Taylor	4		
LSF	O'Connor, Michelle	1		
OHU	Colon, Lisette	1		

Circuit 10 Children Active by Assignment Role for CMO TAYS, FTC and Adoption Workers

Data as of 01/21/24

Case Worker	Pri.	Sec.	OOC	Total	
Mills, Clyatt	10	0	0	10	
FTC - CHS	10	0	0	10	
Nieves, Carlos	17	11	0	28	
Humber, John	15	16	0	31	
TAYS - CHS	32	27	0	59	
Cortes, Jennifer	5	33	0	38	
Dawes, Dominique	12	8	0	20	
Whiting, Kari	10	7	0	17	
Adoption - CHS	27	48	0	75	
Peralta, Joshua	30	0	0	30	
Jones, Dane	0	35	0	35	
TAYS - LSF	30	35	0	65	
Collins, Sara	1	8	0	9	
Parrish, Elizabeth	0	25	0	25	
Hampton, Sharday	0	8	0	8	
Adoption - LSF	1	41	0	42	
Metelus, Getro	1	22	1	24	
Sandbrook, Mary	10	27	0	37	
Vazquez, Roger	7	38	2	47	
TAYS - OHU	18	87	3	108	
Howe, Danielle	12	1	0	13	
Nettles, Markisha	14	4	0	18	
Southall, Akeva	23	2	0	25	
Adoption - OHU	49	7	0	56	
TAYS Total	80	149	3	232	
Adoptions Total	77	96	0	173	
Pri = Primary - Sec. = Secondary - OOC = Out of County Data Source - FSFN Report - Children Active Receiving In-Home or Out of Home Services Daily Listing by District					

or Out-of-Home Services Daily Listing by District

Health Information in FSFN for Children in OHC as of 01/21/2024						
Agency	# of Children in OHC	% With a Medical Record in FSFN	% With Medical Service in last 12 Months	% With Dental Service in Last 7 months	% with Immunizations Up to Date	Overall Performance
CHS	382	100.0%	96.3%	88.4%	97.4%	94.1%
LSF	446	100.0%	97.5%	91.6%	97.8%	95.6%
OHU	397	99.7%	98.2%	90.1%	96.7%	95.0%
HFC	1225	99.9%	97.4%	90.1%	97.3%	94.9%
Source: FSF	N report 1009 "S	Source: "Healthca	re Service Information	for OHC"		

	Health Information in FSFN as of 01/21/2024							
Agency	# of Missing Medical Records	# of Medical Appointments Needing Update	# of Dental Appointments Needing Update	# of Immunization Needing Update				
CHS	0	14	29	10				
LSF	0	11	25	10				
OHU 1 7 25 13								
HFC								
Source: "He	althcare Service	Information for OHC	- Report 1009"	•				

Scorecard Measures 9 & 10 - Children Receiving Healthcare Services

SM 9 - Percent of children in out-of-home care who have received medical services in the last 12 months – Target = 95% SM 10 - Percent of children in out-of-home care who have received dental services in the last 7 months – Target = 95%

Scorecard Measure #9 Children Receiving Medical Services Within Last 12 Mths						
	Daily Snapshot	t as of 01/21/2024				
Agency	Agency Appointment Total Children Percent Medical					
Agency	within last 12 mths	out-of-home care	Services Received			
CHS	368	382	96.3%			
LSF	435	446	97.5%			
OHU 390 397 98.2 %						
HFC Total 1193 1225 97.4%						
Statewide	16,971	18,522	91.6%			

Source: FSFN report 1096 – Children in OHC Who Received Medical Services in the Last Twelve Months

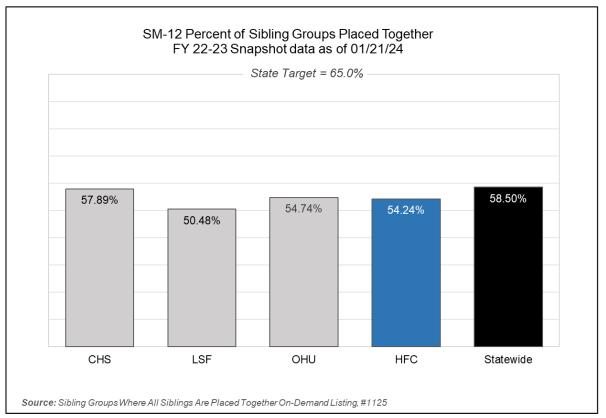
Scorecard Measure #10 Children Receiving Dental Services Within Last 7 Mths							
	Daily Snapshor	t as of 01/21/2024					
Agency	Appointment	Total Children	Percent Dental				
Agency	within last 7 mths	out-of-home care	Services Received				
CHS	222	251	88.4%				
LSF	273	298	91.6%				
OHU	227	252	90.1%				
HFC Total	722	801	90.14%				
Statewide	9,687	12,603	76.86%				
_	, , ,						

Source: FSFN report 1093 – Children in OHC Who Received Dental Services in the Last Seven Months

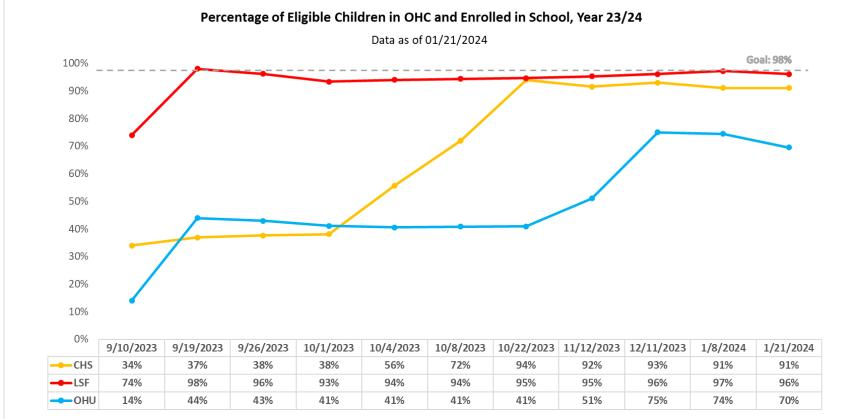
19

SM12 - Percent of Sibling Groups Placed Together FY 22-23 Snapshot data as of January 21, 2024						
Agency Number of Cases W/ Siblings Together Sibling Groups Percent of Siblings Placed Together						
CHS	55	95	57.89%			
LSF	53	105	50.48%			
OHU 52 95 54.74 %						
HFC 160 295 54.24%						
Statewide 2,597 4,439 58.50%						
Source: Siblin	Source: Sibling Groups Where All Siblings Are Placed Together On-Demand Listing, #1125					

Number of sibling groups to achieve SM12 target – 28 Sibling Groups



School Enrollment Updated in FSFN for School Year 23/24						
СМО	Updated School Record	Eligible Children in OHC	Percent Updated			
CHS	224	246	91%			
LSF	246	256	96%			
OHU	169	243	70%			
Total	639	746	86%			

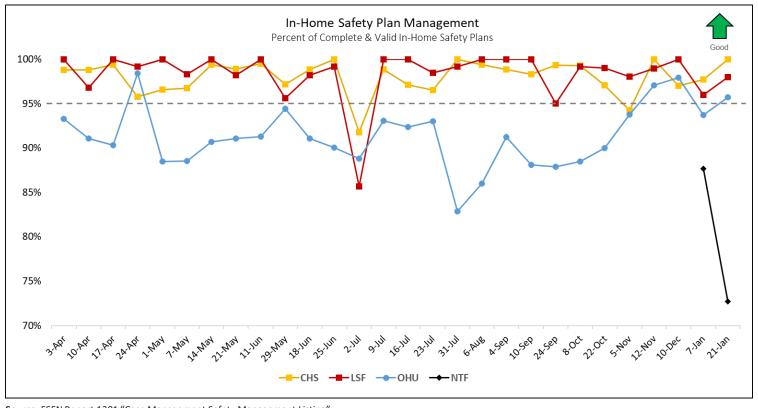


Enrolled - Children in OHC who have been enrolled in schooling after 8/1/2023

*Source Report: FSFN - School Enrollment Listing for Eligible Children and Young Adults in Out-of-Home Care - Report #1217

In-Home Safety Plan Management Percent of Completed In-Home Safety Plans under 180 Effective Days						
1 610	ent or <u>completed</u>	Data as of 01/21/20		<u>c</u> 54,3		
Agangu	No -or- Expired Complete & Valid Total Required Percentage					
Agency	Safety Plans	Safety Plans	Safety Plans	Complete		
CHS	0	113	113	100.0%		
LSF	2	97	99	98.0%		
ОНИ	4	89	93	95.7%		
NTF	12	32	44	72.7%		
HFC Total* 18 331 349 94.84%						

Source Report: Case Management Safety Management Listing - OCWDRU Report #1301 Target of 95%



Cases with a Pending or No UHS – 45+ Days Past Due; Data-as-of: 01/21/2023

Relative / Non-Relative Unified Home Study Approval Status 45 Days since Case Transfer - Past Due						
Agency	# of UHS	Status - Pending	Status - No UHS			
CHS	5	2	3			
LSF	7	2	5			
OHU	6	1	5			
Total	18	5	13			

Child Placement Agreement Errors

Criteria: Children with a CPA Effective Date.

Active CPA's with errors and non-active CPA's needing closure.

	Child Placement Agreement Errors Data as of 01/21/2024							
			7	The 27 active CPA	's with errors con	tain the 40 to	tal errors.	
Agency	Total CPA's Needing Correction	Non-Active CPA's Needing Closure	Total Active CPA's not Completed	New CPA Needed	Need to Upload Signed Agreement	Need Supervisor Approval	No Provider Listed	Total Errors
CHS	15	1	14	6	9	1	4	20
LSF	14	3	11	4	6	5	1	16
OHU	3	1	2		2	1	1	4
Total	32	5	27	10	17	7	6	40
Source: FSFN -	Child Placemen	nt Agreement Status	for Children in Out-c	of-Home Care On-Den	nand Listing - OCWDR	U Report #1256		

Percent of Children with an Active Completed CPA Data as of 01/21/2024

Agency	Total Active CPA's	CPA's Fully Completed	% of Completed CPA's
CHS	32	18	56%
LSF	30	19	63%
ОНИ	6	4	67%
Total	68	41	60%

Source: FSFN - Child Placement Agreement Status - OCWDRU Report #1256 Criteria: Children with an CPA Effective Date.



Community Based Care Lead Agency Map

02

Escambia Santa	Okaloosa		Holmes circum
Rosa	01	Walton	Washington
-			The state of the s

	LEGEND					
Circ	uit	Region	Counties	Lead Agency		
	1		Escambia, Okaloosa, Santa Rosa, Walton	Families First Network		
	2	North West	Franklin, Gadsden, Jefferson, Leon, Liberty, Wakulla	Northwest Florida Health Network		
	14		Bay, Calhoun, Gulf, Holmes, Jackson, Washington	Northwest Florida Health Network		
	3		Columbia, Dixie, Hamilton, Lafayette, Madison, Suwannee, Taylor	Partnership for Strong Families		
	4		Clay	Kids First of Florida, Inc.		
	4	North	Duval, Nassau	Family Support Services of North Florida, Inc.		
	7	East	St. Johns	St. Johns County Board of Commissioners		
	7		Flagler, Putnam, Volusia	Community Partnership for Children, Inc.		
	8		Alachua, Baker, Bradford, Gilchrist, Levy, Union	Partnership for Strong Families		
	5		Citrus, Hernando, Lake, Marion, Sumter	Kids Central, Inc.		
	9		Orange, Osceola	Embrace Families		
	10	Central	Hardee, Highlands, Polk	Heartland For Children		
	18		Seminole	Embrace Families		
	18		Brevard	Brevard Family Partnerships		
	6		Pasco, Pinellas	Family Support Services of SunCoast		
	12	Sun	DeSoto, Manatee, Sarasota	Safe Children Coalition		
	13	Coast	Hillsborough	Children's Network of Hillsborough		
	20		Charlotte, Collier, Glades, Hendry, Lee	Children's Network of Southwest Florida		
	15		Palm Beach	ChildNet, Inc.		
	17	South East	Broward	ChildNet, Inc.		
	19		Indian River, Martin, Okeechobee, St. Lucie	Communities Connected for Kids		
	11	Southern	Miami-Dade	Citrus Family Care Network		
	16	Southern	Monroe	Citrus Family Care Network		
	10		Widilide	citrus ranning care rectwork		





Resource News Flash January 2024

AWARENESS FOR NOVEMBER

- Happy New Year!
- Human Trafficking Prevention
- Martin Luther King Jr. Day 1/15

HEALTH RESOURCES

For more COVID information specific to Florida, go to floridahealthcovid19.gov

Call Center is available 24/7 (866) 779-6121 or email COVID-19@flhealth.gov.

For more vaccine information go to https://floridahealthcovid19.gov/covid-19vaccines-in-florida/

SAFETY RESOURCES

Internet Safety and Tips

- Information, Advice and Support to Keep Children Safe Online (internetmatters.org)
- NetSmartz Home (missingkids.org)

Safe Sleep

https://www.ounce.org/safe_sleep.html

Swim Safety Tips

- Pool Party Water Safety Tips: https://bit.ly/41UoFcY
- Water Safety Tips: <u>https://www.ounce.org/water_safety.ht</u>
 ml

Hot Car Safety Tips

https://www.nhtsa.gov/campaign/heat-stroke

COMMUNITY RESOURCES

Free Books for Children 0-5

https://uwcf.org/dolly-partonsimagination-library/

United Way's 211

Call 211 or visit 211.org
Getting free confidential help for needs
such as food, housing, employment,
utilities, mental health and much more is
just a text, call, or click away.

ECHO Ministries

Help provide tangible needs to children in foster, adoptive, relative and non-relative care.

To Donate: ECHO Distribution Center every Wednesday from 9AM-12PM at 3625 Century Blvd Unit 1A, Lakeland, FL. https://www.echoministriesflorida.net/

Find Help (Previously Aunt Bertha)

https://www.findhelp.org/

Find local resources for food, health, housing, employment programs & other community resources in seconds.

HOPE FLORIDA A PATHWAY TO PROSPERITY Call 850-300-HOPE

mvflfamilies.com/services/hope-florida

Services offered by Hope Navigators:

- Identifying goals and barriers
- Referrals to local, community-based partners
- One-on-one support to develop a plan to achieve economic-self sufficiency

Autism/ASD Support Group

Last Friday of each month 10AM-11:30AM
At Bonnet Springs Park in Lakeland
Childcare will be provided.
Please call (813) 455-2846 or
email Efigueroa2@usf.edu to register.

Circuit 10 Children's Mental & Behavioral Health Resources

https://sites.google.com/view/floridac10 mhbhresources/home

On this site you will find:

- o Heartland for Children's Parent Portal
- o MyFloridaMyFamily Community Services
- Florida Mobile Response Team- 24/7 Crisis Assistance
- o Florida Statewide Medicaid Managed Care
- Florida Association of Christian Child Caring Agencies
- Florida Network Short-term Residential Programs
- Center for Autism Related Disabilities (CARD)
- o National Alliance on Mental Illness
- Post Adoption Support
- Zebra Coalition
- Central FL Behavioral Health Network
- Hope Florida A Pathway to Prosperity

Food Distribution Schedule

Polk, Highlands and Hardee Counties Food Distribution Sites

uwcf.org/initiatives/endhunger/schedule/

Healthy Families Florida

Family support and coaching program that helps parents provide the safe and stable environments children need for healthy growth and development.

healthyfamiliesfla.org/programs map.html

Domestic Violence Services

Peace River Center's Domestic Violence
Program provides free, confidential services for
individuals affected by domestic violence,
sexual assault and human trafficking crimes,
their family members and friends in Polk,
Hardee and Highlands counties.

24-Hour Domestic Violence Crisis Lines Hardee/Highlands 863.386.1167 Polk 863.413.2700

Victim Services Office Line 863.413.2708
Victim Services – Polk County1860 South
Crystal Lake Drive, Lakeland, FL 33801
Victim Services – Hardee/Highlands
Counties

1570 Lakeview Drive, Sebring, FL 33870

HFC EVENTS

Foster Care Info Night

Tuesday, February 6th at 6:30PM 1239 E Main St. Bartow, FL 33830 (2nd Floor) Register: 863-519-8900 x 289

HFC's "Let's Talk About it" Podcast

where we provide education and resources for family matters in Polk, Highlands and Hardee Counties Apple Podcasts / Anchor / Spotify / YouTube



Resource News Flash | January 2024

POLK COUNTY

Free Trainings for Parents & Teachers

Early Learning Coalition of Polk County is hosting classes in multiple locations providing tools and resources and food. Space is limited.

Register here: https://bit.ly/3AJqNz3

Peer Recovery Center

Center for Behavioral Health Annex 1501 1st Street South, Winter Haven, FL 33880 Hours: Monday – Friday from 9AM-3PM The center is a place for adults with a mental health diagnosis to receive education, support, resources and socialization.

Contact: (863) 293-1121 x 205789 for more info

Florida Children Museum

400 Bonnet Springs Blvd. Lakeland, FL 33815 Contact: (863) 687-3869 https://explorefcm.org

Carol Jenkin Barnett United Way Resource Center

Offers weekly classes for children from infants through age 5 where parents and children will learn and socialize as they participate in fun, stimulating, developmental activities. These classes are FREE and a great opportunity to meet other moms and caregivers.

- Breast Feeding Support Group
- Autism/ASD Support Group
- Child Development Classes
- Free Tax Prep
- Healthcare Navigator
- Free Child Development Screenings (1st Wednesday and 3rd Monday each month)
- Infant Massage Classes

Location: 400 Bonnet Springs Blvd. Lakeland, FL 33815 https://uwcf.org/resourcecenter/

HIGHLANDS COUNTY

Swimming Lessons at YMCA

http://www.highlandsymca.org/aquatics.htm

Champion for Children

Provides child abuse and neglect prevention programs and early-intervention services to children and families in Highlands County.

Contact for more info about the documentary RESILIENCE: The Biology of Stress and the Science of Hope which talks about the connection between trauma and health.

Office: (863) 382-2905

https://www.championforchildren.org/

Children's Museum of the Highlands

Hands on Learning for Ages 1-12 Cost: \$8/per person (ages 1+) for all day play. 219 N Ridgewood Dr. Sebring, Florida (863) 451-5385 (contact museum for updated hours)

Preservers of Life

Highlands County Community Nursing Organization This organization provides prevention healthcare and helps businesses and individuals integrate holistic health and wellness practices.

Kasey Pacheco, Community Nurse Collaborator Kasey@preserversoflife.com | (863) 420-5255

FREE GED Prep & ESOL Classes

South Florida State College is offering free classes for adults in Highlands and Hardee Counties to improve adult literacy.

Contact: Sari Crews

863-784-7473 | <u>sari.crews@southflorida.edu</u> https://www.southflorida.edu/future-students/generaleducational-development-program-ged

HARDEE COUNTY

Hardee County Swimming Resources

<u>Swim Lessons</u> | Florida Department of Health in Hardee (floridahealth.gov)

Hardee Help Center

A Christ-centered community service organization bringing hope & healing to Hardee County families in difficult seasons of life.

713 E Bay Street Wauchula, FL 33873

Contact: info@hardeehelpcenter.com | 863-773-0034

Visit Hardee

Website for upcoming events, community updates and resources: https://www.visithardee.com/events

FREE GED Prep & ESOL Classes

South Florida State College is offering free classes for adults in Highlands and Hardee Counties to improve adult literacy.

Contact: Sari Crews

863-784-7473 | <u>sari.crews@southflorida.edu</u> https://www.southflorida.edu/future-students/generaleducational-development-program-ged



For additional resources and county events, check out our most recent Parent's Corner Newsletter.