Performance & Progress Report

Data for week ended Sunday, September 3, 2023



Mission

Improving safety, permanency and well-being for all children in Polk, Highlands, and Hardee Counties

Vision

To eliminate child abuse and neglect in Polk, Highlands, and Hardee Counties









Community Based Care Lead Agency Scorecard

FY 22-23 Year End Performance

CBC Lead Agency Scorecard Performance Table		_	afety				nanency			Well-B		
Measures	1. Rate of Abuse per 100,000 days while in foster care.		not neglected or	supervision who are seen every 30 days.	foster care to a	permanency in 12 months for children	not re-enter foster care within 12	placement moves per 1,000 days in foster		10. Children in out- of-home care who received dental services within the last 7 months.	foster care at age 18 that have completed	with all of their siblings who are in out of home care.
Standard	8.5	95.0%	95.0%	99.5%	40.5%	43.6%	91.7%	4.12	95.0%	95.0%	80.0%	65.0%
Reporting Period	04/01/22 to 03/31/23	04/01/22 to 03/31/23	10/01/21 to 09/30/22	07/01/22 to 06/30/23	07/01/21 to 06/30/22	7/1/22	07/01/20 to 06/30/21	07/01/22 to 06/30/23	6/30/23	6/30/23	07/01/22 to 06/30/23	6/30/23
Brevard Family Partnership	p 8.24	94.93%	95.63%	99.78%	28.95%	48.98%	91.81%	4.93	95.99%	91.20%	95.99%	59.57%
ChildNet-Broward	d 6.08	95.73%	95.55%	99.70%	32.61%	56.33%	83.26%	4.18	96.53%	90.67%	96.53%	65.31%
ChildNet-Palm Beach	h 7.88	96.89%	97.84%	99.67%	35.34%	61.06%	96.69%	4.06	96.32%	91.55%	96.32%	61.05%
Childrens Network of SW Florida	a 4.66	96.32%	96.39%	99.92%	34.51%	60.50%	91.36%	6.45	97.09%	96.71%	97.09%	56.46%
Childrens Network-Hillsborough	h 7.16	95.98%	95.61%	98.12%	28.48%	31.20%	91.80%	8.81	82.92%	60.97%	82.92%	57.22%
Citrus Health Network	k 3.93	96.54%	98.33%	99.60%	22.85%	42.92%	88.98%	3.46	98.02%	96.27%	98.02%	57.04%
Communities Connected for Kids	s 9.04	93.25%	95.67%	99.90%	38.89%	71.03%	89.66%	4.07	96.99%	95.73%	96.99%	70.73%
Community Partnership for Children	7.17	96.11%	97.18%	99.70%	25.75%	56.66%	90.44%	4.03	88.02%	69.72%	88.02%	66.10%
Embrace Families	s 8.07	94.84%	98.19%	98.51%	24.51%	43.49%	92.19%	7.11	82.28%	65.13%	82.28%	56.16%
Family Integrity Program	n 0.00	95.36%	97.69%	99.73%	29.41%	80.95%	72.97%	4.67	98.31%	97.73%	98.31%	58.33%
Family Support Services of North Fla	a 5.75	95.43%	97.22%	99.64%	27.46%	57.84%	89.06%	4.97	94.82%	84.27%	94.82%	51.75%
FSS Suncoast	t 6.72	95.88%	95.88%	98.30%	26.47%	38.51%	88.83%	7.20	78.88%	43.33%	78.88%	58.56%
Heartland for Children	6.52	94.60%	98.18%	99.82%	28.82%	42.60%	92.27%	4.16	97.63%	94.00%	97.63%	56.15%
Kids Central, Inc.	2.57	95.48%	97.32%	97.93%	28.49%	33.85%	88.74%	7.13	76.18%	61.60%	76.18%	63.99%
Kids First of Florida, Inc.	4.73	99.61%	96.08%	99.85%	30.77%	37.65%	87.76%	5.48	97.96%	86.43%	97.96%	56.52%
NWF Health Network - East	t 6.13	97.52%	97.28%	99.59%	31.97%	63.81%	96.09%	5.93	96.88%	88.51%	96.88%	56.19%
NWF Health Network - West	t 10.23	94.49%	96.78%	99.69%	25.49%	45.01%	94.81%	7.29	90.36%	79.48%	90.36%	59.15%
Partnership for Strong Families	s 8.46	97.43%	96.73%	99.66%	25.19%	40.70%	94.55%	7.72	68.82%	46.23%	68.82%	53.00%
Safe Children Coalition	n 5.67	97.21%	95.64%	99.34%	33.67%	53.59%	92.11%	4.76	96.57%	90.04%	96.57%	62.98%
Statewide	e 6.57	95.88%	96.76%	98.87%	29.15%	46.17%	90.80%	5.85	88.30%	74.96%	88.30%	58.89%
Red Zone	8.85	92.9%	92.9%	98.9%	36.3%	39.2%	90.8%	4.54	89.9%	89.9%	69.9%	60.0%

Scorecard Measure 4 – Children Seen Every Thirty Days

SM04 - Percent of children under supervision who are required to be seen every 30 days - Target = 99.5%

Current Month

Scorecard Measure #4 - Children Under Supervision Who Are Seen Every Thirty Days										
August 2023 as of 09/04/23 Report Date Range: 08/01/23 to 08/31/23										
Agency # of Children Not % of Children seen in 30 days seen timely										
CHS	8	99.75% \chi								
LSF	0	100.00% \chi								
OHU	10	99.77% \chi								
HFC	99.83% \chi									
Statewide		99.15%								

Source Monthly: "Children Under Supervision Who Are Seen Every Thirty Days - Report #1144"

Target of 99.5%

Prior Month End

Scorecard Measure #4 - Children Under Supervision Who Are Seen Every Thirty Days

July 2023 as of 08/09/23 Report Date Range: 07/01/23 to 07/31/23

Agency	# of Children <u>Not</u> seen in 30 days	% of Children seen timely
CHS	14	99.82%
LSF	3	99.95% 🌟
OHU	13	99.74% 🗡
HFC	30	99.83%
Statewide		97.08%

Source Monthly: "Children Under Supervision Who Are Seen Every Thirty Days - Report #1144" 07/01/23 - 07/31/23

Target of 99.5%

Monthly Birth Parent Contacts

Target = 70% Mothers and 50% Fathers - seen monthly

Current Month

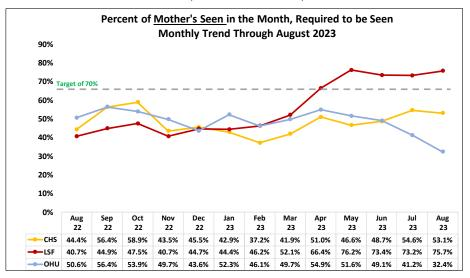
	Birth Parent Contact Completed August 2023 as of 09/04/23 (Point in Time)											
AGENCY	# Moms Required	# Moms Completed	Mom % Completed	# Dads # Dads Required Completed		Dad % Completed						
CHS	211	112	53.1%	134	51	38.1%						
LSF	226	171	75.7%	172	106	61.6%						
OHU	136	44	32.4%	99	35	35.4%						
TOTAL	573	327	57.1%	405	192	47.4%						

Criteria: Childen in Out-of-Home Care w/goal of reunification

Source: Daily Ad Hoc Birth Parent Contact FSFN

Mother Contact

Green: 70% or above, Yellow: 69% - 60%, Red: 59% or less



CMO Referrals for Fatherhood Engagement
Referrals to Neighbor to Families
Data as of September 04, 2023

FAMILY

An accredited, evidence-based program											
Month of Referral	CHS	LSF	ОНИ	Grand Total							
May		3	8	10							
Jun		1	2	3							
Jul	9	1	3	12							
Aug	10	3		9							
Grand Total	19	8	13	34							

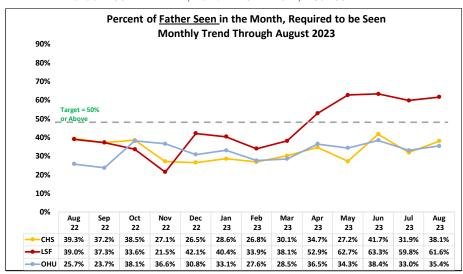
*Partial Month

Source:

Neighbor to Families Manual Fatherhood Tracking Sheet

Father Contact

Green: 50% or above, Yellow: 49% - 40%, Red: 39% or less



Case Transfer Staffing Data

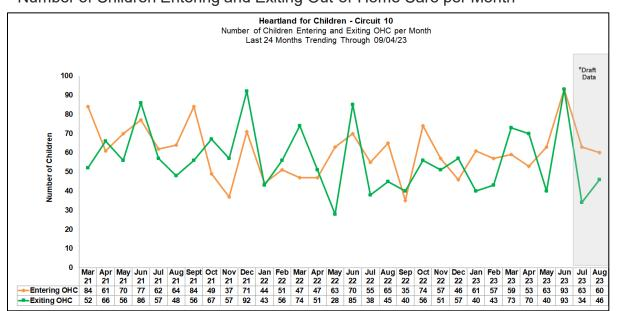
Case Transfer Data For Fiscal Year 2023/24 - Data as of 09/04/23

	JUL	AUG	23-24 Totals	22-23 Totals	21-22 Totals	20-21 Totals	19-20 Totals	18-19 Totals	17-18 Totals	16-17 Totals	15-16 Totals	14-15 Totals	13/14 Totals	12/13 Totals	11/12 Totals	10/11 Totals	09/10 Totals
	Number of Children																
CHS	24	33	57	347	358	426	414	460	349	416	391	259	304	274	352	480	341
LSF	22	32	54	401	355	443	439	482	349	442	403	251	303	274	360	489	344
NTF	0	0	0	0	0	0	0	0	0	0	0	0	0	0	0	0	0
OHU Polk	10	4	14	141	147	162	177	196	253	426	388	253	312	285	351	488	349
One Hope	34	52	86	439	503	550	518	548	527	586	358	460	380	387	390	301	194
Total	90	121	211	1,328	1,363	1,581	1,548	1,686	1,478	1,870	1,540	1,223	1,299	1,220	1,453	1,758	1,228
Out of Home Care																	
CHS	11	30	41	229	200	220	240	262	226	253	230	176	153	143	175	217	164
LSF	13	23	36	237	188	267	253	291	218	259	218	165	177	154	191	216	165
OHU Polk	3	1	4	98	103	75	91	116	164	265	235	175	125	136	209	218	168
One Hope	16	18	34	102	113	150	106	125	133	136	71	130	48	68	99	110	64
Total	43	72	115	666	604	712	690	794	741	913	754	646	503	501	674	761	561
	IN - HOME JUDICIAL																
CHS	3	0	3	10	4	17	38	48	35	27	30	41	68	89	97	116	72
LSF	2	1	3	10	16	23	40	37	27	24	37	23	52	72	111	110	89
OHU Polk	0	0	0	0	2	10	40	20	20	29	11	12	63	90	92	119	81
One Hope	0	4	4	6	6	4	8	11	24	22	8	19	13	16	29	32	59
Total	5	5	10	27	28	54	126	116	106	102	86	95	196	267	329	377	301

		JUL	AUG	23-24 Totals	22-23 Totals				18-19 Totals	17-18 Totals	16-17 Totals	15-16 Totals	14-15 Totals	13/14 Totals	12/13 Totals	11/12 Totals	10/11 Totals	09/10 Totals
П	NON-JUDICIAL IN HOME SERVICES																	
П	CHS	10	2	12	85	116	136	90	110	48	102	83	13	35	2	14	51	1
П	LSF	6	8	14	98	95	97	112	93	66	119	82	16	34	3	9	50	1
П	NTF	0	0	0	0	0	0	0	0	0	0	0	0	0	0	0	0	0
П	OHU Polk	5	2	7	25	31	65	31	52	44	113	89	44	73	13	10	46	0
П	One Hope	0	0	0	53	35	45	32	41	49	67	52	23	17	0	14	31	0
П	Total	21	12	33	261	277	343	265	296	207	401	306	96	159	18	47	178	2
П	OCS / ICPC Courtesy Supervision																	
П	CHS	0	0	0	0	0	0	0	0	2	1	28	0	2	0	4	44	41
П	LSF	0	0	0	0	0	2	0	0	0	2	40	1	1	0	2	43	46
П	OHU Polk	0	0	0	0	0	0	0	0	0	1	29	0	0	1	1	44	47
П	One Hope	16	30	46	270	338	351	360	363	313	355	217	277	291	286	237	110	38
П	Total	16	30	46	270	338	353	360	363	315	359	314	278	294	287	244	241	172
П	Reinstatement of Protective Services Supervison (Notice of Hearings)																	
П	CHS	0	0	0	17	17	26	8	12	17	17	7	9	19	26	32	35	43
ı	LSF	0	0	0	35	46	36	10	41	18	20	16	17	29	24	13	48	34
ı	OHU Polk	0	0	0	1	2	7	8	2	10	13	9	14	30	15	16	31	39
ı	One Hope	0	0	0	4	0	0	0	7	2	4	9	10	6	8	8	14	22
П	Total	0	0	0	57	65	69	26	62	47	54	41	50	84	73	69	128	138

Children Entering & Exiting Care

Number of Children Entering and Exiting Out-of-Home Care per Month



Source: Children Entering and Exiting Foster Care On-Demand Listing - OCWDRU Report #1182,

Report-as-of: 09/04/23

- Excluding aged 18+ and IL initial placements



Children Re-Entering Out-of-Home Care

Number of Children in a Recent Removal Episode Who Have Had a Prior Reunification or Permanent Guardianship



No new re-entry into OHC entered into FSFN in the last 2 weeks

Source: FSFN Data Warehouse Ad Hoc Report,

Scorecard Measures 7 – Children Who Do Not Re-Enter into OHC after Achieving Permanency

SM07 - Percent of children exiting care to a permanent home within 12 months of entering care - Target = 91.7% or Greater

FY 23/24
Contract
Measure

for	FY 23/24 as of 09/04/23 Children Who Do <u>Not</u> Re-Enter Care within 12 Months for Children Achieving Permanency July 2021 - June 2022										
Agency	Maintained	Total Children	Percentage								
3,111	No Removal Episode	Permanency w/in 1 year	Permanency Maintained								
CHS	53	62	85.5%								
LSF	36	37	97.3%								
OHU	92	93	98.9% 🦫								
HFC Total	181	192	94.27% 🦫								
Statewide	2,840	3,073	92.42% 🌟								

Source: Children Who Do Not Re-Enter Foster Care within Twelve (12) Months of Moving to a Permanent Home On-Demand Listing - OCWDRU Report #1100



FY 2023-2024 Exiting Out-of-Home Care Initiative

Circuit 10 - Fiscal Year 23/24 Exit from OHC Initiative									
Data as of 9/04/2023									
10 Full Months Left in FY									
СМО	FY Initiative	Monthly Initiative as of Jul 1, 23	Monthly Initiative as of Sep 1, 23	Jul 23	Aug 23				
CHS	252	21	23	4	17				
LSF	276	23	25	12	12				
OHU	IU 228 19 19 18 17								
HEC	744	63	68	3/1	46				

Source data: FSFN Report - Children Entering and Exiting Foster Care On-Demand Listing - OCWDRU Report #1182, Excluding EFC

Scorecard Measures 5 - Children Achieving Permanency within 12 Months (Fiscal Year 23/24)

Target = 40.5%

Percentage to reach Yellow = 36.5%

Measure FY 23/24

Scoreca Cl for Childre	Percent Timely FY 22/23				
Agency	Permanency within 12 mths	Total Children Entered OHC	Percent Timely Reunification	(last FY)	% Change Since 8/20
CHS	37	254	14.6%	27.8%	1.3%
LSF	31	248	12.5%	18.8%	4.4%
OHU	40	232	17.2%	38.5%	1.2%
HFC Total	108	734	14.71%	28.82%	2.3%
Statewide	1,520	10,166	14.95%	29.15%	2.2%

By Unit

For Children Ent	ering OHC July 2022 - June 2023							
Data as of :	9/4/2023							
Agency / Unit	Permanency within 12 mths	Total Children Entered OHC	Percent Timely Reunification					
CHS	37	254	14.6%					
141832-CHSFL	0	7	0.0%					
141834-CHSFL	4	4	100.0%					
141846-CHSFL	18	103	17.5%					
141839-CHSFL	7	60	11.7%					
141835-CHSFL	0	11	0.0%					
141852-CHSFL	7	68	10.3%					
14-HFC-CHS ADMIN UNIT	1	1	100.0%					
LSF	31	248	12.5%					
141828-LSF	0	13	0.0%					
141827-LSF	14	41	34.1%					
141836-LSF	0	31	0.0%					
141845-LSF	4	31	12.9%					
141848-LSF	1	29	3.4%					
141849-LSF	4	43	9.3%					
141850-LSF	0	21	0.0%					
141929-LSF	8	38	21.1%					
14-HFC-LSF ADMIN UNIT	0	1	0.0%					
OHU	40	232	17.2%					
142853-OHU-HARDEE	2	56	3.6%					
142854-OHU-HIGHLANDS	3	3	100.0%					
142855-OHU-HIGHLANDS	9	44	20.5%					
140121-OHU-HIGHLANDS	0	6	0.0%					
142858 OHU-POLK	10	29	34.5%					
142852-OHU-POLK	2	25	8.0%					
142856-OHU-POLK	14	69	20.3%					
HFC Total	108	734	14.71%					
Statewide	1,520	10,166	14.95%					

Children Achieving Permanency within 0-12 Mths

Source: Children Exiting Out-of-Home Care to a Permanent Home within Twelve Months of Entering Care

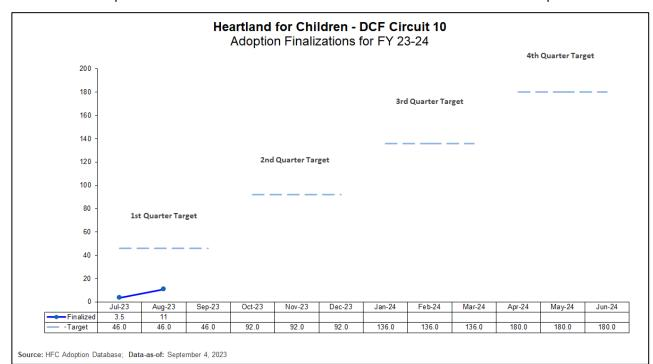
On-Demand Listing - Report #1119

Reporting Period: July 1, 2022, to June 30, 2023

Data as of: September 4, 2023

Adoption Finalizations

Percent of Adoptions Finalized with 24 Months of Removal & Percent of Adoption Goal Met



Updated Target: 155

Upcoming Finalization Dates

- September 13 & 20, 2023
- October 11 & 18, 2023
- November 8 & 29, 2023

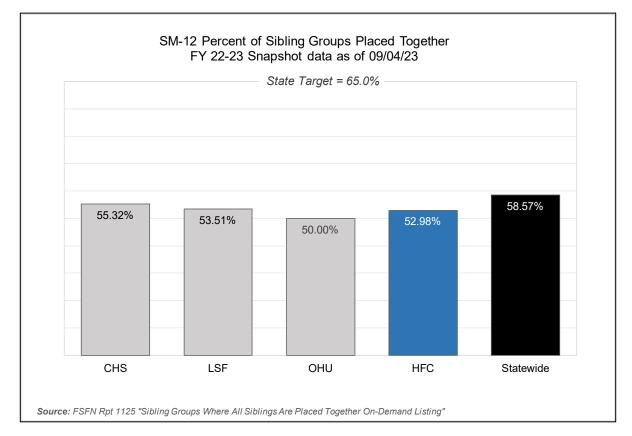
FY	Adoption Finalizations FY 23-24 - 1st Quarter as of 09/04/23				
СМО	Finalized Quarter Quarter Adoptions Target Target Met				
CHS	3.5	13	26.9%		
LSF	5	18	27.8%		
OHU	2.5	15	16.7%		
Total	11	46	23.9%		

Scorecard Measure 12 – Separated Siblings

SM12 - Percentage of sibling groups in out-of-home care where all siblings are placed together — **Target = 65.0**%

SM12 - Percent of Sibling Groups Placed Together FY 22-23 Snapshot data as of September 04, 2023				
Agency	Number of Cases w/ Siblings Together	Total Cases Sibling Groups	Percent of Siblings Placed Together	
CHS	52	94	55.32%	
LSF	61	114	53.51%	
OHU	47	94	50.00%	
HFC	160	302	52.98%	
Statewide	2,793	4,769	58.57%	

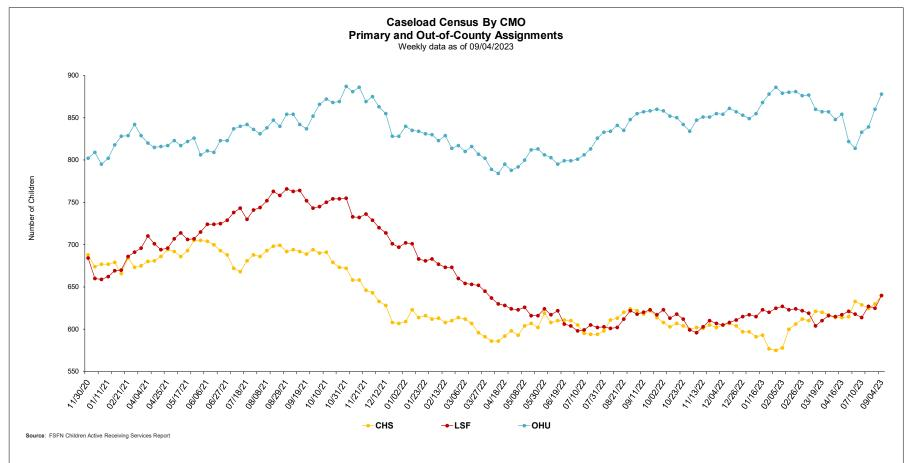
Number of sibling groups to achieve SM12 target – 28 Sibling Groups



Caseload Census Information

CBC Services Weekly Caseloads By CMO

Number of Children by CMO Last 6 Reporting Periods								
Agency	6/11/2023	6/11/2023 7/9/2023 7/23/2023 8/6/2023 8/20/2023 9/4/202						
CHS	633	629	625	616	630	640		
LSF	618	614	627	620	625	640		
OHU Primary	OHU Primary 616							
OHU/OCS					244	255		
OHU Total	814	833	839	848	860	878		
HFC Total	2,058	2,065	2,076	2,091	2,084	2,158		



Caseload Census Information

Case Manager Caseload Breakdown by Agency - Data as of 09/04/23

	Count of Case Managers Within a Caseload Range						
СМО	1-5 Children in Caseload	6-15 Children in Caseload	16-24 Children in Caseload	25-29 Children in Caseload	30+ Children in Caseload	Total Case Managers*	Avg # of Children per CM
CHS	2	8	1	1	11	23	25.5
LSF	2	5	21	2	1	31	19.2
OHU	6	4	7	8	9	34	23.6
# of CMs	10	17	29	11	21	88	22.6

Percent of Case Managers That Are at or Under the National Caseload Standard of 15				
СМО	CMO # Case # with Caseload Percent at 15 or lower or lower			
CHS	23	10	43.5%	
LSF	31	7	22.6%	
OHU	34	10	29.4%	
HFC	88	27	30.7%	

Case Management Organization Turnover

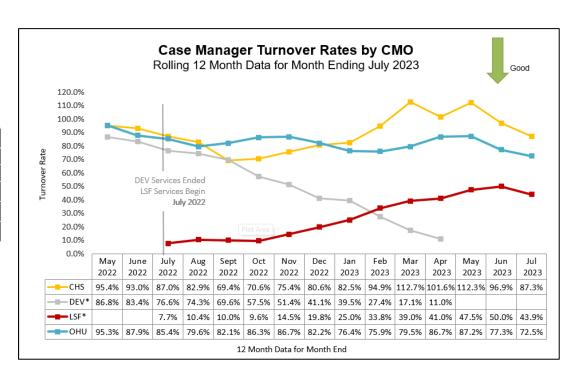
12 Month Case Manager Turnover Rates by Agency

Employee Turnover Rates By CMO				
1	2 Month Data for Mon	nth Ended July 2023		
CMO	Case Manager Case Manager Supervisor			
CHS	87.3%	66.7%		
LSF*	43.9%	32.0%		
OHU	72.5%	36.4%		

7/2/22 - Transition from Devereux to Lutheran Services Florida; the 12-months required for a "Rolling Year Total" has been split between agencies:

DEV: Mar-22 to Jun-22 (4 months)

• LSF: Jul-22 to Feb-23 (8 months)



^{*} Data Excludes Unit Supervisors, FTC Facilitators & Resigned CMs Count

Caseload Census by Case Manager and Organization

Data as of 09/04/23

Caseload of 1 - 5 Children (-1)			
СМО	Case Workers	#	
CHS	Barrow, Steffanie	5	
OHU	Villa, Ana	5	
OHU	Shay, Ryan	5	
LSF	Blocker, Amanda	4	
OHU	Smaller-Savitch, Denise	4	
CHS	Blackwood, Sandra	4	
LSF	Wall, Tasha	2	
OHU	Franklin, Yoshika	2	
OHU	Forbes, Sabrina	1	
OHU	Collins, Sara	1	
LSF	Mendez, Natalie	1	

Caseload of 6 - 15 Children (+4)			
СМО	Case Workers	#	
CHS	Beasley, Charlita	15	
LSF	Davis, Katelyn	15	
CHS	Vegter, Hope	15	
OHU	Board, Brianna	15	
LSF	Brown, Desiree	15	
CHS	Bruce, Kortney	14	
OHU	Nettles, Markisha	14	
LSF	Owens, Guillermina	12	
LSF	Williams, Careatha	11	
CHS	Oneall, Tracy	11	
LSF	Lee, Tamar	11	
CHS	Meola, Laura	10	
CHS	Whiting, Kari	10	
OHU	Price, Sydney	9	
CHS	Cruz, Melissa	8	
OHU	Caban, Keila	7	
CHS	Green, Brejanna	6	

Caseload of 16 - 24 Children (+1)			
СМО	Case Workers	#	
OHU	Reyes, Jasmine	24	
LSF	Cruz, Veronica	24	
OHU	Brutus, Marie	24	
LSF	Bon-Fiol, Nikol	24	
OHU	Thompson, Wyshana	23	
OHU	Kohn, Ludessa	23	
LSF	Willingham, Jadashia	23	
LSF	Escartin Vega, Kathia	23	
LSF	Londono, Reina	23	
LSF	Louis, Rachelle	22	
OHU	Willis, Markeisha	22	
LSF	Morris, Alundrea	22	
LSF	Mcnulty, Andriea	22	
LSF	Burciaga, Cristina	22	
LSF	Lynch, Rodina	21	
LSF	Johnson, Tania	21	
LSF	Evans, Mikayla	20	
LSF	Pierce, Pamela	20	
LSF	Young, Vanessa	20	
OHU	Howe, Danielle	20	
LSF	Hettmansperger, Katelin	19	
LSF	Ellis, Darren	19	
LSF	Brown, Ciara	18	
LSF	Coleman, Tangela	18	
LSF	Bickel, Sherry	18	
LSF	Lott, Carla	16	
OHU	Garcia, Anakeidie	16	
LSF	Ramnaugh, Shan	16	
CHS	Dawes, Dominique	16	

Caseload of 25 - 29 Children (-3)		
СМО	Case Workers	#
OHU	Bello, Bianca	29
OHU	Ventura, Armando	29
OHU	Cleveland, Tammy	29
OHU	Johnson, Randi	28
CHS	Durham, Nichelle	27
OHU	Cherident, Camy	27
OHU	Mullis, Felicia	26
OHU	Dedrick, Dawn	26
LSF	Renfro, Andrew	26
LSF	Pamphile, Emmanuella	26
OHU	Southall, Akeva	25

Tra	Transition Age Youth - Young Adults			
СМО)	Case Workers	#	
CHS		Nieves, Carlos	30	
LSF		Peralta, Joshua	25	
OHU		Vazquez, Roger	13	
OHU		Sandbrook, Mary	7	
OHU		Metelus, Getro	5	

FTC Facilitators Carrying Cases			
CMO	#		
CHS	Mills, Clyatt	12	
CHS	Cruz, Cheyleen	8	

Caseload of 30+ Children				
СМО	#			
OHU*	Bailon, Margarita	55		
CHS	Sisk, Sarah	49		
OHU*	Washington, Woodrica	49		
OHU*	Fuentes, Norma	49		
OHU*	Villegas, Anna	47		
CHS	Mcbride, Hannah	46		
CHS	Bain, Claire	45		
CHS	Fort, Angela	45		
CHS	Hiers, Katherine	44		
CHS	Mcphail, Allissa	43		
OHU*	Smith, Lorie	43		
OHU*	Simmons, Shannon	39		
CHS	Saimplice, Sherby	39		
CHS	White, Melinda	38		
CHS	Kaina, Kelly	36		
LSF	Nail, Demetria	36		
OHU	Azizi, Ellarie	33		
OHU	Pizarro, Frances	33		
CHS	Borden, Kayla	33		
CHS	Pression, Alexa	33		
OHU	Claffey, Alexandra	30		
	· ·			

Unit Supervisors Carrying Cases (+1)				
СМО	CMO Case Workers			
OHU	Colon, Lisette	22		
OHU	Gadson, Berlendah	12		
OHU	Livesay, Elizabeth	7		
CHS	CHS Cortes, Jennifer			
CHS	Luskey, Taylor	3		
OHU Beach-Solmo, Amber		1		

All CHS case managers are supported by Case-Aim support. On average a Case-Aim supported case compares to 1.33 regular cases (i.e., 20 cases with Case-Aim approx. equals 15 cases without Case-Aim support).



^{*}These OHU case managers contain caseloads that are over 65% OCS cases. On average an OCS case compares to 1.54 regular cases (i.e., 20 OCS cases approx. equals 13 regular cases).

Healthcare Information

Months

Data Entered Into FSFN for Children in Out-of-Home Care

Health Information in FSFN for Children in OHC as of 09/04/23						
I Agency Children in Service in last 12 Service in Last 7 Immunizations Up					Overall Performance	
CHS	437	100.0%	95.9%	94.2%	96.3%	95.5%
LSF	480	99.8%	97.7%	91.7%	97.9%	95.8%
OHU	395	100.0%	97.0%	85.1%	96.5%	92.8%
HFC	1312	99.9%	96.9%	90.6%	97.0%	94.8%
Source: FSFN report 1009 "Source: "Healthcare Service Information for OHC"						

Health Information in FSFN as of 09/04/23						
Agency	# of Missing Medical Records	# of Medical Appointments Needing Update	# of Dental Appointments Needing Update	# of Immunization Needing Update		
CHS	0	18	16	16		
LSF 1 11 26 10				10		
OHU	0	12	36	14		
Total	1	41	78	40		
Source: "Healthcare Service Information for OHC Penort 1000"						

Scorecard Measures 9 & 10 - Children Receiving Healthcare Services

SM 9 - Percent of children in out-of-home care who have received medical services in the last 12 months - Target = 95% SM 10 - Percent of children in out-of-home care who have received dental services in the last 7 months - Target = 95%

Scorecard Measure #9 Children Receiving Medical Services Within Last 12 Mths Daily Snapshot as of 09/04/23							
Agency	Agency Appointment Total Children Percent Medical						
within last 12 mths out-of-home care Services Re							
CHS	419	437	95.9%				
LSF	469	480	97.7% 🌟				
OHU	OHU 383 395 97.0%						
HFC Total	HFC Total 1271 1312 96.9%						
Statewide	Statewide 17,489 19,773 88.4%						
Source: FSFN report 1096 – Children in OHC Who Received Medical Services in the Last Twelve							

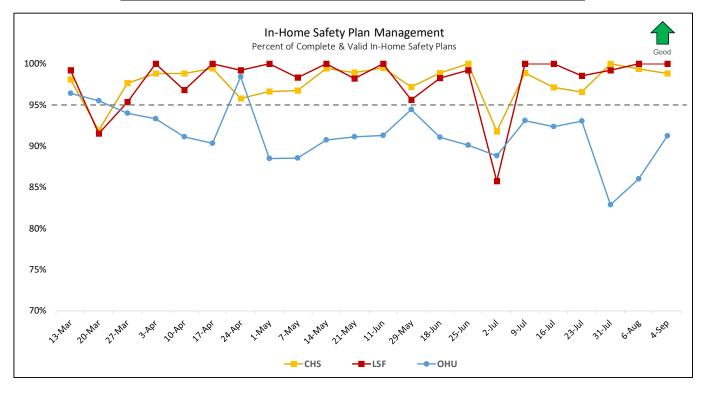
Scorecard Measure #10 Children Receiving Dental Services Within Last 7 Mths Daily Snapshot as of 09/04/23							
Agency Appointment within last 7 mths out-of-home care Services Received							
CHS	260	276	94.2%				
LSF	287	313	91.7%				
OHU 206 242 85.1 %							
HFC Total 753 831 90.61%							
Statewide	Statewide 9,827 13,267 74.07%						

Source: FSFN report 1093 – Children in OHC Who Received Dental Services in the Last Seven Months

In-Home Safety Plan Management

Percent of Completed In-Home Safety Plans under 180 Effective Days – Target: 95.0%

In-Home Safety Plan Management Percent of Completed In-Home Safety Plans under 180 Effective Days as of 09/04/23					
Agency No -or- Expired Safety Plans Complete & Valid Safety Plans Safety Plans Safety Plans Safety Plans Complete & Valid Safety Plans Safety Plans					
CHS	2	169	171	98.8%	
LSF	0	131	131	100.0%	
OHU	14	146	160	91.3%	
HFC Total*	16	446	462	96.54%	



Source: FSFN Report 1301 "Case Management Safety Management Listing"

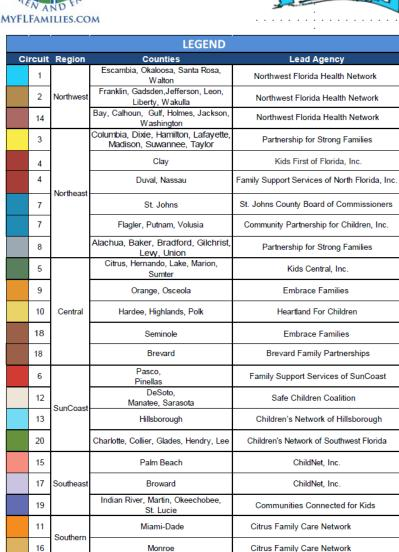
Unified Home Studies – Approval Status

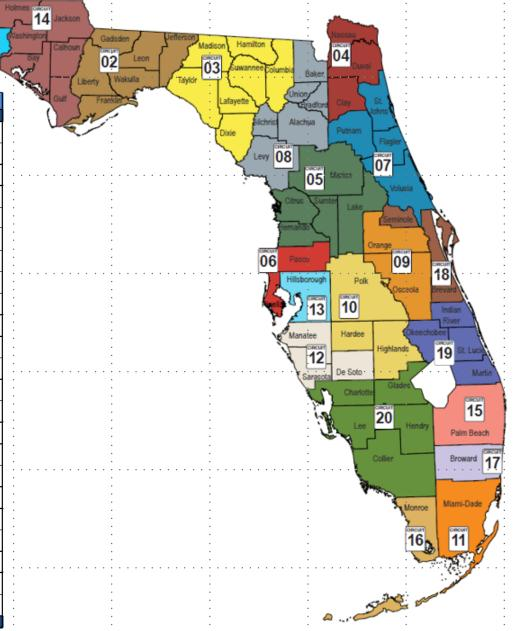
Cases with a Pending or No UHS – 45+ Days Past Due; **Data-as-of:** 08/21/2023

Relative / Non-Relative Unified Home Study Approval Status 45 Days since Case Transfer - Past Due						
Agency	# of UHS	Status - Pending	Status - No UHS			
CHS	5	2	3			
LSF	3	0	3			
OHU	3	1	2			
Total	11	3	8			

OF SALIN OF

Community Based Care Lead Agency Map







Resource News Flash | September 2023

AWARENESS FOR SEPTEMBER

- 9/4 Labor Day
- 9/11-9/15 Child Welfare Appreciation Week
- Suicide Prevention Awareness
- Child Welfare Workforce Development Month

HEALTH RESOURCES

For more COVID information specific to Florida, go to <u>floridahealthcovid19.gov</u>

Call Center is available 24/7 (866) 779-6121 or email COVID-19@flhealth.gov.

For more vaccine information go to

https://floridahealthcovid19.gov/covid-19vaccines-in-florida/

SAFETY RESOURCES

Internet Safety and Tips

- Information, Advice and Support to Keep Children Safe Online (internetmatters.org)
- NetSmartz Home (missingkids.org)

Safe Sleep

https://www.ounce.org/safe_sleep.html

Swim Safety Tips

- Pool Party Water Safety Tips: https://bit.lv/41UoFcY
- Water Safety Tips: https://www.ounce.org/water_safety.html

Hot Car Safety Tips

 https://www.nhtsa.gov/campaign/heat stroke

COMMUNITY RESOURCES

United Way's 211

Call 211 or visit 211.org
Getting free confidential help for needs such as food, housing, employment, utilities, mental health and much more is just a text, call, or click away.

ECHO Ministries

Help provide tangible needs to children in foster, adoptive, relative and non-relative care.

To Donate: ECHO Distribution Center every Wednesday from 9AM-12PM at 3625 Century Blvd Unit 1A, Lakeland, FL. https://www.echoministriesflorida.net/

Find Help (Previously Aunt Bertha)

https://www.findhelp.org/

Find local resources for food, health, housing, employment programs & other community resources in seconds.

HOPE FLORIDA A PATHWAY TO PROSPERITY Call 850-300-HOPE

myflfamilies.com/services/hope-florida

Services offered by Hope Navigators:

- Identifying goals and barriers
- Referrals to local, community-based partners
- One-on-one support to develop a plan to achieve economic-self sufficiency

Circuit 10 Children's Mental & Behavioral Health Resources

https://sites.google.com/view/floridac10 mhbhresources/home

On this site you will find:

- Heartland for Children's Parent Portal
- MyFloridaMyFamily Community Services
- Florida Mobile Response Team- 24/7 Crisis Assistance
- Florida Statewide Medicaid Managed Care
- Florida Association of Christian Child Caring Agencies
- Florida Network Short-term Residential Programs
- Center for Autism Related Disabilities (CARD)
- National Alliance on Mental Illness
- Post Adoption Support
- Zebra Coalition
- Central FL Behavioral Health Network
- Hope Florida A Pathway to Prosperity

Food Distribution Schedule

Polk, Highlands and Hardee Counties Food Distribution Sites

uwcf.ora/initiatives/endhunger/schedule/

Healthy Families Florida

Family support and coaching program that helps parents provide the safe and stable environments children need for healthy growth and development. healthyfamiliesfla.org/programs_map.html

Domestic Violence Services

Peace River Center's Domestic Violence
Program provides free, confidential
services for individuals affected by
domestic violence, sexual assault and
human trafficking crimes, their family
members and friends in Polk, Hardee and
Highlands counties.

24-Hour Domestic Violence Crisis Lines Hardee/Highlands 863.386.1167 Polk 863.413.2700

Victim Services Office Line 863.413.2708 Victim Services – Polk County1860 South Crystal Lake Drive, Lakeland, FL 33801

Victim Services – Hardee/Highlands Counties

1570 Lakeview Drive, Sebring, FL 33870

FREE Admission to Bok Tower Gardens

https://bit.ly/3pXDTzN

HFC EVENTS

Foster Care Info Night

Thursday, September 12th at 6:30PM 1239 E Main St. Bartow, FL 33830 (2nd Floor) Reaister: 863-519-8900 x 289

Child Welfare Appreciation Week

September 9th – 15th
Stay tuned for some fun ways to celebrate!

Rudolph Round-Up Tov Drive

We're needing Rudolph Champions to help create special holiday memories for over 1,500 children in foster care. To learn more visit, heartlandforchildren.org/rudolph

HFC's "Let's Talk About it" Podcast

where we provide education and resources for family matters in Polk, Highlands and Hardee Counties Apple Podcasts / Anchor / Spotify / YouTube

TBRI Caregiver Training

by Houses of Hope at Redemption Church in Lakeland from 8:30am-3:30pm

- September 26-28
- October 24-26
- November 14-16

Contact Danielle Stolk

dstolk@anchor-house.ora

POLK COUNTY

Lakeland Mom's 20 Place for Swimming Lessons

lakelandmom.com/guide/swimming-lessons/

Free Trainings for Parents & Teachers

Early Learning Coalition of Polk County is hosting classes in multiple locations providing tools and resources and food. Space is limited.

Register here: https://bit.ly/3AJgNz3

Peer Recovery Center

Center for Behavioral Health Annex 1501 1st Street South, Winter Haven, FL 33880 Hours: Monday – Friday from 9AM-3PM The center is a place for adults with a mental health diagnosis to receive education, support, resources and socialization.

Contact: (863) 293-1121 x 205789 for more info

Florida Children Museum

400 Bonnet Springs Blvd. Lakeland, FL 33815 Contact: (863) 687-3869 https://explorefcm.org

Carol Jenkin Barnett United Way Resource Center

Offers weekly classes for children from infants through age 5 where parents and children will learn and socialize as they participate in fun, stimulating, developmental activities. These classes are FREE and a great opportunity to meet other moms and caregivers.

- Breast Feeding Support Group
- Autism/ASD Support Group
- Child Development Classes
- Free Tax Prep
- Healthcare Navigator

Location: 400 Bonnet Springs Blvd. Lakeland, FL 33815 https://uwcf.org/resourcecenter/

HIGHLANDS COUNTY

Swimming Lessons at YMCA

http://www.highlandsymca.org/aquatics.htm

Champion for Children

Provides child abuse and neglect prevention programs and early-intervention services to children and families in Highlands County.

Contact for more info about the documentary **RESILIENCE: The Biology of Stress and the Science of Hope** which talks about the connection between trauma and health.

Office: (863) 382-2905

https://www.championforchildren.org/

Children's Museum of the Highlands

Hands on Learning for Ages 1-12 Cost: \$8/per person (ages 1+) for all day play. 219 N Ridgewood Dr. Sebring, Florida (863) 451-5385 (contact museum for updated hours)

Preservers of Life

Highlands County Community Nursing Organization This organization provides prevention healthcare and helps businesses and individuals integrate holistic health and wellness practices.

Kasey Pacheco, Community Nurse Collaborator Kasey@preserversoflife.com | (863) 420-5255

FREE GED Prep & ESOL Classes

South Florida State College is offering free classes for adults in Highlands and Hardee Counties to improve adult literacy.

Contact: Sari Crews

863-784-7473 | <u>sari.crews@southflorida.edu</u> <u>https://www.southflorida.edu/future-students/general-</u> <u>educational-development-program-aed</u>

HARDEE COUNTY

Hardee County Swimming Resources

<u>Swim Lessons | Florida Department of Health in Hardee (floridahealth.gov)</u>

Hardee Help Center

A Christ-centered community service organization bringing hope & healing to Hardee County families in difficult seasons of life.

713 E Bay Street Wauchula, FL 33873

Contact: info@hardeehelpcenter.com | 863-773-0034

Visit Hardee

Website for upcoming events, community updates and resources: https://www.visithardee.com/events

FREE GED Prep & ESOL Classes

South Florida State College is offering free classes for adults in Highlands and Hardee Counties to improve adult literacy.

Contact: Sari Crews

863-784-7473 | <u>sari.crews@southflorida.edu</u> https://www.southflorida.edu/future-students/generaleducational-development-program-ged



For additional resources and county events, check out our most recent Parent's Corner Newsletter.