Performance & Progress Report

Data for week ended Sunday, August 20, 2023



Mission

Improving safety, permanency and well-being for all children in Polk, Highlands, and Hardee Counties

Vision

To eliminate child abuse and neglect in Polk, Highlands, and Hardee Counties









Community Based Care Lead Agency Scorecard

FY 22-23 Year End Performance

CBC Lead Agency Scorecard Performance Table		Sr	afety			Perm	manency			Well-B	3eing	
Measures	Rate of Abuse per 100,000 days while in foster care.		not neglected or	supervision who are seen every 30 days.	foster care to a	permanency in 12 months for children	not re-enter foster care within 12	placement moves per 1,000 days in foster		10. Children in out- of-home care who received dental services within the last 7 months.	foster care at age 18 that have completed	with all of their
Standard	8.5	95.0%	95.0%	99.5%	40.5%	43.6%	91.7%	4.12	95.0%	95.0%	80.0%	65.0%
Reporting Period	04/01/22 to 03/31/23	04/01/22 to 03/31/23	10/01/21 to 09/30/22	07/01/22 to 06/30/23	07/01/21 to 06/30/22	7/1/22	07/01/20 to 06/30/21	07/01/22 to 06/30/23	6/30/23	6/30/23	07/01/22 to 06/30/23	6/30/23
Brevard Family Partnership	8.24	94.93%	95.63%	99.78%	28.95%	48.98%	91.81%	4.93	95.99%	91.20%	95.99%	59.57%
ChildNet-Broward	6.08	95.73%	95.55%	99.70%	32.61%	56.33%	83.26%	4.18	96.53%	90.67%	96.53%	65.31%
ChildNet-Palm Beach	7.88	96.89%	97.84%	99.67%	35.34%	61.06%	96.69%	4.06	96.32%	91.55%	96.32%	61.05%
Childrens Network of SW Florida	4.66	96.32%	96.39%	99.92%	34.51%	60.50%	91.36%	6.45	97.09%	96.71%	97.09%	56.46%
Childrens Network-Hillsborough	7.16	95.98%	95.61%	98.12%	28.48%	31.20%	91.80%	8.81	82.92%	60.97%	82.92%	57.22%
Citrus Health Network	3.93	96.54%	98.33%	99.60%	22.85%	42.92%	88.98%	3.46	98.02%	96.27%	98.02%	57.04%
Communities Connected for Kids	9.04	93.25%	95.67%	99.90%	38.89%	71.03%	89.66%	4.07	96.99%	95.73%	96.99%	70.73%
Community Partnership for Children	7.17	96.11%	97.18%	99.70%	25.75%	56.66%	90.44%	4.03	88.02%	69.72%	88.02%	66.10%
Embrace Families	8.07	94.84%	98.19%	98.51%	24.51%	43.49%	92.19%	7.11	82.28%	65.13%	82.28%	56.16%
Family Integrity Program	0.00	95.36%	97.69%	99.73%	29.41%	80.95%	72.97%	4.67	98.31%	97.73%	98.31%	58.33%
Family Support Services of North Fla	5.75	95.43%	97.22%	99.64%	27.46%	57.84%	89.06%	4.97	94.82%	84.27%	94.82%	51.75%
FSS Suncoast	6.72	95.88%	95.88%	98.30%	26.47%	38.51%	88.83%	7.20	78.88%	43.33%	78.88%	58.56%
Heartland for Children	6.52	94.60%	98.18%	99.82%	28.82%	42.60%	92.27%	4.16	97.63%	94.00%	97.63%	56.15%
Kids Central, Inc.	2.57	95.48%	97.32%	97.93%	28.49%	33.85%	88.74%	7.13	76.18%	61.60%	76.18%	63.99%
Kids First of Florida, Inc.	4.73	99.61%	96.08%	99.85%	30.77%	37.65%	87.76%	5.48	97.96%	86.43%	97.96%	56.52%
NWF Health Network - East	6.13	97.52%	97.28%	99.59%	31.97%	63.81%	96.09%	5.93	96.88%	88.51%	96.88%	56.19%
NWF Health Network - West	10.23	94.49%	96.78%	99.69%	25.49%	45.01%	94.81%	7.29	90.36%	79.48%	90.36%	59.15%
Partnership for Strong Families	8.46	97.43%	96.73%	99.66%	25.19%	40.70%	94.55%	7.72	68.82%	46.23%	68.82%	53.00%
Safe Children Coalition	5.67	97.21%	95.64%	99.34%	33.67%	53.59%	92.11%	4.76	96.57%	90.04%	96.57%	62.98%
Statewide	6.57	95.88%	96.76%	98.87%	29.15%	46.17%	90.80%	5.85	88.30%	74.96%	88.30%	58.89%
Red Zone	8.85	92.9%	92.9%	98.9%	36.3%	39.2%	90.8%	4.54	89.9%	89.9%	69.9%	60.0%

Scorecard Measure 4 - Children Seen Every Thirty Days

SM04 - Percent of children under supervision who are required to be seen every 30 days - Target = 99.5%

Current Month Scorecard Measure #4 - Children Under Supervision Who Are Seen Every Thirty Days

> July 2023 as of 08/06/23 Report Date Range: 07/01/23 to 07/31/23

Agency	# of Children <u>Not</u> seen in 30 days	% of Children seen timely
CHS	14	99.82%
LSF	3	99.95%
OHU	13	99.74%
HFC	30	99.83%
Statewide		98.91%

Source Monthly: "Children Under Supervision Who Are Seen Every Thirty Days - Report #1144" 07/01/23 - 07/31/23

Target of 99.5%

Prior Month End

Scorecard Measure #4 - Children Under Supervision Who Are Seen Every Thirty Days

July 2023 as of 08/13/23 Report Date Range: 07/01/23 to 07/31/23

Agency	# of Children <u>Not</u> seen in 30 days	% of Children seen timely
CHS	14	99.82%
LSF	3	99.95%
OHU	13	99.74%
HFC	30	99.83%
Statewide		98.96%

Source Monthly: "Children Under Supervision Who Are Seen Every Thirty Days - Report #1144"

Target of 99.5%

Monthly Birth Parent Contacts

Target = 70% Mothers and 50% Fathers - seen monthly

Current Month

	Birth Parent Contact Completed July 2023 as of 08/20/23 (Point in Time)					
AGENCY	# Moms Required	# Moms Completed	Mom % Completed	# Dads Required	# Dads Completed	Dad % Completed
CHS	205	60	29.3%	133	17	12.8%
LSF	214	122	57.0%	165	66	40.0%
OHU	140	34	24.3%	105	21	20.0%
TOTAL	559	216	38.6%	403	104	25.8%

Criteria: Children in Out-of-Home Care w/goal of reunification

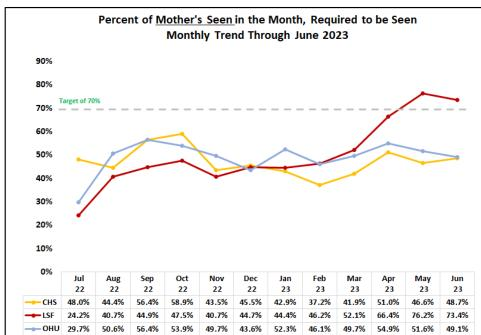
Source: Daily Ad Hoc Birth Parent Contact FSFN

Mother Contact

Green: 70% or above, Yellow: 69% - 60%, Red: 59% or less

Father Contact

Green: 50% or above, Yellow: 49% - 40%, Red: 39% or less



CMO Referrals for Fatherhood Engagement Referrals to Neighbor to Families
Data as of August 20, 2023

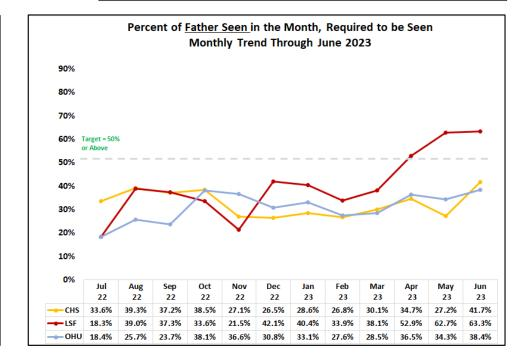


Month of Referral	CHS	LSF	они	Grand Total
May		3	8	10
Jun		1	2	3
Jul	9	1	3	12
*Aug	9			9
Grand Total	18	5	13	34

^{*}Partial Month

Source:

Neighbor to Families Manual Fatherhood Tracking Sheet



Scorecard Measures 5 & 6 - Children Achieving Permanency within 12 Months

SM05 - Percent of children exiting care to a permanent home within 12 months of entering care - Target = 40.5%

SM06 - Percent of children exiting care to a permanent home for children in care 12-23 months - Target = 43.6%



	Reunifications & Perm. Guardianships Entered into FSFN: Week of 08/07/23 thru 08/20/23					
Agency	Permanency w/12 Month of Removal	Permanency After 12 Months	Total			
CHS	0	2	2			
LSF	10	4	14			
OHU	1	9	10			
Total	11	15	26			

OHC 12 -23 Months

Ch	Measure #6 - Fiscalidren Achieving Pern n in OHC 12-23 Mont	nanency within 12-23	Mths	
Agency	Permanency within 12-23 mths	Total Children LOS 12-23 mths	Percent Timely Reunification	Percent Timely FY 22/23 (last FY)
CHS	0	105	0.0%	37.9%
LSF	3	108	2.8%	41.7%
OHU	12	101	11.9%	49.0%
HFC Total	15	314	4.8%	42.6%
Statewide	161	5,489	2.9%	46.2%

Source: Children Achieving Permanency w/ 12 Months for children in OHC 12-23 Months On-Demand Listing - Report #1138

SM06 - Percentage to reach Yellow = **39.4%**

OHC 24 Months

1	in OHC between 24 i	ing Permanency in 1 Months or Longer as 13 (Target: 30%)		
Agency	Permanency within 12 mths	Total Children LOS 24 mths or Longer	Percent Timely Reunification	Percent Timely FY 22/23 (last FY)
CHS	0	95	0.0%	51.4%
LSF	2	130	1.5%	44.3%
OHU	5	96	5.2%	42.0%
HFC Total	7	321	2.2%	46.2%
Statewide	156	5,560	2.81%	42.88%

Source: Children Achieving Permanency w/ 12 Months for children in OHC 24 Months or Longer On-Demand Listing - Report #1197

Measure 5 FY 22/23

	Ch	rd Measure #5 - F nildren Achieving Pern n Entering OHC July	manency within 0-12	Mths	
ĺ	Agency	Permanency within 12 mths	Total Children Entered OHC	Percent Timely Reunification	Percent Timely FY 22/23 (last FY)
·	CHS	34	255	13.3%	27.8%
ľ	LSF	20	247	8.1%	18.8%
I	OHU	37	231	16.0%	38.5%
	HFC Total	91	733	12.41%	28.82%
ľ	Statewide	1,299	10,172	12.77%	29.15%

Source: Children Exiting Out-of-Home Care to a Permanent Home within Twelve Months of Entering Care On-Demand Listing - Report #1119

SM05 -Percentage to reach Yellow = 36.5%

Measure 5 Scorecard Measure #5 -FY 2023 / 2024, Target 40.5% Children Achieving Permanency within 0-12 Mths For Children Entering OHC July 2022 - June 2023

Data as of: 8/6/2023

Agency / Unit	Permanency within 12 mths	Total Children Entered OHC	Percent Timely Reunification
CHS	34	255	13.3%
141832-CHSFL	0	7	0.0%
141834-CHSFL	4	4	100.0%
141846-CHSFL	18	105	17.1%
141839-CHSFL	4	60	6.7%
141835-CHSFL	0	9	0.0%
141852-CHSFL	7	69	10.1%
14-HFC-CHS ADMIN UNIT	1	1	100.0%
LSF	20	247	8.1%
141828-LSF	0	12	0.0%
141827-LSF	6	52	11.5%
141836-LSF	0	32	0.0%
141845-LSF	4	30	13.3%
141848-LSF	0	29	0.0%
141849-LSF	2	44	4.5%
141850-LSF	0	21	0.0%
141929-LSF	8	26	30.8%
14-HFC-LSF ADMIN UNIT	0	1	0.0%
OHU	37	231	16.0%
142853-OHU-HARDEE	2	59	3.4%
142854-OHU-HIGHLANDS	3	3	100.0%
142855-OHU-HIGHLANDS	8	45	17.8%
140121-OHU-HIGHLANDS	0	6	0.0%
142858 OHU-POLK	9	40	22.5%
142852-OHU-POLK	2	9	22.2%
142856-OHU-POLK	13	69	18.8%
HFC Total	91	733	12.41%
Statewide	1,299	10,172	12.77%

Children Re-Entering Out-of-Home Care

Number of Children in a Recent Removal Episode Who Have Had a Prior Reunification or Permanent Guardianship

Re-Entry into OHC Last 2 Weeks

			Removal Episodes for Children with a Prior Reunification or Permanent Guardianship Removals entered into FSFN between 08/07/23 - 08/20/23						
Current Removal Case ID	Child Id	Current Agency	Prior Unit	Current Removal Date	Prior PG or Reunif Discharge Date	Length from Prior Discharge to Current Removal (months)	Range Prior Discharge to Current Removal	SM07 Cohort	FSFN Entry Date
100905782	104214836	LSF	141849-LSF	8/8/2023	12/18/2015	91	> 5.0 yrs	No	8/14/23

Source: FSFN Data Warehouse Ad Hoc Report,

Scorecard Measures 7 – Children Who Do Not Re-Enter into OHC after Achieving Permanency

SM07 - Percent of children exiting care to a permanent home within 12 months of entering care - Target = 91.7% or Greater

FY 23/24
Contract
Measure

Scorecard Measure #7 - 07/01/20 to 06/30/21 Children Who Do Not Re-Enter Care within 12 Months FY 23-24 as of 08/06/23							
	Agency	Maintained No Removal Episode	Total Children Permanency w/in 1 year	Percentage Permanency Maintained			
	CHS	53	62	85.5%			
	LSF	36	37	97.3%			
	OHU	91	92	98.9%			
	HFC Total	180	191	94.24%			
Statewide 2,843 3,068 92.67							

Source: Children Who Do Not Re-Enter Foster Care within Twelve (12) Months of Moving to a Permanent Home On-Demand Listing - OCWDRU Report #1100

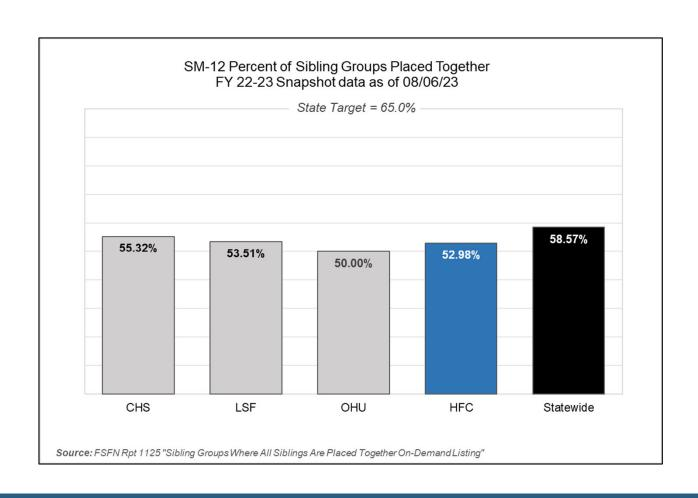


Scorecard Measure 12 – Separated Siblings

SM12 - Percentage of sibling groups in out-of-home care where all siblings are placed together — **Target = 65.0**%

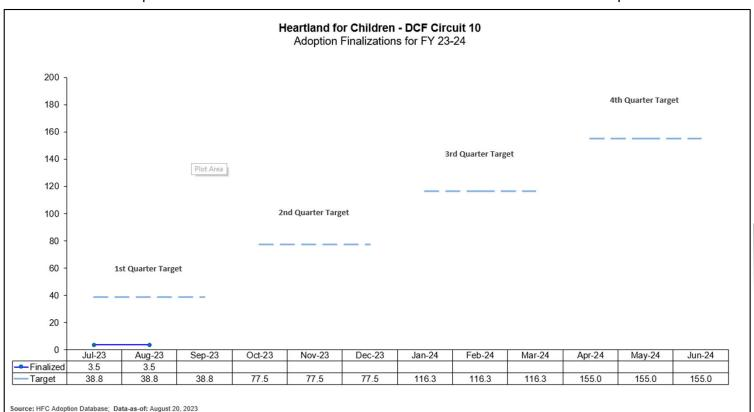
SM12 - Percent of Sibling Groups Placed Together FY 22-23 Snapshot data as of August 06, 2023							
Agency	Number of Cases w/ Siblings Together	Total Cases Sibling Groups	Percent of Siblings Placed Together				
CHS	52	94	55.32%				
LSF	61	114	53.51%				
OHU	47	94	50.00%				
HFC	160	302	52.98%				
Statewide	2,793	4,769	58.57%				

Number of sibling groups to achieve SM12 target – **28 Sibling Groups**



Adoption Finalizations

Percent of Adoptions Finalized with 24 Months of Removal & Percent of Adoption Goal Met





Upcoming Finalization Dates

- August 23, 2023
- September 13 & 20, 2023
- October 11 & 18, 2023

Case Transfer Staffing Data

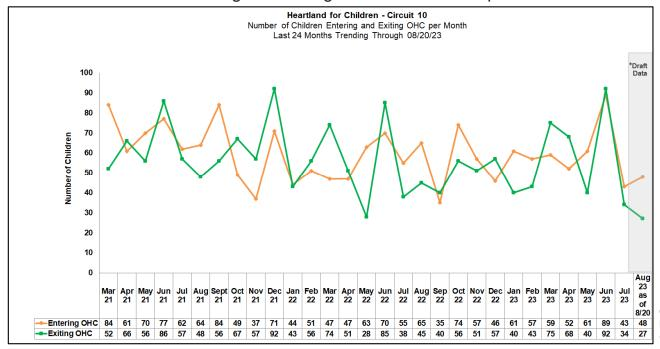
Case Transfer Data For Fiscal Year 2023/24 - Data as of 08/20/23

	JUL	AUG	23-24 Totals	22-23 Totals	21-22 Totals	20-21 Totals	19-20 Totals	18-19 Totals	17-18 Totals	16-17 Totals	15-16 Totals	14-15 Totals	13/14 Totals	12/13 Totals	11/12 Totals	10/11 Totals	09/10 Totals
	Number of Children																
CHS	24	19	43	347	358	426	414	460	349	416	391	259	304	274	352	480	341
LSF	22	21	43	401	355	443	439	482	349	442	403	251	303	274	360	489	344
OHU Polk	10	1	11	141	147	162	177	196	253	426	388	253	312	285	351	488	349
One Hope	34	16	50	439	503	550	518	548	527	586	358	460	380	387	390	301	194
Total	90	57	147	1328	1363	1581	1548	1686	1478	1870	1540	1223	1299	1220	1453	1758	1228
	Out of Home Care																
CHS	11	19	30	229	200	220	240	262	226	253	230	176	153	143	175	217	164
LSF	13	17	30	237	188	267	253	291	218	259	218	165	177	154	191	216	165
OHU Polk	3	0	3	98	103	75	91	116	164	265	235	175	125	136	209	218	168
One Hope	16	12	28	102	113	150	106	125	133	136	71	130	48	68	99	110	64
Total	43	48	91	666	604	712	690	794	741	913	754	646	503	501	674	761	561
							IN -	HOME	JUDIC	IAL							
CHS	3	0	3	10	4	17	38	48	35	27	30	41	68	89	97	116	72
LSF	2	1	3	10	16	23	40	37	27	24	37	23	52	72	111	110	89
OHU Polk	0	0	0	0	2	10	40	20	20	29	11	12	63	90	92	119	81
One Hope	0	4	4	6	6	4	8	11	24	22	8	19	13	16	29	32	59
Total	5	5	10	27	28	54	126	116	106	102	86	95	196	267	329	377	301

	JUL	AUG	23-24 Totals	22-23 Totals	21-22 Totals	20-21 Totals	19-20 Totals	18-19 Totals	17-18 Totals	16-17 Totals	15-16 Totals	14-15 Totals	13/14 Totals	12/13 Totals	11/12 Totals	10/11 Totals	09/10 Totals
						NON	1-JUDIO	CIAL IN	HOME	SERVI	CES						
CHS	10	0	10	85	116	136	90	110	48	102	83	13	35	2	14	51	1
LSF	6	3	9	98	95	97	112	93	66	119	82	16	34	3	9	50	1
OHU Polk	5	0	5	25	31	65	31	52	44	113	89	44	73	13	10	46	0
One Hope	0	0	0	53	35	45	32	41	49	67	52	23	17	0	14	31	0
Total	21	3	24	261	277	343	265	296	207	401	306	96	159	18	47	178	2
						OC	S / ICP	C Cour	tesy Sι	pervis	ion						
CHS	0	0	0	0	0	0	0	0	2	1	28	0	2	0	4	44	41
LSF	0	0	0	0	0	2	0	0	0	2	40	1	1	0	2	43	46
OHU Polk	0	0	0	0	0	0	0	0	0	1	29	0	0	1	1	44	47
One Hope	16	0	16	270	338	351	360	363	313	355	217	277	291	286	237	110	38
Total	16	0	16	270	338	353	360	363	315	359	314	278	294	287	244	241	172
				Reinsta	tement	of Pro	tective	Service	es Supe	ervison	(Notic	e of He	arings)			
CHS	0	0	0	17	17	26	8	12	17	17	7	9	19	26	32	35	43
LSF	0	0	0	35	46	36	10	41	18	20	16	17	29	24	13	48	34
OHU Polk	0	0	0	1	2	7	8	2	10	13	9	14	30	15	16	31	39
One Hope	0	0	0	4	0	0	0	7	2	4	9	10	6	8	8	14	22
Total	0	0	0	57	65	69	26	62	47	54	41	50	84	73	69	128	138

Children Entering & Exiting Care

Number of Children Entering and Exiting Out-of-Home Care per Month



Source: Children Entering and Exiting Foster Care On-Demand Listing -

OCWDRU Report #1182, Report-as-of: 08/20/23

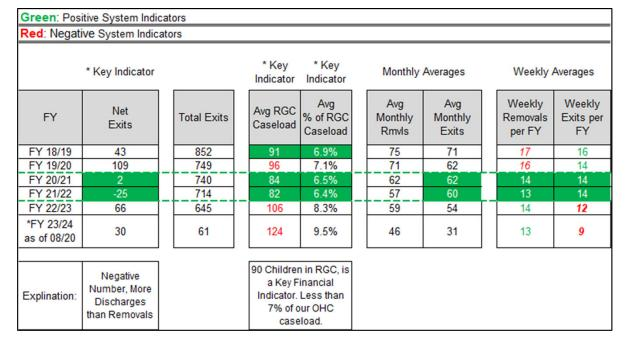
- Excluding aged 18+ and IL initial placements



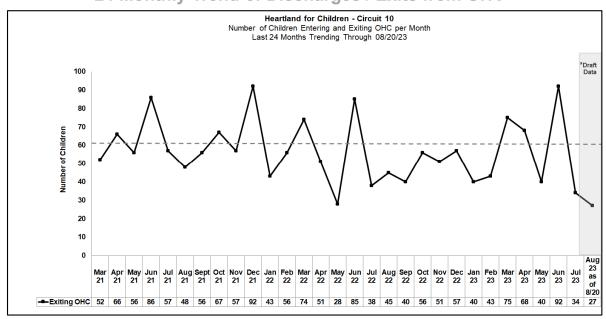
How can our System of Care Replicate FY 20/21 & 21/22?

Why replicate these two fiscal years?

- Positive Key System Indicators
 - 1. Net FY Exits, less than 0 (more children exiting OHC than entering).
 - 62 Average Monthly Discharges
 - 2. RGC Caseload is at or less than 90.
 - 3. Monthly Removals between 57-62.



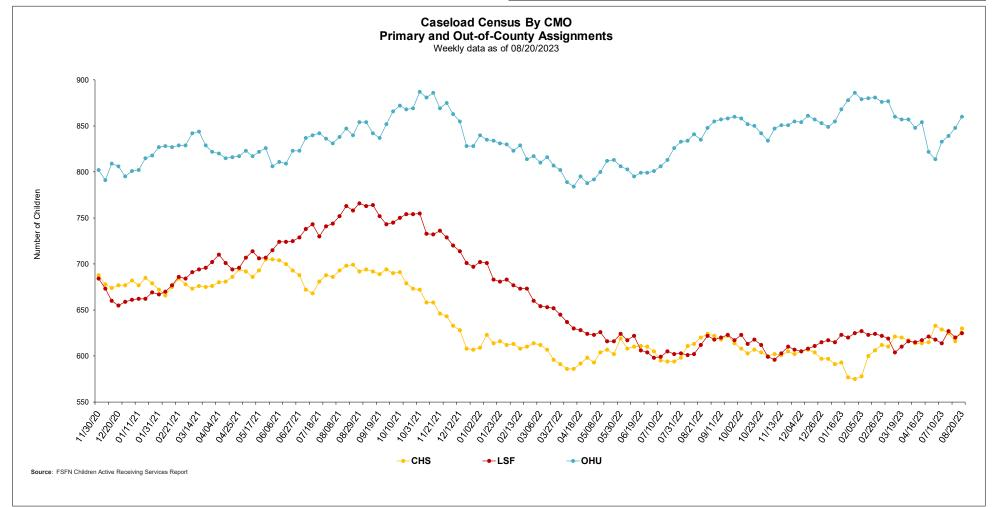
24 Monthly Trend of Discharges / Exits from OHC



Caseload Census Information

CBC Services Weekly Caseloads By CMO

	Number of Children by CMO Last 6 Reporting Periods								
Agency 5/7/2023 6/11/2023 7/9/2023 7/23/2023 8/6/2023 8/20/2023									
CHS	615	633	629	625	616	630			
LSF	621	618	614	627	620	625			
OHU Primary						616			
OHU/OCS						244			
OHU Total	822	814	833	839	848	860			
HFC Total	2,058	2,065	2,076	2,091	2,084	2,115			



Caseload Census Information

Case Manager Caseload Breakdown by Agency - Data as of 08/20/23

	Count of Case Managers Within a Caseload Range								
СМО	1-5 Children in Caseload	6-15 Children in Caseload	16-24 Children in Caseload	25-29 Children in Caseload	30+ Children in Caseload	Total Case Managers*	Avg # of Children per CM		
CHS	4	6	1	0	12	23	25.5		
LSF	2	5	21	2	1	31	19.2		
OHU	6	2	6	12	8	34	23.6		
# of CMs	12	13	28	14	21	88	22.6		

Percer	Percent of Case Managers That Are at or Under the National Caseload Standard of 15							
СМО	# Case Managers	# with Caseload at 15 or lower	Percent at 15 or lower					
CHS	23	10	43.5%					
LSF	31	7	22.6%					
OHU	34	8	23.5%					
HFC	28.4%							

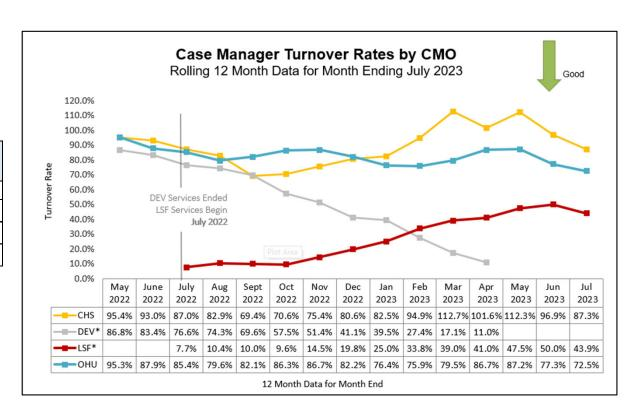
Case Management Organization Turnover

12 Month Case Manager Turnover Rates by Agency

1	Employee Turnover Rates By CMO 12 Month Data for Month Ended July 2023						
CMO Case Manager Case Manager Superviso							
CHS	87.3%	66.7%					
LSF*	43.9%	32.0%					
OHU	72.5%	36.4%					

7/2/22 - Transition from Devereux to Lutheran Services Florida; the 12-months required for a "Rolling Year Total" has been split between agencies:

- **DEV**: Mar-22 to Jun-22 (4 months)
- LSF: Jul-22 to Feb-23 (8 months)



^{*} Data Excludes Unit Supervisors, FTC Facilitators & Resigned CMs Count

Caseload Census by Case Manager and Organization

Data as of 08/20/23

Ca	Caseload of 1 - 5 Children (+7)						
СМО	Case Workers	#					
CHS	Green, Brejanna	5					
CHS	Cruz, Melissa	5					
OHU	Shay, Ryan	5					
CHS	Willis, Markeisha	4					
OHU	Price, Sydney	4					
OHU	Metelus, Getro	4					
OHU	Villa, Ana	3					
LSF	Blocker, Amanda	2					
OHU	Wall, Tasha	2					
CHS	Collins, Sara	1					
LSF	Mendez, Natalie	1					
OHU	Forbes, Sabrina	1					

Ca	Caseload of 6 - 15 Children (-1)						
СМО	CMO Case Workers						
LSF	Davis, Katelyn	15					
OHU	Board, Brianna	15					
LSF	Brown, Desiree	15					
CHS	Beasley, Charlita	13					
CHS	Vegter, Hope	13					
LSF	Owens, Guillermina	12					
LSF	Williams, Careatha	12					
CHS	Whiting, Kari	11					
LSF	Lee, Tamar	11					
CHS	Oneall, Tracy	10					
CHS	Bruce, Kortney	9					
CHS	Meola, Laura	8					
OHU	Sandbrook, Mary	8					

Cas	Caseload of 16 - 24 Children (+1)					
СМО	Case Workers	#				
OHU	Reyes, Jasmine	24				
LSF	Louis, Rachelle	24				
OHU	Thompson, Wyshana	23				
LSF	Willingham, Jadashia	23				
LSF	Escartin Vega, Kathia	23				
LSF	Cruz, Veronica	23				
LSF	Londono, Reina	23				
LSF	Lynch, Rodina	22				
LSF	Morris, Alundrea	22				
LSF	Burciaga, Cristina	22				
LSF	Johnson, Tania	21				
LSF	Bon-Fiol, Nikol	21				
LSF	Lott, Carla	21				
LSF	Mcnulty, Andriea	21				
LSF	Evans, Mikayla	20				
LSF	Young, Vanessa	20				
OHU	Smaller-Savitch, Denise	20				
LSF	Pierce, Pamela	20				
LSF	Ellis, Darren	20				
LSF	Hettmansperger, Katelin	19				
LSF	Coleman, Tangela	18				
OHU	Howe, Danielle	18				
LSF	Bickel, Sherry	18				
LSF	Brown, Ciara	18				
OHU	Nettles, Markisha	16				
OHU	Garcia, Anakeidie	16				
CHS	Dawes, Dominique	16				
LSF	Ramnaugh, Shan	16				

Cas	Caseload of 25 - 29 Children (-1)					
СМО	CMO Case Workers					
OHU	Ventura, Armando	29				
OHU	Johnson, Randi	28				
OHU	Ghant, Dante	28				
OHU	Bello, Bianca	27				
OHU	Azizi, Ellarie	27				
OHU	Mullis, Felicia	27				
OHU	Kohn, Ludessa	27				
LSF	Renfro, Andrew	27				
OHU	Southall, Akeva	26				
OHU	Dedrick, Dawn	26				
LSF	Pamphile, Emmanuella	26				
OHU	Pizarro, Frances	26				
OHU	Brutus, Marie	25				
OHU	Cherident, Camy	25				

Transition Age Youth - Young Adults			
СМО	Case Workers	#	
CHS	Nieves, Carlos	28	
LSF	Peralta, Joshua	22	
OHU	Vazquez, Roger	13	
OHU	Sandbrook, Mary	8	
OHU	Metelus, Getro	4	

FTC Facilitators Carrying Cases			
CMO	Case Workers	#	
CHS	Mills, Clyatt	12	
CHS	Cruz, Cheyleen	8	

Caseload of 30+ Children (+2)			
СМО	Case Workers	#	
CHS	Sisk, Sarah	52	
OHU*	Bailon, Margarita	50	
CHS	Mcphail, Allissa	48	
OHU*	Villegas, Anna	47	
OHU*	Washington, Woodrica	47	
CHS	Hiers, Katherine	46	
CHS	Mcbride, Hannah	46	
CHS	Fort, Angela	45	
CHS	Bain, Claire	45	
OHU*	Simmons, Shannon	44	
OHU*	Smith, Lorie	42	
OHU*	Fuentes, Norma	42	
CHS	Saimplice, Sherby	39	
CHS	White, Melinda	38	
CHS	Borden, Kayla	33	
CHS	Pression, Alexa	32	
LSF	Nail, Demetria	31	
CHS	Kaina, Kelly	31	
OHU	Claffey, Alexandra	31	
OHU	Cleveland, Tammy	30	
CHS	Durham, Nichelle	30	

Unit Supervisors Carrying Cases (+1)				
СМО				
OHU	Gadson, Berlendah	12		
OHU	11			
OHU	7			
CHS	4			
CHS	3			
·				

All CHS case managers are supported by Case-Aim support. On average a Case-Aim supported case compares to 1.33 regular cases (i.e., 20 cases with Case-Aim approx. equals 15 cases without Case-Aim support).



^{*}These OHU case managers contain caseloads that are over 65% OCS cases. On average an OCS case compares to 1.54 regular cases (i.e., 20 OCS cases approx. equals 13 regular cases).

Healthcare Information

Data Entered Into FSFN for Children in Out-of-Home Care

Health Information in FSFN for Children in OHC as of 08/06/23						
Agency	Agency # of Children in OHC With a Medical Record in FSFN Service in last 12 Months Tomoths With Dental Service in Last 7 months With Dental Immunizations Up to Date Overall Performance Performance Overall Performance Performance Overall Perfor					
CHS	427	100.0%	95.1%	93.5%	98.8%	95.8%
LSF	476	100.0%	95.8%	94.8%	97.1%	95.9%
OHU	392	100.0%	96.4%	92.3%	95.9%	94.9%
HFC	1,295	100.0%	95.8%	93.6%	97.3%	95.5%
Source: FSF	Source: FSFN report 1009 "Source: "Healthcare Service Information for OHC"					

	Health Information in FSFN as of 08/06/23					
Agency	# of Missing Medical Records	# of Medical Appointments Needing Update	# of Dental Appointments Needing Update	# of Immunization Needing Update		
CHS	0	21	18	5		
LSF	0	20	16	14		
OHU	0	14	19	16		
Total	0	55	53	35		
Source: "Healthcare Service Information for OHC - Report 1009"						

Scorecard Measures 9 & 10 - Children Receiving Healthcare Services

SM 9 - Percent of children in out-of-home care who have received medical services in the last 12 months - Target = 95% SM 10 - Percent of children in out-of-home care who have received dental services in the last 7 months - Target = 95%

Scorecard Measure #9 Children Receiving Medical Services Within Last 12 Mths Daily Snapshot as of 08/06/23						
Agency	Agency Appointment within last 12 mths Out-of-home care Services Received					
CHS	CHS 406		95.1% 🖖			
LSF	LSF 456		95.8%			
OHU	OHU 378 392					
HFC Total 1240 1295 95.8%						
Statewide	Statewide 17,467 19,972 87.5%					

Source: FSFN report 1096 – Children in OHC Who Received Medical Services in the Last Twelve Months

Scorecard Measure #10 Children Receiving Dental Services Within Last 7 Mths Daily Snapshot as of 08/06/23						
Agency Appointment within last 7 mths Total Children out-of-home care Services Received						
CHS	257	275	93.4%			
LSF	289	305	94.8%			
OHU	OHU 229 248 92.3%					
HFC Total	HFC Total 775 828 93.60%					
Statewide	e 9,993 13,393 74.61%					

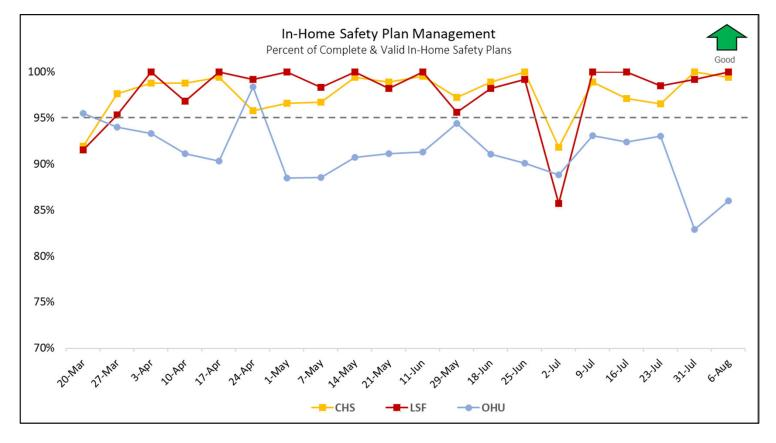
Source: FSFN report 1093 – Children in OHC Who Received Dental Services in the Last Seven Months



In-Home Safety Plan Management

Percent of Completed In-Home Safety Plans under 180 Effective Days – Target: 95.0%

In-Home Safety Plan Management Percent of Completed In-Home Safety Plans under 180 Effective Days as of 08/06/23						
Agency	Agency No -or- Expired Safety Plans Safety Plans Safety Plans Safety Plans Safety Plans Percentage Complete					
CHS	1	162	163	99.4%		
LSF	LSF 0 119 119 100.0%					
OHU	OHU 20 123 143 86.0%					
HFC Total*	21	404	425	95.06%		



Source: FSFN Report 1301 "Case Management Safety Management Listing"

Unified Home Studies – Approval Status

Cases with a Pending or No UHS – 45+ Days Past Due; **Data-as-of:** 08/21/2023

Relative / Non-Relative Unified Home Study Approval Status 45 Days since Case Transfer - Past Due					
Agency	# of UHS Status - Pending Status - No UHS				
CHS	5	2	3		
LSF	3	0	3		
OHU	3	1	2		
Total	11	3	8		

MYFLFAMILIES.COM

Circuit Region

14

3

7

5

18

18

6

13

20

15

17

19

16

Northwest

Northeast

Central

SunCoast

Southeast

Southern

Counties

Walton

Liberty, Wakulla

Washington

Madison, Suwannee, Taylor

Duval, Nassau

St. Johns

Flagler, Putnam, Volusia

Lew, Union Citrus, Hernando, Lake, Marion,

> Sumter Orange, Osceola

Hardee, Highlands, Polk

Seminole

Brevard

DeSoto,

Manatee, Sarasota

Hillsborough

Palm Beach

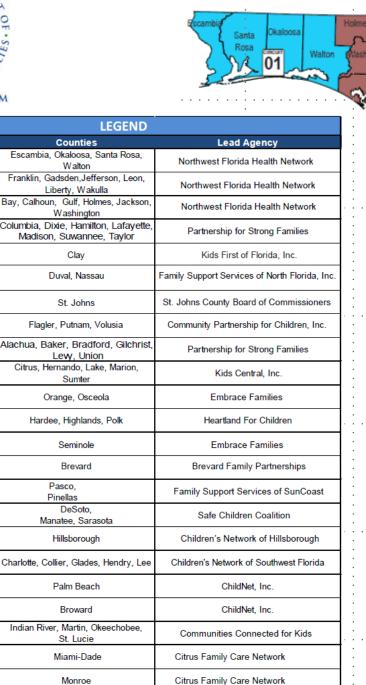
Broward

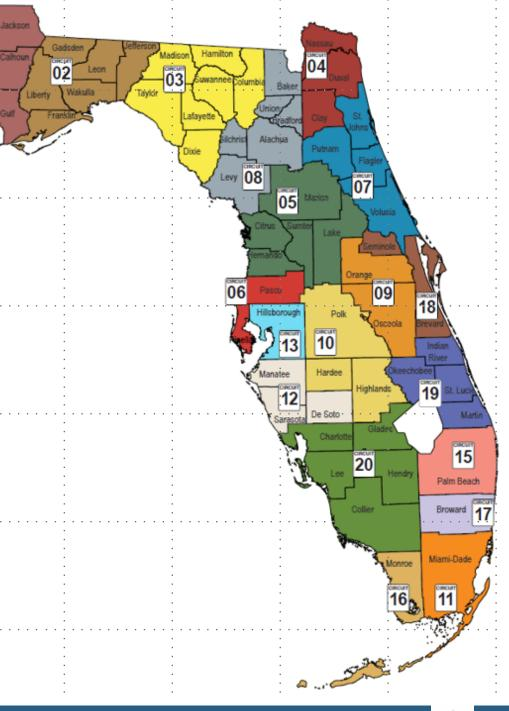
St. Lucie Miami-Dade

Monroe

Pasco,

Community Based Care Lead Agency Map







Resource News Flash | August 2023

AWARENESS FOR AUGUST

- 8/9 Highlands First Day of School
- 8/9 Hardee First Day of School
- 8/11 Polk First Day of School

HEALTH RESOURCES

For more COVID information specific to Florida, go to <u>floridahealthcovid19.gov</u>

Call Center is available 24/7 (866) 779-6121 or email COVID-19@flhealth.gov.

For more vaccine information go to

https://floridahealthcovid19.gov/covid-19vaccines-in-florida/

SAFETY RESOURCES

Internet Safety and Tips

- Information, Advice and Support to Keep Children Safe Online (internetmatters.org)
- NetSmartz Home (missingkids.org)

Safe Sleep

https://www.ounce.org/safe_sleep.html

Swim Safety Tips

- Pool Party Water Safety Tips: https://bit.ly/41UoFcY
- Water Safety Tips: https://www.ounce.org/water_safety.html

Hot Car Safety Tips

 https://www.nhtsa.gov/campaign/heat stroke

COMMUNITY RESOURCES

Lakeland Mom's Back to School Guide

lakelandmom.com/back-to-schoolguide-polk-county/

United Way's 211

Call 211 or visit 211.org
Getting free confidential help for needs
such as food, housing, employment,
utilities, mental health and much more is
just a text, call, or click away.

ECHO Ministries

Help provide tangible needs to children in foster, adoptive, relative and nonrelative care.

To Donate: ECHO Distribution Center every Wednesday from 9AM-12PM at 3625 Century Blvd Unit 1A, Lakeland, FL. https://www.echoministriesflorida.net/

Find Help (Previously Aunt Bertha)

https://www.findhelp.org/ Find local resources for food, health, housing, employment programs & other community resources in seconds.

HOPE FLORIDA A PATHWAY TO PROSPERITY Call 850-300-HOPE

myflfamilies.com/services/hope-florida

Services offered by Hope Navigators:

- Identifying goals and barriers
- Referrals to local, community-based partners
- One-on-one support to develop a plan to achieve economic-self sufficiency

Circuit 10 Children's Mental & Behavioral Health Resources

https://sites.google.com/view/floridac10 mhbhresources/home

On this site you will find:

- o Heartland for Children's Parent Portal
- o MyFloridaMyFamily Community Services
- Florida Mobile Response Team- 24/7 Crisis Assistance
- Florida Statewide Medicaid Managed Care
- Florida Association of Christian Child Caring Agencies
- Florida Network Short-term Residential Programs
- Center for Autism Related Disabilities (CARD)
- National Alliance on Mental Illness
- Post Adoption Support
- Zebra Coalition
- Central FL Behavioral Health Network
- Hope Florida A Pathway to Prosperity

Food Distribution Schedule

Polk, Highlands and Hardee Counties Food Distribution Sites uwcf.org/initiatives/endhunger/schedule/

Healthy Families Florida

Family support and coaching program that helps parents provide the safe and stable environments children need for healthy growth and development. healthyfamiliesfla.org/programs_map.html

Domestic Violence Services

Peace River Center's Domestic Violence Program provides free, confidential services for individuals affected by domestic violence, sexual assault and human trafficking crimes, their family members and friends in Polk, Hardee and Highlands counties. 24-Hour Domestic Violence Crisis Lines Hardee/Highlands 863,386,1167 Polk 863,413,2700

Victim Services Office Line 863.413.2708
Victim Services – Polk County 1860 South
Crystal Lake Drive, Lakeland, FL 33801

Victim Services – Hardee/Highlands Counties

1570 Lakeview Drive, Sebring, FL 33870

FREE Admission to Bok Tower Gardens
https://bit.ly/3pXDTzN

FREE Bowling in Winter Haven
https://www.kidsbowlfree.com/

FREE Citrus Connection Transit for Youth (12-18) from June 6 – Aug 7 ridecitrus.com/about-us/summer-of-safety/

Back to School Bashes in Circuit 10

https://rb.gy/b966x

HFC EVENTS

Foster Care Info Night

Thursday, September 12th at 6:30PM 1239 E Main St. Bartow, FL 33830 (2nd Floor) Register: 863-519-8900 x 289

HFC's "Let's Talk About it" Podcast

where we provide education and resources for family matters in Polk, Highlands and Hardee Counties Apple Podcasts / Anchor / Spotify / YouTube

POLK COUNTY

Lakeland Mom's 20 Place for Swimming Lessons lakelandmom.com/quide/swimming-lessons/

Free Trainings for Parents & Teachers

Early Learning Coalition of Polk County is hosting classes in multiple locations providing tools and resources and food. Space is limited.

Register here: https://bit.ly/3AJqNz3

Peer Recovery Center

Center for Behavioral Health Annex 1501 1st Street South, Winter Haven, FL 33880 Hours: Monday – Friday from 9AM-3PM The center is a place for adults with a mental health diagnosis to receive education, support, resources and socialization.

Contact: (863) 293-1121 x 205789 for more info

Florida Children Museum

400 Bonnet Springs Blvd. Lakeland, FL 33815 Contact: (863) 687-3869 https://explorefcm.org

Carol Jenkin Barnett United Way Resource Center

Offers weekly classes for children from infants through age 5 where parents and children will learn and socialize as they participate in fun, stimulating, developmental activities. These classes are FREE and a great opportunity to meet other moms and caregivers.

- Breast Feeding Support Group
- Autism/ASD Support Group
- Child Development Classes
- Free Tax Prep
- Healthcare Navigator

Location: 400 Bonnet Springs Blvd. Lakeland, FL 33815 https://uwcf.org/resourcecenter/

HIGHLANDS COUNTY

Swimming Lessons at YMCA

http://www.highlandsymca.org/aquatics.htm

Champion for Children

Provides child abuse and neglect prevention programs and early-intervention services to children and families in Highlands County.

Contact for more info about the documentary RESILIENCE: The Biology of Stress and the Science of Hope which talks about the connection between trauma and health.

Office: (863) 382-2905

https://www.championforchildren.org/

Children's Museum of the Highlands

Hands on Learning for Ages 1-12 Cost: \$8/per person (ages 1+) for all day play. 219 N Ridgewood Dr. Sebring, Florida (863) 451-5385 (contact museum for updated hours)

Preservers of Life

Highlands County Community Nursing Organization This organization provides prevention healthcare and helps businesses and individuals integrate holistic health and wellness practices.

Kasey Pacheco, Community Nurse Collaborator Kasey@preserversoflife.com | (863) 420-5255

FREE GED Prep & ESOL Classes

South Florida State College is offering free classes for adults in Highlands and Hardee Counties to improve adult literacy.

Contact: Sari Crews

863-784-7473 | <u>sari.crews@southflorida.edu</u> https://www.southflorida.edu/future-students/generaleducational-development-program-ged

HARDEE COUNTY

Hardee County Swimming Resources

<u>Swim Lessons | Florida Department of Health in</u> <u>Hardee (floridahealth.gov)</u>

Hardee Help Center

A Christ-centered community service organization bringing hope & healing to Hardee County families in difficult seasons of life.

713 E Bay Street Wauchula, FL 33873

Contact: info@hardeehelpcenter.com | 863-773-0034

Visit Hardee

Website for upcoming events, community updates and resources: https://www.visithardee.com/events

FREE GED Prep & ESOL Classes

South Florida State College is offering free classes for adults in Highlands and Hardee Counties to improve adult literacy.

Contact: Sari Crews

863-784-7473 | <u>sari.crews@southflorida.edu</u> https://www.southflorida.edu/future-students/generaleducational-development-program-ged



For additional resources and county events, check out our most recent Parent's Corner Newsletter.